COLUMBUS COUNTY, NORTH CAROLINA FINANCIAL STATEMENTS June 30, 2020

COLUMBUS COUNTY, NORTH CAROLINA FINANCIAL STATEMENTS June 30, 2020

COUNTY MANAGER

Michael Stephens

BOARD OF COUNTY COMMISSIONERS

Edwin Russ- Chairman

Charles McDowell Jerome McMillan

James Prevatte Ricky Bullard

Giles E. Byrd Trent Burroughs

COUNTY OFFICIALS

Bobbie Faircloth Needom Hughes
Finance Officer Tax Administrator

Amanda Prince June B. Hall County Attorney Clerk to Board

	Exhibit	Page
FINANCIAL SECTION		
Independent Auditors' Report		1-3
Management's Discussion and Analysis		4-12
Basic Financial Statements:		
Government-wide Financial Statements: Statement of Net Position	1	13
Statement of Activities	2	14
Fund Financial Statements:		
Balance Sheet – Governmental Funds with reconciliation to the Statement of Net Position	3	15-16
Governmental Funds Statement of Revenues, Expenditures, and Changes in Fund Balances with reconciliation to Statement of Activities	4	17-18
Statement of Revenues, Expenditures, and Changes in Fund Balances – Budget and Actual – General Fund	5	19
Statement of Fund Net Position – Proprietary Funds	6	20
Statement of Revenues, Expenses, and Changes in Fund Net Position – Proprietary Funds	7	21
Statement of Cash Flows – Proprietary Funds	8	22-23
Statement of Fiduciary Net Position - Fiduciary Funds	9	24
Notes to the Financial Statements		25-64
Required Supplemental Financial Data:		
Schedule of County's Proportionate Share of Net Pension Liability		
(LGERS)	A-1	65
Schedule of County Contributions (LGERS)	A-2	66
Schedule of County's Proportionate Share of Net Pension Asset (LGERS)	A-3	67
Schedule of County Contributions (ROD)	A-4	68
Schedule of Changes in Total Pension Liability (LEOSSA)	A-5	69
Schedule of Total Pension Liability as a Percentage of Covered Payroll (LEOSSA)	A-6	70
Schedule of Changes in the Total OPEB Liability and Related Ratios	A-7	71

	Exhibit	Page
Combining and Individual Fund Financial Statements and Schedules:		
General Fund:		
Statement of Revenues, Expenditures and Changes in Fund Balances - Budget and Actual	B-1	72-74
Revaluation Fund:		
Statement of Revenues, Expenditures and Changes in Fund Balances - Budget and Actual	B-1a	75
Other Major Governmental Funds:		
School Construction Fund (WCS) - Capital Projects Fund		
Schedule of Revenues, Expenditures and Changes in Fund balances – Budget and Actual	B-2	76
School Construction Fund (CCS) - Capital Projects Fund		
Schedule of Revenues, Expenditures and Changes in Fund balances – Budget and Actual	B-3	77
Non-Major Governmental Funds:		
Combining Balance Sheet - Non-Major Governmental Funds	C-1	78
Combining Statement of Revenues, Expenditures, and Changes in Fund Balances - Non-Major Governmental Funds	C-2	79
Special Revenue Funds:		
Combining Balance Sheets - Non-Major Special Revenue Funds	C-3	80-82
Combining Statement of Revenues, Expenditures, and Changes in Fund Balances – Non-Major Special Revenue Funds	C-4	83-85
Special Service District Funds		
Statement of Revenues, Expenditures, and Changes in Fund Balances – Budget and Actual	C-5	86
Rescue Tax Fund:		
Statement of Revenues, Expenditures and Changes in Fund Balances - Budget and Actual	C-6	87
Emergency Telephone System:		
Statement of Revenues, Expenditures and Changes in Fund Balances - Budget and Actual	C-7	88
Transportation Fund		
Statement of Revenues, Expenditures and Changes in Fund Balances – Budget and Actual	C-8	89

	<u>Exhibit</u>	Page
Special Revenue Funds (continued):		
Tourism Revolving Loan Fund		
Statement of Revenues, Expenditures and Changes in Fund Balances – Budget and Actual	C-9	90
Walking Trail Equipment Grant Fund		
Statement of Revenues, Expenditures and Changes in Fund Balances – Budget and Actual	C-10	91
Tabor City Incubator Project Fund		
Statement of Revenues, Expenditures and Changes in Fund Balances – Budget and Actual	C-11	92
Hurricane Dorian Fund		
Statement of Revenues, Expenditures and Changes in Fund Balances – Budget and Actual	C-12	93
2016 Single Family Rehab & Disaster Recovery Grant Fund		
Statement of Revenues, Expenditures and Changes in Fund Balances – Budget and Actual	C-13	94
NCHFA 2017 ESFRLP Fund		
Statement of Revenues, Expenditures and Changes in Fund Balances - Budget and Actual	C-14	95
Brownfield Assessment		
Statement of Revenues, Expenditures and Changes in Fund Balances - Budget and Actual	C-15	96
NC Department of Natural and Cultural Resources Grant		
Statement of Revenues, Expenditures and Changes in Fund Balances - Budget and Actual	C-16	97
Storm Debris Removal Fund		
Statement of Revenues, Expenditures and Changes in Fund Balances - Budget and Actual	C-17	98
Hazard Mitigation Fund		
Statement of Revenues, Expenditures and Changes in Fund Balances - Budget and Actual	C-18	99
2017 State Disaster Recovery Fund		
Statement of Revenues, Expenditures and Changes in Fund Balances - Budget and Actual	C-19	100
2018 Urgent Repair Program		
Statement of Revenues, Expenditures and Changes in Fund Balances - Budget and Actual	C-20	101

Special Revenue Funds (continued):	<u>Exhibit</u>	<u>Page</u>
•		
HMGP Florence Statement of Revenues, Expenditures and Changes in Fund Balances - Budget and Actual	C-21	102
COVID 19 Pandemic - Health		
Statement of Revenues, Expenditures and Changes in Fund Balances - Budget and Actual	C-22	103
CARES Act Fund		
Statement of Revenues, Expenditures and Changes in Fund Balances - Budget and Actual	C-23	104
COVID 19 Pandemic		
Statement of Revenues, Expenditures and Changes in Fund Balances - Budget and Actual	C-24	105
NCHFA 2019 Single Family Rehab		
Statement of Revenues, Expenditures and Changes in Fund Balances - Budget and Actual	C-25	106
Debt Service Fund		
Statement of Revenues, Expenditures and Changes in Fund Balances – Budget and Actual	C-26	107
Capital Project Funds:		
Combining Balance Sheets	D-1	108
Combining Statement of Revenues, Expenditures, and Changes in Fund Balances	D-2	109
Airport Development - Capital Projects Fund		
Schedule of Revenues, Expenditures and Changes in Fund Balances - Budget and Actual	D-3	110
Courthouse Construction Project - Capital Projects Fund		
Schedule of Revenues, Expenditures and Changes in Fund Balances - Budget and Actual	D-4	111
Courthouse Renovation Capital Project - Capital Projects Fund		
Schedule of Revenues, Expenditures and Changes in Fund Balances - Budget and Actual	D-5	112
E 911 Project - Radio Communications - Capital Projects Fund		
Schedule of Revenues, Expenditures and Changes in Fund Balances - Budget and Actual	D-6	113
E 911 Project - Aging - Capital Projects Fund		
Schedule of Revenues, Expenditures and Changes in Fund Balances - Budget and Actual	D-7	114

	<u>Exhibit</u>	Page
Capital Project Funds (continued):		
Public School Bonds – Capital Projects Fund		
Schedule of Revenues, Expenditures and Changes in Fund balances – Budget and Actual	D-8	115
VIPER Paging System - Capital Projects Fund		
Schedule of Revenues, Expenditures and Changes in Fund balances – Budget and Actual	D-9	116
Proprietary Funds:		
Combining Statement of Net Position – Enterprise Fund	E-1	117
Combining Statement of Revenues, Expenditures and Changes in Fund Balance – Enterprise Fund	E-2	118
Solid Waste Fund – Enterprise Fund		
Statement of Revenues, Expenditures and Changes in Fund Balance - Budget and Actual (Non GAAP)	E-3	119
Tramsfer Station Project - Capital Project Fund		
Statement of Revenues, Expenditures and Changes in Fund Balance - Budget and Actual (Non GAAP)	E-3a	120
General Water Fund – Enterprise Fund		
Statement of Revenues, Expenditures and Changes in Fund Balance - Budget and Actual (Non GAAP)	E-4	121
Water District I Fund – Enterprise Fund		
Statement of Revenues, Expenditures and Changes in Fund Balance - Budget and Actual (Non GAAP)	E-5	122
Asset Inventory Grant (WD I) - Capital Project Fund		
Statement of Revenues, Expenditures and Changes in Fund Balance - Budget and Actual (Non GAAP)	E-5a	123
Water Line Extension (WD I) - Capital Project Fund		
Statement of Revenues, Expenditures and Changes in Fund Balance - Budget and Actual (Non GAAP)	E-5b	124
Water District II Fund – Enterprise Fund		
Statement of Revenues, Expenditures and Changes in Fund Balance - Budget and Actual (Non GAAP)	E-6	125-126
Water Line Extension (WD II) - Helena Chemical - Capital Project Fund		
Statement of Revenues, Expenditures and Changes in Fund Balance - Budget and Actual (Non GAAP)	E-6a	127
Water Line Extension (WD II) - Capital Project Fund		
Statement of Revenues, Expenditures and Changes in Fund Balance - Budget and Actual (Non GAAP)	E-6b	128

	<u>Exhibit</u>	<u>Page</u>
Proprietary Funds (continued):		
Water District III Fund – Enterprise Fund		
Statement of Revenues, Expenditures and Changes in Fund Balance - Budget and Actual (Non GAAP)	E-7	129-130
Water Line Extension (WD III) - Helena Chemical - Capital Project Fund		
Statement of Revenues, Expenditures and Changes in Fund Balance - Budget and Actual (Non GAAP)	E-7a	131
Water District IV – Enterprise Fund		
Statement of Revenues, Expenditures and Changes in Fund Balance - Budget and Actual (Non GAAP)	E-8	132-133
International Logistics Park Sewer Project (WD IV) - Capital Project Fund		
Statement of Revenues, Expenditures and Changes in Fund Balance - Budget and Actual (Non GAAP)	E-8a	134
Water Line Extension (WD IV) - Capital Project Fund		
Statement of Revenues, Expenditures and Changes in Fund Balance - Budget and Actual (Non GAAP)	E-8b	135
Water District V – Enterprise Fund		
Statement of Revenues, Expenditures and Changes in Fund Balance - Budget and Actual (Non GAAP)	E-9	136-137
Old Dock Water & Sewer Project (WD V) - Capital Project Fund		
Schedule of Revenues, Expenditures and Changes in Fund Balance - Budget and Actual	E-9a	138
Water Line Extension (WD V) - Capital Project Fund		
Statement of Revenues, Expenditures and Changes in Fund Balance - Budget and Actual (Non GAAP)	E-9b	139
Section 8 Housing Assistance Payments Fund – Enterprise Fund		
Statement of Revenues and Expenditures - Budget and Actual (Non GAAP)	E-10	140
Agency Funds:		
Combining Balance Sheet	F-1	141
Combining Statement of Changes in Assets and Liabilities	F-2	142
Other Schedules:		
Schedule of Ad Valorem Taxes Receivable	G-1	143
Analysis of Current Tax Levy	G-2	144

	<u>Exhibit</u>	Page
COMPLIANCE SECTION		
Report On Internal Control Over Financial Reporting And On Compliance And Other Matters Based On An Audit Of Financial Statements Performed In Accordance With <u>Government Auditing Standards</u>		145-146
Report On Compliance With Requirements Applicable to Each Major Federal Program and Internal Control Over Compliance In Accordance With OMB Uniform Guidance and the State Single Audit Implementation Act		147-148
Report On Compliance With Requirements Applicable to Each Major State Program and Internal Control Over Compliance In Accordance With OMB Uniform Guidance and the State Single Audit Implementation Act		149-150
Schedule of Findings and Questioned Costs		151-157
Corrective Action Plan		158-159
Summary Schedule of Prior Year Audit Findings		160
Schedule of Expenditures of Federal and State Awards		161-166



Thompson, Price, Scott, Adams & Co, P.A.



P.O Box 398 1626 S. Madison Street Whiteville, NC 28472 Telephone (910) 642-2109 Fax (910) 642-5958

> Alan W. Thompson, CPA R. Bryon Scott, CPA Gregory S. Adams, CPA

INDEPENDENT AUDITORS' REPORT

To the Board of County Commissioners Columbus County Whiteville, North Carolina

Report on the Financial Statements

We have audited the accompanying financial statements of the governmental activities, the business-type activities, the aggregate discretely presented component units, each major fund, and the aggregate remaining fund information of the Columbus County, North Carolina, as of and for the year ended June 30, 2020, and the related notes to the financial statements which collectively comprise Columbus County basic financial statements as listed in the table of contents.

Management's Responsibility for the Financial Statements

Management is responsible for the preparation and fair presentation of these financial statements in accordance with accounting principles generally accepted in the United States of America; this includes the design, implementation, and maintenance of internal control relevant to the preparation and fair presentation of financial statements that are free from material misstatement, whether due to fraud or error.

Auditors' Responsibility

Our responsibility is to express opinions on these financial statements bases on our audit. We did not audit the financial statements of Columbus Regional Healthcare System, which represents 99.63 percent, 99.48 percent, and 99.85 percent, respectively, of the assets, net position, and revenues of the aggregate discretely presented component units. Those statements were audited by other auditors whose report has been furnished to us, and our opinion, insofar as it relates to the amounts included for the Columbus Regional Healthcare System, is based solely on the report of the other auditors. We conducted our audit in accordance with auditing standards generally accepted in the United States of America and the standards applicable to financial audits contained in *Government Auditing Standards*, issued by the Comptroller General of the United States. Those standards require that we plan and perform the audit to obtain reasonable assurance about whether the financial statements are free from material misstatement. The financial statements of Columbus Regional Healthcare System and Columbus County Tourism Development Authority were not audited in accordance with *Governmental Auditing Standards*.

An audit involves performing procedures to obtain audit evidence about the amounts and disclosures in the financial statements. The procedures selected depend on the auditors' judgment, including the assessment of the risks of material misstatement of the financial statements, whether due to fraud or error. In making those risk assessments, the auditor considers internal control relevant to the entity's preparation and fair presentation of the financial statements in order to design audit procedures that are appropriate in the circumstances, but not for the purpose of expressing an opinion on the effectiveness of the entity's internal control. Accordingly we express no such opinion. An audit also includes evaluating the appropriateness of accounting policies used and the reasonableness of significant accounting estimates made by management, as well as evaluating the overall presentation of the financial statements.

We believe that the audit evidence we have obtained is sufficient and appropriate to provide a basis for our audit opinions.

Opinions

In our opinion, based upon our audit and the report of the other auditors, the financial statements referred to above present fairly, in all material respects, the respective financial position of the governmental activities, business-type activities, the aggregate discretely presents component units, each major fund, and the aggregate remaining fund information Columbus County, North Carolina as of June 30, 2020, and the respective changes in financial position and cash flows, where applicable, thereof and the respective budgetary comparison for the General Fund for the year then ended in accordance with accounting principles generally accepted in the United States of America.

Other Matters

Required Supplementary Information

Accounting principles generally accepted in the United States of America require that the Management's Discussion and Analysis, the Local Government Employees' Retirement Schedules of the County's Proportionate Share of Net Pension Liability and County Contributions, the Register of Deeds' Supplemental Pension Fund Schedule of the County's Proportionate Share of the Net Pension Asset and Schedule of County Contributions, the Law Enforcement Officers' Special Separation Allowance schedules of the Changes in Total Pension Liability and Total Pension Liability as a Percentage of Covered Payroll, and the Other Postemployment Benefits' Schedule of Changes in the Total OPEB Liability and Related Ratios, on pages 4 through 12 and 65 through 71, respectively, be presented to supplement the basic financial statements. Such information, although not a part of the basic financial statements, is required by the Governmental Accounting Standards Board who considers it to be an essential part of financial reporting for placing the basic financial statements in an appropriate operational, economic, or historical context. We and other auditors have applied certain limited procedures to the required supplementary information in accordance with auditing standards generally accepted in the United States of America, which consisted of inquiries of management about the methods of preparing the information and comparing the information for consistency with management's responses to our inquiries, the basic financial statements, and other knowledge we obtained during our audit of the basic financial statements. We do not express an opinion or provide any assurance on the information because the limited procedures do not provide us with sufficient evidence to express an opinion or provide any assurance.

Supplementary and Other Information

Our audit was conducted for the purpose of forming opinions on the financial statements that collectively comprise the basic financial statements of Columbus County, North Carolina. The combining and individual fund statements, budgetary schedules, other schedules as well as the accompanying Schedule of Expenditures of Federal and State Awards, as required by *Title 2 U.S. Code of Federal Regulations (CFR) Part 200*, Uniform Administrative Requirements, Cost Principles, and Audit Requirements for Federal Awards are presented for purpose of additional analysis and are not a required part of the basic financial statements.

The combining and individual fund financial statements, budgetary schedules, other schedules and the Schedule of Expenditures of Federal and State Awards are the responsibility of management and were derived from and related directly to the underlying accounting and other records used to prepare the basic financial statements. Such information has been subjected to the auditing procedures applied in the audit of the basic financial statements and certain additional procedures, including comparing and reconciling such information directly to the underlying accounting and other records used to prepare the basic financial statements or to the basic financial statements themselves, and other additional procedures in accordance with auditing standards generally accepted in the United States of America by us and other auditors. In our opinion, based on our audit, the procedures performed as described above, and the report of the other auditors, the combining and individual fund financial statements, budgetary schedules, other schedules, and the Schedule of Expenditures of Federal and State Awards are fairly stated, in all material respects, in relation to the basic financial statements as a whole.

Other Reporting Required by Government Auditing Standards

In accordance with Government Auditing Standards, we have also issued our report dated February 18, 2021 on our consideration of Columbus County internal control over financial reporting and on our tests of its compliance with certain provisions of laws, regulations, contracts, and grant agreements and other matters. The purpose the report is to describe the scope of our testing of internal control over financial reporting and compliance and the results of that testing, and not to provide an opinion on internal control over financial reporting or on compliance. That report is an integral part of an audit performed in accordance with Government Auditing Standards in considering Columbus County's internal control over financial reporting and compliance.

Thompson, Dice, Scott, adams & Co., P.A.

Thompson, Price, Scott, Adams & Co., P.A. Whiteville, NC February 18, 2021

As management of Columbus County, we offer readers of Columbus County's financial statements this narrative overview and analysis of the financial activities of Columbus County for the fiscal year ended June 30, 2020. We encourage readers to read the information presented here in conjunction with additional information that we have furnished in the County's financial statements, which follow this narrative.

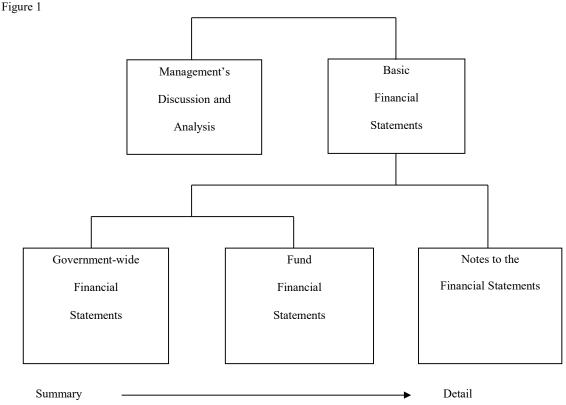
Financial Highlights

- The assets and deferred outflows of resources of Columbus County exceeded its liabilities and deferred inflows of resources at the close of the fiscal year by \$47,105,842 (net position).
- The government's total net position increased by \$3,970,943 primarily due to an increased net position both the Governmental Activities and the Business-Type Activities.
- As of the close of the current fiscal year, Columbus County's governmental funds reported combined ending fund balances of \$51,125,496, an increase of \$12,964,652 in comparison with the prior year. Approximately 33.01 percent of this total amount, or \$16,875,302, is restricted or nonspendable.
- At the end of the current fiscal year, unassigned fund balance for the General Fund was \$13,684,859 or 24.50 percent of total general fund expenditures for the fiscal year.
- Columbus County's total debt increased by \$17,373,863 during the current fiscal year. This increase was primarily due
 to new debt for the Whiteville City Schools project and the VIPER system project.
- Columbus County's latest evaluations resulted in an Aa3 rating from Moody's and A from Standard and Poor's.

Overview of the Financial Statements

This discussion and analysis are intended to serve as an introduction to Columbus County's basic financial statements. The County's basic financial statements consist of three components; 1) government-wide financial statements, 2) fund financial statements, and 3) notes to the financial statements (see Figure 1). The basic financial statements present two different views of the County through the use of government-wide statements and fund financial statements. In addition to the basic financial statements, this report contains other supplemental information that will enhance the reader's understanding of the financial condition of Columbus County.

Required Components of Annual Financial Report



Basic Financial Statements

The first two statements (Exhibits 1 and 2) in the basic financial statements are the **Government-wide Financial Statements**. They provide both short and long-term information about the County's financial status.

The next statements (Exhibits 3 through 9) are **Fund Financial Statements**. These statements focus on the activities of the individual parts of the County's government. These statements provide more detail than the government-wide statements. There are four parts to the Fund Financial Statements: 1) the governmental funds statements; 2) the budgetary comparison statements; 3) the proprietary fund statements; and 4) the fiduciary fund statements.

The next section of the basic financial statements is the **notes**. The notes to the financial statements explain in detail some of the data contained in those statements. After the notes, **supplemental information** is provided to show details about the County's non-major governmental funds and internal service funds, all of which are added together in one column on the basic financial statements. Budgetary information required by the General Statutes also can be found in this part of the statements.

Following the notes is the required supplemental information. This section contains funding information about the County's pension plans.

Government-wide Financial Statements

The government-wide financial statements are designed to provide the reader with a broad overview of the County's finances, similar in format to a financial statement of a private-sector business. The government-wide statements provide short and long-term information about the County's financial status as a whole.

The two government-wide statements report the County's net position and how it has changed. Net position is the difference between the total of the County's assets and deferred outflows of resources and the total liabilities and deferred inflows of resources. Measuring net position is one way to gage the County's financial condition.

The government-wide statements are divided into three categories: 1) governmental activities; 2) business-type activities; and 3) component units. The governmental activities include most of the County's basic services such as public safety, parks and recreation, and general administration. Property taxes and state and federal grant funds finance most of these activities. The business-type activities are those that the County charges customers to provide. These include the water and sewer and landfill services offered by Columbus County. The final category is the component units. Columbus Regional Healthcare System is a public hospital operated by a not-for-profit corporation that has leased the hospital from the County. The County appoints the board of trustees for the Hospital and has issued debt on its behalf. The County also reports the Tourism Development Authority as a component unit.

The government-wide financial statements are on Exhibits 1 and 2 of this report.

Fund Financial Statements

The fund financial statements provide a more detailed look at the County's most significant activities. A fund is a grouping of related accounts that is used to maintain control over resources that have been segregated for specific activities or objectives. Columbus County, like all other governmental entities, uses fund accounting to ensure and reflect compliance (or non-compliance) with finance-related legal requirements, such as the General Statutes or the County's budget ordinance. All of the funds of Columbus County can be divided into three categories: governmental funds, proprietary funds, and fiduciary funds.

Governmental Funds – Governmental funds are used to account for those functions reported as governmental activities in the government-wide financial statements. Most of the County's basic services are accounted for in governmental funds. These funds focus on how assets can readily be converted into cash flow in and out, and what monies are left at year-end that will be available for spending in the next year. Governmental funds are reported using an accounting method called modified accrual accounting. This method also has a current financial resources focus. As a result, the governmental fund financial statements give the reader a detailed short-term view that helps him or her determine if there are more or less financial resources available to finance the County's programs. The relationship between government activities (reported in the Statement of Net Position and the Statement of Activities) and governmental funds is described in a reconciliation that is a part of the fund financial statements.

Columbus County adopts an annual budget for its General Fund, as required by the General Statutes. The budget is a legally adopted document that incorporates input from the citizens of the County, the management of the County, and the decisions of the Board about which services to provide and how to pay for them. It also authorizes the County to obtain funds from identified sources to finance these current period activities. The budgetary statement provided for the General Fund demonstrates how well the County complied with the budget ordinance and whether or not the County succeeded in providing the services as planned when the budget was adopted. The budgetary comparison statement uses the budgetary basis of accounting and is presented using the same format, language, and classifications as the legal budget document. The statement shows four columns: 1) the original budget as adopted by the board; 2) the final budget as amended by the board; 3) the actual resources, charges to appropriations, and ending balances in the General Fund; and 4) the difference or variance between the final budget and the actual resources and charges.

Proprietary Funds – Columbus County has one kind of proprietary funds. Enterprise Funds are used to report the same functions presented as business-type activities in the government-wide financial statements. Columbus County uses enterprise funds to account for its water and sewer activity and for its landfill operations. These funds are the same as those separate activities shown in the business-type activities in the Statement of Net Position and the Statement of Activities.

Fiduciary Funds – Fiduciary funds are used to account for resources held for the benefit of parties outside the government. Columbus County has seven fiduciary funds.

Notes to the Financial Statements – The notes provide additional information that is essential to a full understanding of the data provided in the government-wide and fund financial statements. The notes to the financial statements start after Exhibit 9

Other Information – In addition to the basic financial statements and accompanying notes, this report includes certain required supplementary information concerning Columbus County's progress in funding its obligation to provide pension benefits to its employees. Required supplementary information can be found beginning at Exhibit A-1, directly after the notes.

Government-Wide Financial Analysis

COLUMBUS COUNTY'S NET POSITION Figure 2

	Govern	mental					
	Activ	vities	Activities	Total			
	2020	2019	2020 2019	2020 2019			
Current and other assets	\$ 56,100,037	\$ 41,770,830	\$ 16,086,843 \$ 14,387,557	\$ 72,186,880 \$ 56,158,387			
Capital assets	45,272,359	36,756,242	33,799,093 33,323,052	79,071,452 70,079,294			
Total assets	101,372,396	78,527,072	49,885,936 47,710,609	151,258,332 126,237,681			
Total deferred outflows of resources	5,808,450	5,914,725	322,186 369,036	6,130,636 6,283,761			
Long-term liabilities outstanding	69,427,410	53,626,515	19,996,997 20,593,688	89,424,407 74,220,203			
Other liabilities	10,953,644	9,078,045	1,441,518 1,041,975	12,395,162 10,120,020			
Total liabilities	80,381,054	62,704,560	21,438,515 21,635,663	101,819,569 84,340,223			
Total deferred inflows of resources	8,152,495	5,596,614	311,062 208,652	8,463,557 5,805,266			
Net position:							
Net investment in capital assets	19,639,499	28,997,989	15,439,141 14,462,355	35,078,640 43,460,344			
Restricted	16,799,547	9,840,322		16,799,547 9,840,322			
Unrestricted	(17,791,749)	(22,697,688)	13,019,404 11,772,975	(4,772,345) (10,924,713)			
Total net position	\$ 18,647,297	\$ 16,140,623	\$ 28,458,545 \$ 26,235,330	\$ 47,105,842 \$ 42,375,953			

As noted earlier, net position may serve over time as one useful indicator of a government's financial condition. The County's assets and deferred outflows of resources exceeded its liabilities and deferred inflows of resources by \$47,105,842 as of June 30, 2020. The County's net position increased by \$3,970,943 for the fiscal year ended June 30, 2020. There was also a prior period adjustment recorded that reflected an increase in net position of \$758,946. One of the largest portions, \$35,078,640 (74.47%) reflects the County's net investment in capital assets. Columbus County uses these capital assets to provide services to citizens; consequently, these assets are not available for future spending. Although Columbus County's investment in its capital assets is reported net of the outstanding related debt, the resources needed to repay that debt must be provided by other sources, since the capital assets cannot be used to liquidate these liabilities. An additional portion of Columbus County's net position \$16,799,547 (35.66%) represents resources that are subject to external restrictions on how they may be used. The remaining deficit balance of \$4,772,345 (-10.13%) is unrestricted.

Several particular aspects of the County's financial operations contributed to the inccrease in the total unrestricted governmental net position:

- Increases in overall expenditures and overall revenue in the Governmental Activities
- Various projects that are under construction that are financed with loans or grant proceeds.

COLUMBUS COUNTY'S CHANGES IN NET POSITION Figure 3

	Governmental				Busine	pe						
		Acti	vities	3	Activities				Total			
		2020		2019	2020		2019		2020		2019	
Revenues:												
Program revenues:												
Charges for services Operating grants and	\$	4,330,066	\$	4,113,007	\$ 9,291,085	\$	9,325,354	\$	13,621,151	\$	13,438,361	
contributions		14,860,355		11,834,839	2,013,622		1,955,229		16,873,977		13,790,068	
Capital grants and contributions		-		2,025,170	1,068,460		20,000		1,068,460		2,045,170	
General revenues:									-			
Property taxes		33,022,365		33,275,452	-		-		33,022,365		33,275,452	
Other taxes		11,116,159		10,426,031	-		-		11,116,159		10,426,031	
Grants and contributions not												
restricted to specific programs		145,393		130,918	-		-		145,393		130,918	
Other		1,023,979		997,509	10,144		2,963		1,034,123		1,000,472	
Total revenues		64,498,317		62,802,926	12,383,311		11,303,546		76,881,628		74,106,472	
Expenses:												
General government		8,761,959		8,251,122	-		-		8,761,959		8,251,122	
Public safety		18,084,367		16,852,987	-		-		18,084,367		16,852,987	
Transportation		525,142		548,331	-		-		525,142		548,331	
Economic and physical development		2,734,272		3,102,073	-		-		2,734,272		3,102,073	
Human services		17,798,019		16,607,229	-		-		17,798,019		16,607,229	
Cultural and recreation		2,095,480		2,182,793	-		-		2,095,480		2,182,793	
Education		12,490,631		12,332,402	-		-		12,490,631		12,332,402	
Interest on long-term debt		260,719		238,279	-		-		260,719		238,279	
Landfill		-		-	4,695,531		4,211,457		4,695,531		4,211,457	
Water and sewer		-		-	3,686,298		3,572,500		3,686,298		3,572,500	
Section 8 Housing		-		-	1,778,267		1,740,637		1,778,267		1,740,637	
Total expenses		62,750,589		60,115,216	10,160,096		9,524,594		72,910,685		69,639,810	
Increase in net position before transfers												
and special items		1,747,728		2,687,710	2,223,215		1,778,952		3,970,943		4,466,662	
Transfers and special items		-		(1,366,653)	-		1,366,653		-			
Increase in net position after transfers				4.004.05-			2445.60-		2 050 0 :-			
and special items		1,747,728		1,321,057	2,223,215		3,145,605		3,970,943		4,466,662	
Net position, beginning		16,140,623		14,819,566	26,235,330		23,089,725		42,375,953		37,909,291	
Net position, beginning, restated		16,899,569		14,819,566	26,235,330		23,089,725		43,134,899		37,909,291	
Net position, ending	\$	18,647,297	\$	16,140,623	\$ 28,458,545	\$	26,235,330	\$	47,105,842	\$	42,375,953	

Governmental activities. Governmental activities increased the County's net position by \$1,747,728 thereby accounting for 44.01% of the total increase in the net position of Columbus County. Key elements of this increase are as follows:

- Increase in operating grant revenues
- Several ongoing projects including school construction that are capitalized

Business-type activities. Business-type activities increased Columbus County's net position by \$2,223,215, accounting for 55.99% of the total increase in the government's net position. Key elements of this increase are as follows:

- Collected revenues in excess of expenditures
- Increase in revenue exceeded increase in expenditures.

Financial Analysis of the County's Funds

As noted earlier, Columbus County uses fund accounting to ensure and demonstrate compliance with finance-related legal requirements.

Governmental Funds. The focus of Columbus County's governmental funds is to provide information on near-term inflows, outflows, and balances of usable resources. Such information is useful in assessing Columbus County's financing requirements. Specifically, fund balance available for appropriation can be a useful measure of a government's net resources available for spending at the end of the fiscal year.

The general fund is the chief operating fund of Columbus County. At the end of the current fiscal year, Columbus County's fund balance available in the General Fund was \$29,178,916, while total fund balance reached \$43,112,938. The County currently has an available fund balance of 52.23 percent of total General Fund expenditures, while total fund balance represents 77.17 percent of that same amount.

At June 30, 2020, the governmental funds of Columbus County reported a combined fund balance of \$51,125,496, a 34.66% percent increase from the previous year. The primary reason for this increase was the receipt of funding for the school construction projects.

General Fund Budgetary Highlights: During the fiscal year, the County revised the budget on several occasions. Generally, budget amendments fall into one of three categories: 1) amendments made to adjust the estimates that are used to prepare the original budget ordinance once exact information is available; 2) amendments made to recognize new funding amounts from external sources, such as Federal and State grants; and 3) increases in appropriations that become necessary to maintain services. Total amendments to the General Fund increased revenues by \$2,201,783.

Proprietary Funds. Columbus County's proprietary funds provide the same type of information found in the government-wide statements but in more detail. Net position of the Solid Waste Fund at the end of the fiscal year amounted to \$8,583,361, and those for the Water Funds equaled \$19,088,513. The County also reports a fund balance of \$786,671 in the Section 8 Housing fund. The total change in net position for these funds was \$735,780, \$1,353,243, and \$134,192, respectively. Other factors concerning the finances of these funds have already been addressed in the discussion of Columbus County's business-type activities.

Capital Asset and Debt Administration

Capital Assets. Columbus County's capital assets for its governmental and business – type activities as of June 30, 2020, totals \$79,071,452 (net of accumulated depreciation). These assets include buildings, roads and bridges, land, machinery and equipment, park facilities, and vehicles.

COLUMBUS COUNTY'S CAPITAL ASSETS

(net of depreciation) Figure 4

	Govern	mental	Busine	ess-type				
	Activ	vities	Acti	vities	Total			
	2020	2019	2020	2019	2020	2019		
Land	\$ 1,261,321	\$ 1,261,321	\$ 613,439	\$ 613,439	\$ 1,874,760	\$ 1,874,760		
Construction in Progress	13,924,743	8,588,539	3,559,561	1,681,850	17,484,304	10,270,389		
Buildings and improvements	27,051,196	24,538,933	76,965	82,115	27,128,161	24,621,048		
Vehicles	1,999,322	1,477,282	351,001	362,769	2,350,323	1,840,051		
Furniture, fixtures and equipment	1,035,777	890,167	128,587	127,527	1,164,364	1,017,694		
Distributions systems	-	-	29,061,817	30,455,352	29,061,817	30,455,352		
Other			7,723		7,723			
Total	\$45,272,359	\$36,756,242	\$33,799,093	\$33,323,052	\$ 79,071,452	\$ 70,079,294		

Major capital asset transactions during the year include:

- Purchased new vehicles for Sheriff's Department, Transportation, DSS
- Various equipment for the health department and EMS
- Various airport projects, courthouse renovation, and school capital projects

Additional information on the County's capital assets can be found in notes to the Financial Statements.

Long-term Debt. As of June 30, 2020, Columbus County had total bonded debt outstanding of \$17,658,500, all but \$1,876,500 (Revenue Bonds) of which is debt backed by the full faith and credit of the County. The County also has installment obligations of \$25,632,860, limited obligation bonds of \$12,135,000, and revolving loan fund obligations of \$214,415.

COLUMBUS COUNTY'S OUTSTANDING DEBT General Obligation and Installment Debt

Figure 5

		nmental		ess-type	T	. 1
	2020	vities 2019	2020	vities 2019	2020	2019
	2020	2019	2020	2019	2020	2019
General Obligation Bonds	\$ -	\$ -	\$15,782,000	\$16,193,000	\$15,782,000	\$16,193,000
Unamortized Bond Premium	-	-	487,036	509,478	487,036	509,478
Limited Obligation Bonds	-	-	12,135,000	12,480,000	12,135,000	12,480,000
Revenue Bonds	-	-	1,876,500	1,917,000	1,876,500	1,917,000
Revolving Loan Funds	-	-	214,415	241,217	214,415	241,217
Installment Purchases	25,632,860	7,758,253	-	-	25,632,860	7,758,253
Total	\$25,632,860	\$ 7,758,253	\$30,494,951	\$31,340,695	\$ 56,127,811	\$ 39,098,948

Columbus County's total debt increased by \$17,028,863 (43.5 percent) during the past fiscal year, primarily due to new debt received for the VIPER project and school construction.

As mentioned in the financial highlights section of this document, Columbus County received an Aa3 bond rating from Moody's Investor Service and A rating from Standard and Poor's Corporation. This bond rating is a clear indication of the sound financial condition of Columbus County. This achievement is a primary factor in keeping interest costs low on the County's outstanding debt.

The State of North Carolina limits the amount of general obligation debt that a unit of government can issue to 8 percent of the total assessed value of taxable property located within that government's boundaries. The legal debt margin for Columbus County is \$278,874,300.

Additional information regarding Columbus County's long-term debt can be found in the notes to the financial statements under Section B.

Economic Factors and Next Year's Budgets and Rates

Columbus County continues to be involved in multiple sectors that work together to form a stable economic base. The county continues to play a strong role in the textile sector with facilities such as National Spinning, Whiteville Fabrics, and Brower Brothers employing over 300 citizens in the Whiteville area. Filtee Precise has experienced a slight downturn in orders in the last year and have found it necessary to release all temporary and part-time employees at their plant in the Tabor City area. The sale of the former Tortimex Building to Whiteville Fabrics last year as well as the closure of the former PlyGem (Cornerstone Building Products) plant in Fair Bluff still leaves the county with only two vacant industrial buildings with desirable ceiling heights and square footage -- throughout the entire county. With the PlyGem building under a long-term lease agreement through 2024, it leaves the county with only one industrial building that may be easily marketed - the former Nadico Building in the Southeast Regional Park. Our lack of viable industrial buildings to show is limiting job growth and is a topic of discussion with County Leadership as we move forward. The Timber Industry continues to be a major employer as well. International Paper continues to employ over 750, while the West Fraser Sawmill continues to employ nearly 200. Employment in the logging and trucking sectors to supply both mills is significant as well. The year has been a tough year on the economic development recruiting front, especially with the impact of the COVID-19 pandemic, but project activity has picked up in recent months leaving us with high expectations for a turnaround in 2021. Workforce development continues to be a major focus of both the Workforce Development Board for the Cape Fear COG and of our local community college (Southeastern Community College). While we have seen overall growth in employment opportunities decline during the year, there continues to be a need for more and better quality jobs throughout the County. With over 600 high school graduates each year, and with only one third of that number choosing to continue their education following graduation, there will always be a need for new jobs in Columbus County, even with the annual retirements that take place among our local industries. We continue to focus on job creation through recruiting, supporting existing industry, and by getting the needed infrastructure in place at potential industrial sites and existing industrial parks.

Budget Highlights for Fiscal Year Ending June 30, 2021

Government Activities:

The property tax rate remained steady at .805. Revenues from permits and fees are expected to be the same as the current year.

Budget expenditures in the General Fund have decreased from the prior year final amounts.

Business Type Activities:

Rates for landfill user services will remain the same as the fiscal year ended June 30, 2020. Water rates will increase based on consumption.

Requests for Information

This report is designed to provide an overview of the County's finances for those with an interest in this area. Questions concerning any of the information found in this report or requests for additional information should be directed to the Director of Finance, Columbus County, 111 Washington Street, Whiteville, NC 28472. You can also call (910)-642-6825, visit our website www.columbusco.org or send an email to bfaircloth@columbusco.org for more information.

BASIC FINANCIAL STATEMENTS

Columbus County, North Carolina Statement of Net Position June 30, 2020

		Primary Government						Component Unit				
		Governmental Activities		Business-type Activities		Total		Columbus Tourism Authority		Columbus Regional Healthcare System	-	Total Reporting Unit
ASSETS			_				_		-			
Cash and cash investments	\$	33,440,770	\$	13,847,133	\$	47,287,903	\$	412,401	\$	4,659,406	\$	52,359,710
Taxes receivable (net)		1,012,608		811,880		1,824,488		-		-		1,824,488
Accounts receivables (net)		462,753		1,044,596		1,507,349		30,625		12,224,590		13,762,564
Due from other governments		5,118,026		22,115		5,140,141		-		-		5,140,141
Due from other funds		-		-		-		-		-		-
Net pension asset		77,562		-		77,562		-		5,278,768		5,356,330
Other assets		-		-		-		-		1,100,453		1,100,453
Inventories		75,755		-		75,755		-		2,043,338		2,119,093
Prepaid items		-		-		-		-		1,411,162		1,411,162
Restricted cash and cash equivalents		15,912,563		361,119		16,273,682		-		-		16,273,682
Assets limited as to use		-		-		-		-		40,314,175		40,314,175
Capital assets:												
Land, improvements, and construction in												
progress		15,186,064		4,173,000		19,359,064		-		1,590,532		20,949,596
Other capital assets, net of depreciation		30,086,295		29,626,093		59,712,388	_	-	_	49,760,575		109,472,963
Total capital assets		45,272,359	_	33,799,093		79,071,452		-	_	51,351,107		130,422,559
Total assets	\$	101,372,396	\$_	49,885,936	\$_	151,258,332	\$	443,026	\$	118,382,999	\$	270,084,357
DEFERRED OUTFLOWS OF RESOURCES	\$ \$	5,808,450	\$_	322,186	\$_	6,130,636	\$_	-	- \$	2,347,691	- \$ _	8,478,327
LIABILITIES												
Accounts payable and accrued expenses	\$	3,108,241	\$	857,982	\$	3,966,223	\$	1,000	\$	10,506,724	\$	14,473,947
Accrued interest payable	•	112,058		57,978		170.036	•	-		-	•	170,036
Unspent CARES Act funding		765,877		-		765,877		_		_		765,877
Customer deposits		-		299,777		299,777		_		_		299,777
Estimated third party payer settlements		_		· -		, -		-		3,018,491		3,018,491
Long-term liabilities:										-,, -		-,, -
Due within one year		1,788,244		500,744		2,288,988		_		550,000		2,838,988
Net pension liability		6,967,468		225,781		7,193,249		_		-		7,193,249
Due in more than one year		67,639,166		19,496,253		87,135,419		_		20,941,125		108,076,544
Total long-term liabilities		76,394,878	-	20,222,778		96,617,656	_	-	-	21,491,125		118,108,781
Total liabilities	\$	80,381,054	\$_	21,438,515	\$ <u></u>	101,819,569	\$	1,000	\$	35,016,340	\$	136,836,909
DEFERRED INFLOWS OF RESOURCES	\$	8,152,495	\$_	311,062	\$_	8,463,557	\$_	-	\$	1,028,296	_ \$ _	9,491,853
NET POSITION												
Net investment in capital assets	\$	19,639,499	\$	15,439,141	\$	35,078,640	S	_	\$	29,859,982	\$	64,938,622
Restricted for:	Ψ	17,037,177	Ψ	15,157,111	Ψ	33,070,010	Ψ		Ψ	27,037,702	Ψ	01,750,022
State Statute		13,858,267		_		13,858,267		30,625		_		13,888,892
Public Safety		2,125,789		_		2,125,789		50,025		_		2,125,789
Transportation		150,897		_		150,897				_		150,897
Cultural & Recreational		138,054		-		138,054		_		-		138,054
Economic & Physical Development		342,346		-		342,346		411,401		-		753,747
Airport Improvements		184,194		-		184,194		711,701		-		184,194
Specific Activities and Capital		104,194		-		104,194		-		2,481,824		2,481,824
Net Pension		-		-		-		-		5,278,768		5,278,768
Unrestricted (deficit)		(17,791,749)		13,019,404		(4 772 245)		-		47,065,480		50,191,781
Total net position	\$	-	\$ -	28,458,545	_	(4,772,345) 47,105,842	· s –	442,026	- e	84,686,054	- _e -	132,233,922
Total lict position	Φ	10,047,477	Φ=	40,730,343	–	77,103,042	Ψ=	742,020	= ^Ф	07,000,034	= ° =	134,433,744

Columbus County, North Carolina Statement of Activities For the Year Ended June 30, 2020

			Program Revenue	s	Revenue and Chang	es in Net Position				
			g	~	P	rimary Governme			nent Unit	
Functions/Programs	Expenses	Charges for Services	Operating Grants and Contributions	Capital Grants and Contributions	Governmental Activities	Business-type Activities	Total	Columbus Tourism Authority	Columbus Regional Healthcare System	Total Reporting Unit
Primary government:										
Governmental Activities:	e 0.7(1.050	e 1.050.624	6	e.	e (7.711.225)	6	e (7.711.225)	e.	s -	e (7.711.225)
General government	\$ 8,761,959	\$ 1,050,624	\$ -	\$ -	\$ (7,711,335)	\$ -	\$ (7,711,335)	\$ -	5 -	\$ (7,711,335)
Public safety	18,084,367 525,142	2,240,513 39,338	3,154,229 451,073	-	(12,689,625) (34,731)	-	(12,689,625)	-	-	(12,689,625)
Transportation				-		-	(34,731)	-	-	(34,731)
Economic and physical development	2,734,272	460,756	884,221	-	(1,389,295)	-	(1,389,295)	-	-	(1,389,295)
Human services	17,798,019	462,625	10,159,598	-	(7,175,796)	-	(7,175,796)	-	-	(7,175,796)
Cultural and recreation	2,095,480	76,210	211,234	-	(1,808,036)	-	(1,808,036)	-	-	(1,808,036)
Education	12,490,631	-	-	-	(12,490,631)	-	(12,490,631)	-	-	(12,490,631)
Interest on long-term debt	260,719	- 1220.066	- 14000 255		(260,719)		(260,719)			(260,719)
Total governmental activities	62,750,589	4,330,066	14,860,355		(43,560,168)		(43,560,168)			(43,560,168)
Business-type activities:										
Solid Waste	4,695,531	5,319,846	103,296	-	-	727,611	727,611	-	-	727,611
Water District I	547,329	611,657	-	69,148	-	133,476	133,476	-	-	133,476
Water District II	1,123,299	1,004,654	-	-	-	(118,645)	(118,645)	-	-	(118,645)
Water District III	582,577	645,196	-	-	-	62,619	62,619	-	-	62,619
Water District IV	887,700	767,369	-	999,312	-	878,981	878,981	-	-	878,981
Water District V	545,393	942,205	-	_	-	396,812	396,812	-	-	396,812
Section 8 Housing	1,778,267	158	1,910,326	_	-	132,217	132,217	-	-	132,217
Total business-type activities	10,160,096	9,291,085	2,013,622	1,068,460		2,213,071	2,213,071			2,213,071
Total primary government	72,910,685	13,621,151	16,873,977	1,068,460	(43,560,168)	2,213,071	(41,347,097)			(41,347,097)
Component Units:										
Columbus Tourism Authority	102,965	-	-	-	-	-	-	(102,965)	-	(102,965)
Columbus Regional Healthcare System	95,815,555	89,143,389	151,895	_	-	-	-	-	(6,520,271)	(6,520,271)
Total component units	\$ 95,918,520	\$ 89,143,389	\$ 151,895	\$ -				(102,965)	(6,520,271)	(6,623,236)
	General revenues: Taxes:									
		es, levied for genera	al purpose		33,022,365	-	33,022,365	-	-	33,022,365
	Local option				10,856,301	-	10,856,301	-	-	10,856,301
	Other taxes	and licenses			259,858	-	259,858	140,781	-	400,639
		tergovernmental			145,393	-	145,393	-	-	145,393
		nings, unrestricted			699,316	366	699,682	-	1,705,017	2,404,699
	Miscellaneous,	unrestricted			324,663	9,778	334,441	-	49,301	383,742
	Transfers									
		neral revenues, speci	al items, and transfe	ers	45,307,896	10,144	45,318,040	140,781	1,754,318	47,213,139
		n net position			1,747,728	2,223,215	3,970,943	37,816	(4,765,953)	(757,194)
	Net position-begin				16,140,623	26,235,330	42,375,953	404,210	89,452,007	132,232,170
	Prior Period Adjus				758,946	-	758,946	-	-	758,946
	Net position-begin	ning, restated			16,899,569	26,235,330	43,134,899	404,210	89,452,007	132,991,116
	Net position-endir	ıg			\$ 18,647,297	\$ 28,458,545	\$ 47,105,842	\$ 442,026	\$ 84,686,054	\$ 132,233,922

Columbus County, North Carolina Balance Sheet Governmental Funds June 30, 2020

							N	lon-Major		
		Maj	or Go	vernmental Fu	ınds		Gover	rnmental Funds		
		-	Sc	hool Capital	Sch	nool Capital		Other		Total
			P	roject Fund	Pr	oject Fund	Go	overnmental	Go	vernmental
		General		(WCS)		(CCS)		Funds		Funds
ASSETS										
Cash and cash equivalents	\$	30,591,574	\$	-	\$	-	\$	2,849,196	\$	33,440,770
Cash and cash equivalents-Restricted		550,801		13,765,431		-		1,596,331		15,912,563
Receivables, net		610,449		-		-		306,771		917,220
Other Receivables		262,815		-		-		199,938		462,753
Due from other governments		4,320,026		629		-		797,371		5,118,026
Due from other funds		9,275,426		-		-		-		9,275,426
Inventories		75,755		-		-		-		75,755
Prepaid Expenses	_	45.606.046	_	12.766.060	_	-			_	
Total assets	<u>_</u>	45,686,846		13,766,060	\$		\$	5,749,607	<u></u>	65,202,513
LIABILITIES AND FUND BALANCES Liabilities:										
Endomities.										
Accounts payable and accrued liabilities	\$	1,953,206	\$	574,435	\$	6,526	\$	574,074	\$	3,108,241
Unspent CARES Act funding		-		-		-		765,877		765,877
Due to other funds		-		4,960,405		1,938,075		2,376,946		9,275,426
Total liabilities	\$	1,953,206	\$	5,534,840	\$	1,944,601	\$	3,716,897	\$	13,149,544
DEFERRED INFLOWS OF RESOURCE										
Prepaid Taxes	\$	10,253	\$	-	\$	-	\$	-	\$	10,253
Taxes Receivable		610,449				-		306,771		917,220
Total deferred inflows of resources	_\$_	620,702	\$		\$	-	\$	306,771	_\$_	927,473
From 4 holomore										
Fund balances: Nonspendable:										
Inventories	\$	75 755					\$		\$	75,755
Restricted:	Ф	75,755		-		-	Ф	-	Ф	13,133
State statue		13,858,267								13,858,267
Public Safety		13,636,207		-		-		2,125,789		2,125,789
Transportation		-		-		-		150,897		150,897
Cultural and recreational		-		-		-		138,054		138,054
Economic & Physical Development		_		_		_		342,346		342,346
Airport Improvements		_		_				184,194		184,194
School capital projects		_		8,231,220		_		104,174		8,231,220
Committed:				0,231,220						0,231,220
Tax Revaluation		34,037		_		_		_		34,037
Reserve No Till Drill		25,845		_		_		_		25,845
ROD Automation enhancement		147,129		_		_		_		147,129
Health department		59,803		_		_		_		59,803
Home Health		150,947		_		_				150,947
Fall soccer league		1,002		_		_		_		1,002
Various		1,408,848		_		_		_		1,408,848
School capital projects		12,000,000		-		-		_		12,000,000
Assigned:		,,								,,
Designated for subsequent										
year's expenditures		1,666,446		_		-		_		1,666,446
Unassigned:		13,684,859		-		(1,944,601)		(1,215,341)		10,524,917
Total fund balances	\$	43,112,938	\$	8,231,220	\$	(1,944,601)	\$	1,725,939	\$	51,125,496
Total liabilities, deferred inflows of										
resources, and fund balances	\$	45,686,846	\$	13,766,060	\$	-	\$	5,749,607	\$	65,202,513

Columbus County, North Carolina Balance Sheet Governmental Funds June 30, 2020

Amounts reported for governmental activities in the statement of net position (Exhibit 1) are different because:

Total Fund Balance - Governmental Funds	\$ 51,125,496
Capital assets used in governmental activities are not financial resources and therefore are not reported in the funds.	45,272,359
Other long-term assets are not available to pay for current-period expenditures and therefore are unavailable in the funds.	95,388
Net Pension Asset	77,562
Deferred outflows of resources: Contributions to pension plans in the current fiscal year are deferred outflows of resources on the Statement of Net Position LGERS ROD	1,710,791 3,819
Pension related deferrals LGERS ROD LEOSSA	2,718,285 8,569 131,488
OPEB related deferrals	74,359
Benefit payments and pension administration costs for LEOSSA are deferred outflows of resources on the Statement of Net Position	30,509
Benefit payments for the OPEB plan paid subsequent to the measurement date	1,130,630
Liabilities for deferred inflows of resources reported in the fund statements but not the government-wide.	917,220
Pension Related Deferrals	
LGERS	(39,424)
ROD	(5,453)
LEOSSA	(168,244)
OPEB related deferrals	(7,929,121)
Liabilities that, because they are not due and payable in the current period, do not require current resources to pay and are therefore not reported in the fund statements:	
Bonds, leases, and installment financing	(25,632,860)
Compensated absences	(1,833,843)
Net OPEB Liability	(40,395,857)
Net Pension Liability	(6,967,468)
Total Pension Liability	(1,564,850)
Accrued interest payable	 (112,058)
Net position of governmental activities	\$ 18,647,297

Columbus County, North Carolina Statement of Revenues, Expenditures, and Changes in Fund Balance Governmental Funds For the Year Ended June 30, 2020

	I			ajor Governme Funds	nta	ıl	(Non-Major Governmental Funds		
		General Fund		School Capital Project Fund (WCS)		School Capital Project Fund (CCS)		Other Governmental Funds	Total Governmental Funds	
REVENUES	\$	20 427 241	o.		\$	_	ø	2.526.400 €	22.072.740	
Ad valorem taxes Other taxes and licenses	Þ	30,437,341 10,764,646	Э	-	Э	-	Э	2,536,408 \$ 351,513	32,973,749 11,116,159	
Unrestricted intergovernmental		145,393		_		_		331,313	145,393	
Restricted intergovernmental		11,585,428		_		_		3,274,928	14,860,356	
Permits and fees		1,606,885		_		_		-	1,606,885	
Sales and services		2,679,881		-		-		39,338	2,719,219	
Investment earnings		631,394		46,445		-		933	678,772	
Miscellaneous		283,449		-		-	_	45,177	328,626	
Total revenues	\$	58,134,417	\$	46,445	\$	-	\$	6,248,297 \$	64,429,159	
EXPENDITURES										
Current:										
General government	\$	7,822,812	\$	-	\$	-	\$	- \$	7,822,812	
Public safety		11,917,440		-		-		7,816,692	19,734,132	
Transportation		-		-		-		520,015	520,015	
Economic and physical development		1,593,249		-		-		801,375	2,394,624	
Human services		17,183,355		-		=		- (1.012	17,183,355	
Cultural and recreational		1,929,336		- 		254.661		61,912	1,991,248	
Education Special Appropriations		12,490,631 894,843		5,568,059		254,661		-	18,313,351 894,843	
Capital project		094,043		-		-		290,127	290,127	
Debt service:								270,127	270,127	
Principal		693,878		-		_		893,688	1,587,566	
Interest and other charges		22,153		-		-		172,454	194,607	
Total expenditures		54,547,697		5,568,059	- '	254,661	-	10,556,263	70,926,680	
Excess (deficiency) of revenues over					-		-			
expenditures	\$	3,586,720	\$	(5,521,614)	\$	(254,661)	\$_	(4,307,966) \$	(6,497,521)	
OTHER FINANCING SOURCES (USES)										
Transfers in	\$	28,149		-	\$	-	\$	1,288,664 \$	1,316,813	
Transfers (out)		(1,316,813)		-		-		-	(1,316,813)	
Installment purchase proceeds		333,483		14,609,000		-		4,519,690	19,462,173	
Total other financing sources and uses	\$	(955,181)	- \$.	14,609,000	_\$	-	\$_	5,808,354 \$	19,462,173	
Net change in fund balance	\$	2,631,539	\$	9,087,386	\$	(254,661)	\$	1,500,388 \$	12,964,652	
Fund balances-beginning		39,722,453		(856,166)	<u>.</u> .	(1,689,940)	-	225,551	37,401,898	
Prior Period Adjustment		758,946		-		-		<u> </u>	758,946	
Fund balances-ending	\$	43,112,938	\$	8,231,220	\$	(1,944,601)	\$_	1,725,939 \$	51,125,496	

Columbus County, North Carolina Statement of Revenues, Expenditures, and Changes in Fund Balance Governmental Funds For the Year Ended June 30, 2020

Amounts reported for governmental activities in the statement of activities are different because:

t changes in fund balances - total governmental funds	\$ 12,964,652
Capital outlay expenditures recorded in the fund statements but capitalized as assets in the statement of activities	10,926,664
Depreciation expense, the allocation of those assets over their useful lives, that is recorded on the statement of activities but not in the fund statements.	(2,410,547)
Gain (Loss) on Disposals - amount by which cost exceeded accumulated	-
Contributions to the pension plan in the current fiscal year are not included on the Statement of Activities	1,714,610
Benefit payments and pension administration costs for LEOSSA are deferred outflows of resources on the Statement of Net Position.	30,509
Contributions to the OPEB plan are deferred outflows of resources on the Statement of Net Position.	1,130,630
New debt issued during the year is recorded as a source of funds on the fund statements; it has no effect on the statement of activities it affects only the government-wide statement of net position.	(19,462,173)
Prinicipal payments on debt owed are recorded as a use of funds on the fund statements but again affect only the statement of net position in the government-wide statements.	1,587,566
Unrealized Gains (Losses) on Investments (difference between cost and market value)	20,544
Expenses reported in the statement of activities that do not require the use of current resources to pay are not recorded as expenditures in the fund statements.	
Difference in interest expense between fund statements (modified accrual) and government-wide statements (full accrual).	(66,112)
Compensated absences are accrued in the government-wide statements but not in the fund statements because they do not use current resources.	(386,303)
County's portion of collective pension expense	(3,264,246)
OPEB Expense	(1,086,682)
Revenues reported in the statement of activities that do not provide current resources are not recorded as revenues in the fund statements.	
Increase (decrease) in deferred revenue Increase (decrease) in accrued taxes receivable	 4,220 44,396
Total changes in net position of governmental activities	\$ 1,747,728

Columbus County, North Carolina Statement of Revenues, Expenditures, and Changes in Fund Balances -Budget and Actual - General Fund For the Fiscal Year Ended June 30, 2020

				Gener	al F	und	
		0::1		E. 1			Variance With Final
	_	Original Budget		Final Budget		Actual	Positive (Negative)
Revenues:							
Ad valorem taxes	\$	31,019,453	\$	31,019,453	\$	30,437,341 \$	(582,112)
Other taxes and licenses		9,678,283		9,778,283		10,764,646	986,363
Unrestricted intergovernmental		-		144,648		145,393	745
Restricted intergovernmental		10,936,526		12,072,791		11,585,428	(487,363)
Permits and fees		2,584,939		1,362,695		1,606,885	244,190
Sales and services		836,238		2,740,663		2,679,881	(60,782)
Investment earnings		-		550,000		631,394	81,394
Miscellaneous	_	1,188,453		266,945		283,449	16,504
Total revenues	\$_	56,243,892	\$	57,935,478	\$_	58,134,417 \$	198,939
Expenditures							
Current:							
General government	\$	8,104,944	\$	8,457,322	\$	7,727,331 \$	729,991
Public safety		12,828,832		12,807,245		11,917,440	889,805
Economic and physical development		1,807,072		1,828,545		1,593,249	235,296
Human services		18,475,543		19,373,990		17,183,355	2,190,635
Cultural and recreational		1,985,221		1,991,721		1,929,336	62,385
Intergovernmental:							
Education		14,026,952		14,026,952		12,490,631	1,536,321
Special appropriations		1,058,831		1,143,732		894,843	248,889
Debt service:							• •
Principal retirement		-		693,908		693,878	30
Interest and other charges		-		24,728		22,153	2,575
Total expenditures	\$_	58,287,395	\$.	60,348,143	. \$ _	54,452,216 \$	5,895,927
Revenues over (under) expenditures	\$_	(2,043,503)	\$.	(2,412,665)	\$_	3,682,201 \$	6,094,866
Other financing sources (uses):							
Transfer - Out	\$	(815,933)	\$	(956,968)	\$	(1,336,813) \$	(379,845)
Transfer - In		28,149		28,149		28,149	-
Installment Purchase Proceeds		· -		333,483		333,483	-
Fund balance appropriated		2,831,287		3,008,001		-	(3,008,001)
Total other financing sources (uses)	\$	2,043,503	\$	2,412,665	\$	(975,181) \$	(3,387,846)
Net Change in Fund Balance	\$		\$			2,707,020 \$	2,707,020
Fund balances:							
Beginning of year, July 1					-	39,612,935	
Prior Period Adjustment					_	758,946	
End of year, June 30					\$_	43,078,901	
A legally budgeted Tax Revaluation Fund is c	cons	solidated into	the	General			
Fund for reporting purposes:							
Transfer from General Fund					\$	20,000	
Expenditures						(95,481)	
						()/	
Fund balance, beginning of year					_	109,518	

Columbus County, North Carolina Statement of Net Position Proprietary Funds June 30, 2020

			June 30, 20	20				
			MAJOR			NON-M		
	Solid	Water	Water	Water	Water	Water	Section 8	
	Waste	District II	District III	District IV	District V	District I	Housing	Totals
ASSETS								
Current assets:								
Cash and cash equivalents	\$ 7,255,489	\$ 655,049	\$ 830,779	\$ 597,496	\$ 2,013,803	\$ 1,684,600	\$ 809,917	\$ 13,847,133
Taxes receivable (net)	811,880	-	-	-	-	-	-	811,880
Accounts receivable (net)	221,932	159,185	75,762	158,390	361,084	68,243	-	1,044,596
Due from other governments	-	6,064	-	11,785	1,009	2,592	665	22,115
Due from other funds								_
Total current assets	8,289,301	820,298	906,541	767,671	2,375,896	1,755,435	810,582	15,725,724
Noncurrent assets:								
Restricted - cash and cash equivalents	_	96,200	47,867	120,552	39,375	57,125	_	361,119
Capital assets:		70,200	17,007	120,552	37,373	57,125		501,117
Land, improvements and								
construction in progress	579.836	285,555	25,931	1.804.403	1,451,344	25,931	_	4,173,000
Other capital assets, net of depreciation	1,286,690	5,548,152	4,213,983	10,505,817	6,352,246	1,703,122	16,083	29,626,093
Total capital assets	1,866,526	5,833,707	4,239,914	12,310,220	7,803,590	1,729,053	16,083	33,799,093
Total noncurrent assets	1,866,526	5,929,907	4,287,781	12,430,772	7,842,965	1,786,178	16,083	34,160,212
Total assets Total assets	10,155,827	6,750,205	5,194,322	13,198,443	10,218,861	3,541,613	826,665	49,885,936
	10,133,627	0,730,203	3,194,322	13,170,443	10,210,001	3,341,013	820,003	49,000,930
DEFERRED OUTFLOWS OF RESOURCES								
Pension deferrals	41,572	22,974	13,924	14,779	5,814	16,014	28,448	143,525
Deferred charge on refunding		65,112	52,777	-	48,144	-	-	166,033
OPEB deferrals	6,631	1,983	1,227	930	579	1,278		12,628
Total deferred outflows of resources	48,203	90,069	67,928	15,709	54,537	17,292	28,448	322,186
LIABILITIES								
Current liabilities:								
Accounts payable and accrued liabilities	388,472	35,859	20,992	365,629	10,910	24,126	11,994	857,982
Accrued interest	-	18,249	12,839	14,138	12,752	-	-	57,978
Due to other funds	-	-	-	-	-	-	-	-
Limited Obligation Bonds	-	150,000	120,000	-	90,000	-	-	360,000
Bonds, notes, and leases payable		56,554	8,253	90,000	3,937			158,744
Total current liabilities	388,472	260,662	162,084	469,767	117,599	24,126	11,994	1,434,704
Noncurrent liabilities:								
Customer deposits	_	96,200	47,867	59,210	39,375	57,125	_	299,777
OPEB liability	961,207	205,673	138,514	109,133	50,369	113,330	_	1,578,226
Compensated absences	16,552	8,530	6,988	7,925	4,937	2,444	11,443	58,819
Net pension liability	65,397	36,141	21,904	23,250	9,146	25,191	44,752	225,781
Limited Obligation Bonds	-	4,460,000	3,605,000	23,230	3,710,000	20,171	. 1,752	11,775,000
Bonds, notes, and leases payable	_	996,659	165,058	4,810,000	94,491	_	_	6,066,208
Total noncurrent liabilities	1,043,156	5,803,203	3,985,331	5,009,518	3,908,318	198,090	56,195	20,003,811
Total liabilities	1,431,628	6,063,865	4,147,415	5,479,285	4,025,917	222,216	68,189	21,438,515
DEFERRED INFLOWS OF RESOURCES	189,041	40,576	27,312	21,553	9,939	22,388	253	311,062
	107,041	10,570	27,512	21,555		22,300		311,002
NET POSITION	1 966 526	170 404	241 602	7.410.220	2 005 162	1 720 052	16.002	15 420 141
Net investment in capital assets	1,866,526	170,494	341,603	7,410,220	3,905,162	1,729,053	16,083	15,439,141
Restricted for capital projects	- 716.925	565.220	745.020	202.004	2 222 200	1.505.240	770.500	12.010.404
Unrestricted	6,716,835	565,339	745,920	303,094	2,332,380	1,585,248	770,588	13,019,404
Total net position	\$ 8,583,361	\$ 735,833	\$ 1,087,523	\$ 7,713,314	\$ 6,237,542	\$ 3,314,301	\$ 786,671	\$ 28,458,545

Columbus County, North Carolina Statement of Revenues, Expenditures, and Changes in Fund Net Position Proprietary Funds

For The Fiscal Year Ended June 30, 2020

			MAJOR			NON-N	MAJOR	
	Solid	Water	Water	Water	Water	Water	Section 8	
	Waste	District II	District III	District IV	District V	District I	Housing	Totals
Revenues:								
Operating Revenues:								
Charges for Services	\$ 5,291,134 \$	911,529 \$	604,304 \$	709,795			\$ - \$	-))
Water Taps & Reconnection Fees	-	68,910	26,850	43,710	27,840	53,555	-	220,865
Sewer Sales	-	-	-	-	48,475	-	-	48,475
Special District Tax	-	22,395	789	-	-	-	-	23,184
Miscellaneous Revenue		1,820	13,253	13,864	68	3,120	158	32,283
Total Operating Revenues	5,291,134	1,004,654	645,196	767,369	942,205	611,657	158	9,262,373
Expenditures:								
Operating Expenses:								
Salaries and employee benefits	369,229	128,227	76,744	66,923	33,314	88,164	168,416	931,017
Contract Services	4,058,864	31,296	18,965	18,203	8,817	134,736	· -	4,270,881
Advertising	· · · · -	´ -	-	_	· -	· -	_	-
Supplies	720	67,201	40,801	32,159	19,090	47,378	_	207,349
Maintenance and repairs/service	28,998	41,571	21,610	47,449	13,579	16,811	_	170,018
Gas plant operations	2,786	_	-	-	-	-	_	2,786
Utilities	-,,,,,	46,580	18,668	30,071	1,174	3,324	_	99,817
Water purchases	_	-	,		-,-, -	97,849	_	97,849
Travel	_	_	_	_	46,897	-	_	46,897
Depreciation	67,467	495,475	206,070	378,645	220,618	103,607	2,838	1,474,720
Indirect cost to general fund	60,879	23,373	15,013	15,441	26,187	19,864	23,142	183,899
Housing assistance payments	-	23,373	15,015	15,111	20,107	17,001	1,564,465	1,564,465
Other departmental expenditures	106,588	34,680	17,309	16,463	6,730	35,596	19,406	236,772
Capital outlay (noncapitalized)	100,366	35,556	14,857	109,893	14,857	33,390	19,400	175,163
Contingency	-	33,330	14,057	109,693	14,657	-	-	175,105
Total Expenditures	4,695,531	903,959	430,037	715,247	391,263	547,329	1,778,267	9,461,633
Operating income (loss)	595,603	100,695	215,159	52,122	550,942	64,328	(1,778,109)	(199,260)
,		100,093	213,139	32,122	330,942	04,326	(1,776,109)	(199,200)
Nonoperating Revenues (Expenses)								
Interest Earned on Investments	-	-	-	-	-	-	366	366
White Goods Sales Recycles	28,712	-	-	-	-	-	-	28,712
State Aid	103,296	-	-	-	-	-	-	103,296
Grant proceeds	-	-	-	-	-	-	45,646	45,646
Operating subsidy - HUD	-	-	-	-	-	-	1,864,680	1,864,680
Interest Expense	-	(219,340)	(152,540)	(172,452)	(154,131)	-	-	(698,463)
Miscellaneous Revenue	8,169						1,609	9,778
Total Nonoperating Revenues								
(Expenses)	140,177	(219,340)	(152,540)	(172,452)	(154,131)		1,912,301	1,354,015
Income (Loss) before contributions								
and transfers	735,780	(118,645)	62,619	(120,330)	396,811	64,328	134,192	1,154,755
Transfers in (out)	_	-	_	-	_	-	-	_
Capital contributions	_	_	_	999,312	_	69,148	_	1,068,460
Change in net position	735,780	(118,645)	62,619	878,982	396,811	133,476	134,192	2,223,215
					, i	,	*	
Total net position, beginning	7,847,581	854,478	1,024,904	6,834,332	5,840,731	3,180,825	652,479	26,235,330
Total net position, ending	\$ 8,583,361 \$	735,833 \$	1,087,523 \$	7,713,314	\$ 6,237,542	\$ 3,314,301	\$ 786,671 \$	28,458,545

Columbus County, North Carolina Enterprise Fund Combining Statement of Cash Flows For The Fiscal Year Ended June 30, 2020

				MAJOR			NON-MA	JOR	Totals
		Solid Waste	Water District II	Water District III	Water District IV	Water District V	Water District I	Section 8 Housing	June 30, 2,020
Cash flows from operating activities: Cash received from customers Cash paid for goods and services Cash paid to employees for services Customer deposits received Net cash provided (used) by operating	\$	5,186,291 \$ (4,250,431) (329,477)	956,595 \$ (267,952) (118,378) (8,050)	582,127 \$ (137,779) (71,745) (18,760)	714,258 \$ 85,331 (57,349) 19,510	591,063 \$ (163,933) (30,074) 8,550	648,005 \$ (367,372) (82,457) 13,500	2,645 \$ (1,608,547) (154,713)	8,680,984 (6,710,683) (844,191) 14,750
activities		606,384	562,215	353,843	761,750	405,606	211,676	(1,760,615)	1,140,859
Cash flows from noncapital financing activities Transfers in (out) Miscellaneous Due from other funds		- - -	- - -	- - -	- - -	- - -	- - -	- 1,609 -	1,609 -
Operating subsidy - HUD Net cash provided (used) by noncapital financial activities		 -	<u>-</u> -	<u> </u>	<u> </u>		<u>-</u> -	1,864,680	1,864,680 1,866,289
Cash flows from capital and related financing activities: Acquisition and construction of capital assets Miscellaneous revenue Principal paid on bond maturities and		(98,893) 8,169	(61,027) -	(35,318)	(1,575,643)	(124,234)	(36,726)	(18,921)	(1,950,762) 8,169
equipment contracts		-	(190,302)	(115,000)	(88,000)	(85,000)	-	-	(478,302)
Interest paid on bond maturities and equipment contracts Capital contributions Net cash provided (used) by capital and	_	132,008	(227,045)	(154,934)	(172,706) 999,312	(156,425)	69,148	45,646	(711,110) 1,246,114
related financing activities		41,284	(478,374)	(305,252)	(837,037)	(365,659)	32,422	26,725	(1,885,891)
Cash flows from investing activities: Interest on investments		<u> </u>	<u> </u>	<u> </u>	<u> </u>	<u> </u>	<u> </u>	366	366
Net increase (decrease) in cash and cash equivalents		647,668	83,841	48,591	(75,287)	39,947	244,098	132,765	1,121,623
Cash and cash equivalents, July 1		6,607,821	667,408	830,055	793,335	2,013,231	1,497,627	677,152	13,086,629
Cash and cash equivalents, June 30	•	7,255,489 \$	751,249 \$	878,646 \$	718,048 \$	2,053,178 \$	1,741,725 \$	809,917 \$	14,208,252

Columbus County, North Carolina Enterprise Fund Combining Statement of Cash Flows For The Fiscal Year Ended June 30, 2020

				MAJOR			NON-M	AJOR	
		Solid Waste	Water District II	Water District III	Water District IV	Water District V	Water District I	Section 8 Housing	June 30, 2,020
Reconciliation of operating income to net cash provided by operating activities:									
Operating income (loss) Adjustments to reconcile operating income to net cash provided by operating activities:	\$	595,603 \$	100,695	\$ 215,159	\$\$2,122_\$	550,942 \$	64,328 \$	(1,778,109) \$	(199,260)
Depreciation	\$	67,467 \$	495,475	\$ 206,070	\$ 378,645 \$	220,618 \$	103,607 \$	2,838 \$	1,474,720
Changes in assets and liabilities: (Increase) decrease in accounts receivable (Increase) decrease in deferred outflows		(104,843)	(48,059)	(63,069)	(53,111)	(351,142)	36,348	2,487	(581,389)
of resources for pensions (Increase) decrease in deferred outflows		(2,408)	5,130	3,117	(1,597)	2,524	2,797	(2,184)	7,379
of resources - OPEB Increase (decrease) in accounts		20,508	3,824	2,683	2,151	843	1,921	-	31,931
payable and accrued liabilities		8,404	12,305	9,444	355,010	(26,602)	(11,814)	(1,534)	345,213
Increase (decrease) in deposits		-	(8,050)	(18,760)	19,510	8,550	13,500	-	14,750
Increase (decrease) in OPEB		(62,755)	(13,428)	(9,043)	(7,125)	(3,288)	(7,399)	-	(103,039)
Increase (decrease) in deferred inflows - pensions		(333)	(300)	(182)	(105)	(98)	(195)	(218)	(1,431)
Increase (decrease) in deferred inflows - OPEB		63,243	13,532	9,114	7,180	3,314	7,457	-	103,840
Increase (decrease) in net pension liability		17,454	1,738	1,044	7,113	(1,060)	2,164	12,601	41,053
Increase (decrease) in compensated absences	·	4,043	(647)	(1,733)	1,957	1,006	(1,038)	3,504	7,092
Total adjustments		10,780	461,520	138,684	709,628	(145,336)	147,348	17,494	1,340,119
Net cash provided (used) by operating activities	\$	606,384 \$	562,215	\$ 353,843	\$ 761,750 \$	405,606 \$	211,676 \$	(1,760,615) \$	1,140,859

Columbus County, North Carolina Statement of Fiduciary Net Position Fiduciary Funds For the Fiscal Year Ended June 30, 2020

	Agency Funds
Assets	
Cash and investments	\$ 429,054
Due from other governments	 -
Total Assets	\$ 429,054
Liabilities and Net Position	
Liabilities:	
Accounts payable and accrued liabilities	\$ -
Due to other funds	429,054
Total liabilities	 429,054
Net position:	
Held in trust (Fiduciary net assets)	\$ -

COLUMBUS COUNTY, NORTH CAROLINA NOTES TO THE FINANCIAL STATEMENTS For the Year Ended June 30, 2020

NOTE I: Summary of Significant Accounting Policies

The accounting policies of Columbus County and its component unit conform to generally accepted accounting principles as applicable to governments. The following is a summary of the more significant accounting policies:

A. Reporting Entity

The County, which is governed by a seven-member board of commissioners, is one of the 100 counties established in North Carolina under North Carolina General Statute 153A-10. As required by generally accepted accounting principles, these financial statements present the County and its component units, legally-separate entities for which the County is financially accountable. The blended component unit, although it is a legally separate entity, is, in substance, part of the County's operations. The discretely presented component unit presented below is reported in a separate column in the County's combined financial statements in order to emphasize that it is legally separate from the County.

Blended Component Unit

The blended presentation method presents component units as a department or unit of the County, and offers no separate presentation as with the discrete method.

Columbus County Water Districts

Columbus County Water District (the "District") exists to provide and maintain a water system for the county residents within the district. Under State law (G.S. 162A-89), the County's board of commissioners also serve as the governing board for the District. Therefore, the District is reported as enterprise funds in the County's financial statements. The District does not issue separate financial statements. There are five water districts.

Discretely Presented Component Unit

Columbus County Industrial Facility and Pollution Control Financing Authority

Columbus County Industrial Facility and Pollution Control Financing Authority (The "Authority") exists to issue and service revenue bond debt of private businesses for economic development purposes. The Authority is governed by a seven-member board of commissioners, all of whom are appointed by the county commissioners. The County can remove any commissioner of the Authority with or without cause. The Authority has no financial transactions or account balances; therefore, it is not presented in the combined financial statements. The Authority does not issue separate financial statements.

Columbus County Tourism Development Authority

The Columbus County Tourism Development Authority is a corporate body which operates the Tourism functions for Columbus County. The County's governing body appoints the Tourism Authority's board members. The County maintains budgetary control over the Tourism authority. The Tourism Authority, which has a June 30 year-end, is represented as if it were a special revenue fund.

Columbus Regional Healthcare System, Inc.

Columbus Regional Healthcare System, Inc. (The "Hospital") is a public hospital operated by a not-for-profit corporation, which has leased the land on which the Hospital is located. The County appoints the board of trustees for the Hospital. The County has also borrowed funds for the improvement of the Hospital's facilities. The Hospital, which has a September 30 year-end, is presented as if it were a proprietary fund.

Complete financial statements for the Hospital may be obtained at the administrative offices of Columbus Regional Healthcare System at:

Columbus Regional Healthcare System 500 Jefferson Street
Whiteville, N.C. 28472

B. Basis of Presentation - Basis of Accounting

Basis of Presentation, Measurement Focus - Basis of Accounting

Government-wide Statements: The statement of net position and the statement of activities display information about the primary government net position (the County) and its component units. These statements include the financial activities of the overall government, except for fiduciary activities. Eliminations have been made to minimize the double counting of internal activities. These statements distinguish between the *governmental* and *business-type* activities of the County. Governmental activities generally are financed through taxes, intergovernmental revenues, and other non-exchange transactions. Business-type activities are financed in whole or in part by fees charged to external parties.

The statement of activities presents a comparison between direct expenses and program revenues for the different business-type activities of the County and for each function of the County's governmental activities. Direct expenses are those that are specifically associated with a program or function and, therefore, are clearly identifiable to a particular function. Indirect expense allocations that have been made in the funds have been reversed for the statement of activities. Program revenues include (a) fees and charges paid by the recipients of goods or services offered by the programs and (b) grants and contributions that are restricted to meeting the operational or capital requirements of a particular program. Revenues that are not classified as program revenues, including all taxes, are presented as general revenues.

Fund Financial Statements: The fund financial statements provide information about the County's funds, including its fiduciary funds and blended component units. Separate statements for each fund category – governmental, proprietary, and fiduciary – are presented. The emphasis of fund financial statements is on major governmental and enterprise funds, each displayed in a separate column. All remaining governmental and enterprise funds are aggregated and reported as non-major funds.

Proprietary fund operating revenues, such as charges for services, result from exchange transactions associated with the principal activity of the fund. Exchange transactions are those in which each party receives and gives up essentially equal values. Nonoperating revenues, such as subsidies and investment earnings, result from non-exchange transactions. Other non-operating items such as investment earnings are ancillary activities.

The County reports the following major governmental funds:

General Fund - This is the County's primary operating fund. It accounts for all financial resources of the general government, except those required to be accounted for in another fund. The Tax Revaluation Fund is a legally budgeted fund under North Carolina General Statutes; however, for statement presentation in accordance with GASB Statement No. 54, it is consolidated in the General Fund.

School Capital Project Fund (WCS) - This is a capital project fund for the building and improvements for Whiteville City School System.

School Capital Project Fund (CCS) - This is a capital project fund for the building and improvements for Columbus County School System.

The County reports the following major enterprise funds:

Solid Waste Fund - accounts for the solid waste operations of the County.

Water District II - accounts for the operations of Water District II within the County.

Water District III - accounts for the operations of Water District III within the County.

Water District IV - accounts for the operations of Water District IV within the County.

Water District V - accounts for the operations of Water District V within the County.

The County reports the following fund types:

Agency Funds. Agency funds are custodial in nature and do not involve the measurement of operating results. Agency funds are used to account for assets the County holds on behalf of others. The County maintains the following Agency Funds: the Social Services Fund, which accounts for monies deposited with the Department of Social Services for the benefit of certain individuals; the Columbus County 4-H Fund which accounts for funds of the County's 4-H Chapters, the Sheriff's Civil Division Fund which accounts for money received and paid out during legal collection proceedings; the Inmates Trust Fund which accounts for inmates personal funds received and disbursed; the Home Loan Trust Fund, which accounts for money collected from insurance to rebuild a home that was owned by the CHAF program; and the Explorer Post 513 fund, which accounts for the money for the Post 113 activities.

Non-major Funds. The County maintains 28 legally budgeted nonmajor funds. The Special Service District Fund, Rescue Tax Fund, Emergency Telephone Fund, Transportation Fund, Tourism Revolving Loan Fund, Walking Trail Equipment Grant Fund, Hurricane Dorian Fund, Tabor City Incubator Project Fund, 2016 Single Family & Disaster Recovery Grant, NCHFA 2017 ESFRLP Fund, Brownfield Assessment Grant Fund, NCDNCR Library Grant, Storm Debris Removal Project, Hazard Mitigation Fund, 2017 State Disaster recovery Fund, 2018 Urgent Repair Program Fund, HMGP Florence Fund, COVID 19 Pandemic - Health Fund, CARES Act Fund, COVID 19 Pandemic Fund, and NCHFA 2019 Single Family Rehab Fund are reported as non-major special revenue funds. The Airport Improvements Fund, Courthouse Construction Project Fund, Courthouse Renovation Capital Project Fund, E911 Project - Radio Fund, E911 Project - Aging Fund, Public School Bonds Capital Project Fund, and VIPER Paging System Fund are reported as capital project funds. Water District I and Section 8 Housing are reported as non-major proprietary funds.

In accordance with North Carolina General Statutes, all funds of the County are maintained during the year using the modified accrual basis of accounting.

Government-wide, Proprietary, and Fiduciary Fund Financial Statements — The government-wide, proprietary, and fiduciary fund financial statements are reported using the economic resources measurement focus, except for the agency funds which have no measurement focus. The government-wide, proprietary fund, and fiduciary fund financial statements are reported using the accrual basis of accounting. Revenues are recorded when earned and expenses are recorded at the time liabilities are incurred, regardless of when the related cash flows take place. Non-exchange transactions, in which the County gives (or receives) value without directly receiving (or giving) equal value in exchange, include property taxes, grants, entitlements, and donations. On an accrual basis, revenue from property taxes is recognized in the fiscal year for which the taxes are levied. Revenue from grants, entitlements, and donations is recognized in the fiscal year in which all eligibility requirements have been satisfied.

Amounts reported as program revenues include (1) charges to customers or applicants for goods, services, or privileges provided, (2) operating grants and contributions, and (3) capital grants and contributions, including special assessments. Internally dedicated resources are reported as general revenues rather than as program revenues. Likewise, general revenues include all taxes.

Proprietary funds distinguish operating revenues and expenses from non-operating items. Operating revenues and expenses generally result form providing services and producing and delivering goods in connection with a proprietary fund's principal ongoing operations. The principal operating revenues of the County enterprise funds are charges to customers for sales and services. The County also recognizes as operating revenue the portion of tap fees intended to recover the cost of connecting new customers to the water and sewer system. Operating expenses for enterprise funds include the cost of sales and services, administrative expenses, and depreciation on capital assets. All revenues and expenses not meeting this definition are reported as non-operating revenues and expenses.

Governmental Fund Financial Statements – Governmental funds are reported using the current financial resources measurement focus and the modified accrual basis of accounting. Under this method, revenues are recognized when measurable and available.

Expenditures are recorded when the related fund liability is incurred, except for principal and interest on general long-term debt, claims and judgments, and compensated absences, which are recognized as expenditures to the extent they have matured. General capital asset acquisitions are reported as expenditures in governmental funds. Issuances of general long-term debt and acquisitions under capital leases are reported as other financing sources.

The County considers all revenues available if they are collected within 90 days after year-end, except for property taxes. Ad valorem property taxes are not accrued as a revenue because the amount is not susceptible to accrual. At June 30, taxes receivable for property other than motor vehicles are materially past due and are not considered to be an available resource to finance the operations of the current year. Since September 1, 2013, the State of North Carolina has been responsible for billing and collecting the property taxes on registered motor vehicles on behalf of all municipalities and special tax districts. These property taxes are due when vehicles are registered. Motor vehicle property tax revenues are applicable to the fiscal year in which they are received. Uncollected taxes that were billed by the County for periods prior to September 1, 2013 or those for limited registration plates are shown as a receivable in these financial statements and are offset by deferred inflows of resources.

Sales taxes and certain intergovernmental revenues, such as the beer and wine tax, collected and held by the State at yearend on behalf of the County, are recognized as revenue. Intergovernmental revenues and sales and services are not susceptible to accrual because generally they are not measurable until received in cash. All taxes, including those dedicated for specific purposes are reported as general revenues rather than program revenues. Expenditure-driven grants are recognized as revenue when the qualifying expenditures have been incurred and all other grant requirements have been

Under the terms of grant agreements, the County funds certain programs by a combination of specific cost-reimbursement grants, categorical block grants, and general revenues. Thus, when program expenses are incurred, there is both restricted and unrestricted net position available to finance the program. It is the County's policy to first apply cost-reimbursement grant resources to such programs, followed by categorical block grants, and then by general revenues.

C. Budgetary Data

The County's budgets are adopted as required by the North Carolina General Statutes. An annual budget is adopted for the General Fund, the Special Revenue Funds (excluding the Capital Reserve Fund), and the Enterprise Funds. All annual appropriations lapse at the fiscal year-end. Project ordinances are adopted for the Capital Projects Fund, the Capital Reserve Fund, and the Enterprise Capital Project Funds, which are consolidated with the enterprise operating funds for reporting purposes.

All budgets are prepared using the modified accrual basis of accounting. Expenditures may not legally exceed appropriations at the departmental level for the General Fund, the Special Revenue Funds, and the Enterprise Funds, and at the object level for the Capital Project Funds. The balances in the Capital Reserve Fund will be appropriated when transferred to a Capital Projects Fund in accordance with the project ordinance adopted for the Reserve fund. The County Manager is authorized by the budget ordinance to transfer any appropriations between functional areas within a fund; however, any revisions that alter total expenditures of any fund must be approved by the governing board. During the year, several immaterial amendments to the original budget were necessary. The budget ordinance must be adopted by July 1 of the fiscal year or the governing board must adopt an interim budget that covers that time until the annual ordinance can be

D. Assets, Liabilities, Deferred Inflows and Outflows of Resources, and Fund Equity

1. Deposits and Investments

All deposits of the County, Tourism Authority, and Columbus Regional Healthcare System are made in board-designated official depositories and are secured as required by G.S. 159-31. The County, Tourism Authority, and the Hospital may designate, as an official depository, any bank or savings association whose principal office is located in North Carolina. Also, the County, Tourism Authority, and the Hospital may establish time deposit accounts such as NOW and SuperNOW accounts, money market deposit accounts, and certificates of deposit.

State Law [G.S. 159-30(c)] authorizes the County, Tourism Authority, and the Hospital to invest in obligations of the United States or obligations fully guaranteed both as to principal and interest by the United States; obligations of the State of North Carolina; bonds and notes of any North Carolina local government or public authority; obligations of certain non-guaranteed federal agencies; certain high quality issues of commercial paper and bankers' acceptances; and the North Carolina Capital Management Trust (NCCMT).

For the Year Ended June 30, 2020

The County, Tourism Authority, and the Hospital's investments are carried at fair value. Non-participating interest earning contracts are accounted for at cost. The North Carolina Capital Management Trust (NCCMT), which consists of two SEC-registered funds, is authorized by G.S. 159-30(c)(8). One of these funds, the Government Portfolio, is a 2a7 fund which invests in treasuries and government agencies and is rated AAAm by S&P. The second fund, the Term Portfolio, is a short-term bond fund investing in treasuries, government agencies, and money market instruments allowed under G.S. 159-30. The Term Portfolio has no rating. Both the Government Portfolio and Term Portfolio are reported at fair value.

2. Cash and Cash Equivalents

The County pools money from several funds to facilitate disbursement and investment and to maximize investment income. Therefore, all cash and investments are considered cash and cash equivalents. Columbus Regional Healthcare System considers demand deposits and investments purchased with a maturity date of 90 days or less at time of purchase to be cash and cash equivalents.

3. Restricted Assets

The unexpended bond proceeds of the District's Serial Bonds are classified as restricted with the Water District Funds because their use is completely restricted to the purpose for which the bonds were originally issued. Customer deposits held by the County before any services are supplied are restricted to the service for which the deposit was collected. Money in the Tax Revaluation Fund is also classified as restricted assets because its use is restricted per North Carolina General Statute 153A-150. The following table illustrates the breakdown of Columbus County restricted cash.

Governmental Activities

General Fund	Tax Revaluation	\$ 35,908
General Fund	Unexpended loan proceeds / restricted for purpose	514,893
School Capital Project Fund (WCS)	Unexpended loan proceeds	13,765,431
VIPER Paging System	Unexpended loan proceeds	1,596,331
Total Governmental Activities		\$ 15,912,563
Business-Type Activities Water District I	Customer deposits	\$ 57,125
Water District II	Customer deposits	96,200
Water District III	Customer deposits	47,867
Water District IV	Customer deposits	59,210
Water District IV	Restricted per USDA	61,342
Water District V	Customer deposits	39,375_
Total Business-Type Activities		\$ 361,119
Total Restricted Cash		\$ 16,273,682

4. Ad Valorem Taxes Receivable

In accordance with State law [G.S. 105-347 and G.S. 159-13(a)], the County levies ad valorem taxes on property other than motor vehicles on July 1, the beginning of the fiscal year. The taxes are due on September 1 (lien date); however, penalties and interest do not accrue until the following January 6. These taxes are based on the assessed values as of January 1, 2019. As allowed by State law, the County has established a schedule of discounts that apply to taxes that are paid prior to the due date. In the County's General Fund, ad valorem tax revenues are reported net of such discounts.

5. Allowance for Doubtful Accounts

All receivables that historically experience uncollectible accounts are shown net of an allowance for doubtful accounts. This amount is estimated by analyzing the percentage of receivables that were written off in prior years.

6. Inventories and Prepaid Items

The inventories of the County and the Hospital are valued at cost (first in, first out), which approximates market. The County's General Fund inventory consists of expendable supplies that are recorded as expenditures when purchased.

The inventory of the County's enterprise funds as well as those of the Hospital consists of materials and supplies held for consumption. The cost of the inventory carried in the County's enterprise funds and that of the Hospital is recorded as an expense as it is consumed.

Prepaid items for the County's governmental funds are treated using the consumption method.

7. Capital Assets

Purchased or constructed capital assets are reported at cost or estimated historical cost. Donated capital assets received prior to July 1, 2015 are recorded at their estimated fair value at the date of donation. Donated capital assets received after July 1, 2015 are recorded at acquisition value. All other purchased or constructed capital assets are reported at cost or estimated historical cost. Minimum capitalization costs are \$5,000 for all classes of assets. The cost of normal maintenance and repairs that do not add to the value of the asset or materially extend assets' lives are not capitalized.

The County holds title to certain Columbus County Board of Education properties that have not been included in capital assets. The properties have been deeded to the County to permit installment purchase financing of acquisition and construction costs and to permit the County to receive refunds of sales tax paid for construction costs. Agreements between the County and the Board of Education give the Board of Education full use of the facilities, full responsibility for maintenance of the facilities, and provide that the County will convey title to the property back to the Board of Education, once all restrictions of the financing agreements and all sales tax reimbursement requirements have been met. The properties are reflected as fixed assets in the financial statements of the Columbus County Board of Education.

Capital assets of the County are depreciated on a straight-line basis over the following estimated useful lives:

	Years
Buildings	30
Improvements	20
Furniture and Equipment	15
Vehicles	5
Computer Equipment	3

For the Hospital, depreciation is computed by the straight-line method over the estimated useful lives of the assets as follows:

Useful Life
10-25 Years
10-40 Years
10-25 Years
5-15 Years
3-20 Years
5-20 Years
5-15 Years

8. Deferred outflows/inflows of resources

In addition to assets, the statement of financial position will sometimes report a separate section for deferred outflow of resources. This separate financial statement element, *Deferred Outflows of Resources*, represents a consumption of net position that applies to a future period and so will not be recognized as an expense or expenditure until then. The County has three items that meet this criterion - pension related deferrals, OPEB related deferrals, and deferred charges on refunding. In addition to liabilities, the statement of financial position can also report a separate section for deferred inflows of resources. This separate financial statement element, *Deferred Inflows of Resources*, represents an acquisition of net position that applies to a future period and so will not be recognized as revenue until then. The County has four items that meet the criterion for this category - prepaid taxes, special assessments receivable, other pension related deferrals, and

9. Long-Term Obligations

In the government-wide financial statements and in the proprietary fund types in the fund financial statements, long-term debt and other long-term obligations are reported as liabilities on the statements of net position.

In the fund financial statements for governmental fund types, the face amount of debt issued is reported as other financing sources.

10. Compensated Absences

The vacation policies of the County and the Hospital provide for the accumulation of up to thirty days earned vacation leave with such leave being fully vested when earned. An expense and a liability for compensated absences and the salary-related payments are recorded as the leave is earned in the County's government-wide, proprietary fund, and Hospital statements.

The sick leave policies of the County and the Hospital provide for an unlimited accumulation of earned sick leave. Sick leave does not vest, but any unused sick leave accumulated at the time of retirement may be used in the determination of length of service for retirement benefit purposes. Since neither the County nor the Hospital have any obligation for accumulated sick leave until it is actually taken, no accruals for sick leave have been made.

11. Net Position/Fund Balances

Net Position

Net position in government-wide and proprietary fund financial statements is classified as net investment in capital assets; restricted; and unrestricted. Restricted net position represents constraints on resources that are either a) externally imposed by creditors, grantors, contributors, or laws or regulations of other governments or b) imposed by law through state statute.

Fund Balances

In the governmental fund financial statements, fund balance is composed of five classifications designed to disclose the hierarchy of constraints placed on how fund balance can be spent.

The governmental fund types classify fund balances as follows:

Nonspendable Fund Balance - This classification includes amounts that cannot be spent because they are either (a) not in spendable form or (b) legally or contractually required to be maintained intact.

Inventories - portion of fund balance that is not an available resource because it represents the year-end balance of ending inventories, which are not spendable resources.

Restricted Fund Balance - This classification includes revenue sources that are restricted to specific purposes externally imposed or imposed by law.

Restricted for Stabilization by State Statute - North Carolina G.S. 159-8 prohibits units of government from budgeting or spending a portion of their fund balance. This is one of several statutes enacted by the North Carolina State Legislature in the 1930's that were designed to improve and maintain the fiscal health of local government units. Restricted by State statute (RSS), is calculated at the end of each fiscal year for all annually budgeted funds. The calculation in G.S. 159-8(a) provides a formula for determining what portion of fund balance is available for appropriation. The amount of fund balance not available for appropriation is what is known as "restricted by State statute." *Appropriated fund balance in any fund shall not exceed the sum of cash and investments minus the sum of liabilities, encumbrances, and deferred revenues arising from cash receipts, as those figures stand at the close of the fiscal year next preceding the budget.* Per GASB guidance, RSS is considered a resource upon which a restriction is "imposed by law through constitutional provisions or enabling legistlation." RSS is reduced by inventories and prepaids as they are classified as nonspendable. Outstanding Encumbrances are included within RSS. RSS is included as a component of Restricted Net position and Restricted fund balance on the face of the balance sheet.

Public Safety - portion of fund balance that is restricted by revenue source for fire protection, emergency services, law enforcement, and emergency telephone purposes.

Restricted for Transportation - portion of fund balance that is restricted for Transportation services.

Economic and Physical Development - portion of fund balance that is restricted by revenue source for economic and physical development projects.

Cultural and Recreational - portion of fund balance that is restricted by revenue source cultural and recreational projects.

School Capital Project- portion of fund balance that is restricted by revenue source for school capital projects.

Committed Fund Balance - Portion of fund balance that can only be used for specific purpose imposed by majority vote of Columbus County's governing body (highest level of decision making authority). Any changes or removal of specific purposes requires majority action by the governing body.

Tax Revaluation - portion of fund balance that is committed for tax revaluation.

No Till Drill - portion of fund balance that is committed for repairs and replacement of the No Till Drill that is rented out by the County.

ROD Automation Enhancement - portion of fund balance that is committed for automation enhancement.

Health Department - portion of fund balance that is committed for the Health Department.

Home Health Department - portion of fund balance that is committed from the sale of the Home Health Department.

Fall soccer league - portion of fund balance that is committed for Fall Soccer League.

Various - portion of fund balance that is committed for other purposes.

Assigned Fund Balance - portion of fund balance that the Columbus County governing board has budgeted.

Subsequent year's expenditures - portion of fund balance that is appropriated in the next year's budget that is not already classified in restricted or committed. The governing body approves the appropriation.

Unassigned Fund Balance - portion of fund balance that has not been restricted, committed, or assigned to specific purposes or other funds.

Columbus County has a revenue spending policy that provides guidance for programs with multiple revenue sources. The Finance Officer will use resources in the following hierarchy: bond proceeds, federal funds, State funds, local non-city funds, and county funds. For purposes of fund balance classification expenditures are to be spent from restricted fund balance first, followed in-order by committed fund balance, assigned fund balance, and lastly unassigned fund balance. The Finance Officer has the authority to deviate from this policy if it's in the best interest of the County.

The County adopted a fund balance policy effective July 15, 2019 that established a goal of maintaining available fund balance in the General Fund in an amount of 20% of the General Fund expenditures and outflows at the end of each fiscal year. The County finance director is charged to maintain available fund balance in the General Fund in an amount no less than 8% of the General Fund expenditures and outflows at the end of each fiscal year, as recommended by the NC Local Government Commission. In the event of an emergency, a vote of the Board is required to approve the use of the fund balance such that it falls below the eight (8) percent target.

Available fund balance and fund balance available as a percentage of General Fund expenditures is calculated below:

Total Fund Balance	\$ 43,112,938
Less Nonspendable and Reserve for State Statute	(13,934,022)
Available Fund Balance	\$ 29,178,916
Available Fund Balance as a % of General Fund Expenditures	52.23%

12. Defined Benefit Cost Sharing Plans

The County participates in three cost-sharing, multiple-employer, defined benefit pension plans that are administered by the State; the Local Governmental Employees' Retirement System (LGERS), the Register of Deeds' Supplemental Pension Fund (RODSPF), and the Law Enforcement Officers' Special Separation Allowance (LEOSSA) (collectively, the "state-administered defined benefit pension plans"). For purposes of measuring the net pension asset or liability, deferred outflows of resources and deferred inflows of resources related to pensions, and pension expense, information about the fiduciary net positions of the state-administered defined benefit pension plans and additions to/deductions from the state administered defined benefit pension plans have been determined on the same basis as they are reported by the state-administered defined benefit pension plans. For this purpose, plan member contributions are recognized in the period in which the contributions are due. The County's employer contributions are recognized when due and the County has a legal requirement to provide the contributions. Benefits and refunds are recognized when due and payable in accordance with the terms of the state-administered defined benefit pension plans.

NOTE II: Stewardship, Compliance and Accountability

Deficit Fund Balance or Net Position of Individual Funds

There were several funds that reported a deficit fund balance at June 30, 2020. However, they are not required to be reported, as the budgets are multi-year budgets that have resources budgeted. The deficit is a timing difference between expending money for the project and receiving the grant money and the local match from the County. The General Fund covers the deficits.

NOTE III: Detail Notes on All Funds

A. Assets

1. Deposits

All of the County's, the Hospital's, and the Tourism Authority's deposits are either insured or collateralized by using one of two methods. Under the Dedicated Method, all deposits exceeding the federal depository insurance coverage level are collateralized with securities held by the County's, the Hospital's, or the Tourism Authority's agent in these units' names. Under the Pooling Method, which is a collateral pool, all uninsured deposits are collateralized with securities held by the State Treasurer's agent in the name of the State Treasurer. Since the State Treasurer is acting in a fiduciary capacity for the County, the Hospital, and the Tourism Authority, these deposits are held by their agents in the entities' names. The amount of the pledged collateral is based on an approved averaging method for non-interest bearing deposits and the actual current balance for interest-bearing deposits. Depositories using the Pooling Method report to the State Treasurer the adequacy of their pooled collateral covering uninsured deposits. The State Treasurer does not confirm this information with the County, the Hospital, or the Tourism Authority under the Pooling Method, the potential exists for under-collateralization, and this risk may increase in periods of high cash flows. However, the State Treasurer of North Carolina enforces strict standards of financial stability for each depository that collateralizes public deposits under the

The State Treasurer enforces standards of minimum capitalization for all pooling method financial institutions. The County, Hospital, and Tourism Authority rely on the State Treasurer to monitor those financial institutions. The County analyzes the financial soundness of any other financial institution used by the County. The County complies with the provisions of G.S. 159-31 when designating official depositories and verifying that deposits are properly secured. The County, the Hospital, and the Tourism Authority do not have formal policies regarding custodial credit risk for deposits.

At June 30, 2020 the County's deposits had a carrying amount of \$31,088,930 and a bank balance of \$32,644,362. Of the carrying amount \$3,785 was cash on hand. Of the bank balance, \$1,000,000 was covered by federal depository insurance; the remaining \$31,644,362 was covered by collateral held under the Pooling Method.

At June 30, 2020, the Tourism Authority's deposits had a carrying amount of \$412,401 and a bank balance of \$412,401. Of the bank balance, \$250,000 is covered by federal depository insurance. The remaining \$162,401 is collateralized under the pooling method.

At September 30, 2019, the Hospital's deposits had a carrying amount of \$5,099,049 and a bank balance of \$5,112,634. Of the carrying amount, \$6,065 was cash on hand. Of the bank balance, \$898,072 was covered by federal depository insurance.

2. Investments

At June 30, 2020, the County had the following investments and maturities.

<u>Investment Type</u>	<u>Valuation</u>	Fair Value		Less Than 1		<u>1 - 5 Years</u>		ver 5 Years
	Measurement			Year				
	Method							
U.S. Government Agencies	FairValue-	\$ 6,395,651	\$	9,641	\$	4,451,208	\$	1,934,802
	Level I							
Ameritrade - Deposit Account	Cost	56,492		N/A		N/A		N/A
Commercial Paper	FairValue-	998,084		-		748,202		-
	Level II							
NC Capital Management Trust -	FairValue-	20,109,256		N/A		N/A		N/A
Government Portfolio	Level I							
NC Capital Management Trust - Term	FairValue-	5,338,345		N/A		N/A		N/A
Portfolio *	Level I							
Interest Receivable	FairValue-	3,881		3,881		-		-
	Level I							
TOTAL		\$ 32,901,709	\$	9,641	\$	5,199,410	\$	1,934,802

For the Year Ended June 30, 2020

* As of June 30, 2020, the NCCMT Term Portfolio has a duration of .15 years. Because of the NCCMT Government and Term Portfolios have a weighted average maturity of less than 90 days, they are presented as an investment with a maturity of less than 6 months. The NCCMT Government Portfolio has an AAAm rating from S&P. The NCCMT Term Portfolio has no rating.

All investments are measured using the market approach: using prices and other relevant information generated by market transactions involving identical or comparable assets or a group of assets.

Level of fair value hierarchy: Level 1: Debt securities valued using directly observable, quoted prices (unadjusted) in active markets for identical assets. Level 2: debt securities are valued using a matrix pricing technique. Matrix pricing is used to value securities based on the securities' relationship to benchmark quoted prices.

Interest Rate Risk. As a means of limiting its exposure to fair value losses arising from rising interest rates, the County's investment policy limits at least half of the County's investment portfolio to maturities of less than 12 months. Also, the County's investment policy requires purchases of securities to be laddered with staggered maturity dates and limits all securities to a final maturity of no more than three years.

Credit Risk. The County limits investments to the provisions of G.S. 159-30 and restricts the purchase of securities to the highest possible ratings whenever particular types of securities are rated. State law limits investments in commercial paper to the top rating issued by nationally recognized statistical rating organizations (NRSROs). The County's investments in the NC Capital Management Trust Cash Portfolio carried a credit rating of AAAm by Standard & Poor's as of June 30, 2020. The County's investment in the NC Capital Management Trust Term Portfolio is unrated. The Term Portfolio is authorized to invest in obligations of the US government and agencies, and in high grade money market instruments as permitted under North Carolina General Statutes 159-30 as amended.

Custodial Credit Risk. Custodial credit risk is the risk that in the event of the failure of the counterparty, the County will not be able to recover the value of its investments or collateral securities that are in the possession of an outside party. The County has no policy on custodial credit risk.

Concentration of Credit Risk. The County places no limit on the amount that the County may invest in any one issuer.

At September 30, 2019, the Hospital's investments consisted of the following:

	Fair Value]	Less Than	1	- 5 Years	0	ver 5 Years
Investment Type			One Year				
Designated as funded depreciation:							
Cash and short-term investments	\$ 574,188	\$	574,188	\$	-	\$	-
U.S. Treasury obligations and agency obligations	25,802,534		-		1,676,592		24,125,942
Pooled investment funds	10,359,818		10,359,818		-		-
Interest receivable	129,978		129,978		-		-
	\$ 36,866,518	\$	11,063,984	\$	1,676,592	\$	24,125,942
Debt service funds held by Trustee: Cash and short-term investments	\$ 2,346,426	\$	2,346,426	\$	<u>-</u>	\$	
Restricted by donors or grantors for specific purposes: Cash and short-term investments	\$ 1,088,605	\$	1,088,605	\$	_	\$	<u>-</u>
Held by agent for workers' compensation: Cash and short-term investments	\$ 12,626	\$	12,626	\$	<u>-</u>	\$	

	Fair Value Measurement Using											
Investment Type		air Value @ 9/30/19	M	noted Prices in Active Iarkets for Identical ssets (Level 1)	Significant Other Observable Inputs (Level 2)	Significant Unobservable Inputs (Level 3)						
Investments by fair value level:												
Cash and short-term investments	\$	4,151,823	\$	4,151,823	\$ -	\$ -						
Government-sponsored enterprise bonds Government-sponsored enterprise collateralized		25,299,232		-	25,299,232	-						
mortgage obligations		503,302		_	503,302	_						
Total Investments by level		29,954,357	\$	4,151,823	\$ 25,802,534	\$ -						
Investments measured at the net asset value (NAV):												
Equity Funds: Alternative index fund		10,359,818	_									
Total investments at fair value	\$	40,314,175	=									

3 . Property Tax - Use-Value Assessment on Certain Lands

In accordance with the general statutes, agriculture, horticulture, and forest land may be taxed by the County at the present-use value as opposed to market value. When the property loses its eligibility for use-value taxation, the property tax is recomputed at market value for the current year and the three preceding fiscal years, along with the accrued interest from the original due date. This tax is immediately due and payable. The following are property taxes that could become due if present use-value eligibility is lost. These amounts have not been recorded in the financial statements.

Year			
Levied	Tax	Interest	Total
2017	\$ 1,352,446	\$ 233,296	\$ 1,585,742
2018	1,335,332	153,563	1,488,895
2019	1,307,507	75,182	1,382,689
Total	\$ 3,995,285	\$ 462,041	\$ 4,457,325

4. Receivables

Receivables at the government-wide level at June 30, 2020, were as follows:

				Taxes and				Due From	
			Re	lated Accrued		Special		Other	
		Accounts		Interest	As	ssessments	G	overnments	Total
Governmental Activities:									
General	\$	262,815	\$	2,692,837	\$	-	\$	4,320,026	\$ 7,275,678
Other Governmental		199,938		306,771		-		798,000	1,304,709
Total Receivables	\$	462,753	\$	2,999,608	\$	-	\$	5,118,026	\$ 8,580,387
Allowance for Doubtful Accts.		-		(1,987,000)		-		-	(1,987,000)
Total Gov't Activities	\$	462,753	\$	1,012,608	\$	-	\$	5,118,026	\$ 6,593,387
	_					·	_		

4. Receivables (continued)

			Taxes and			D	ue From	
		Rel	lated Accrued		Special		Other	
	 Accounts		Interest	A	ssessments	Go	vernments	Total
Business-type Activities:								
Solid Waste	\$ 221,932	\$	2,494,176	\$	-	\$	-	\$ 2,716,108
Water District I	190,809		-		-		2,592	193,401
Water District II	324,432		18,893		-		6,064	349,390
Water District III	120,411		10,970		-		-	131,381
Water District IV	285,068		-		-		11,785	296,853
Water District V	477,003		-		-		1,009	478,012
Section 8 Housing	 -		-		-		665	665
Total Receivables	\$ 1,619,655	\$	2,524,039	\$	-	\$	22,115	\$ 4,165,810
Allowance for Doubtful Accts.	(575,059)		(1,712,159)		_		-	(2,287,219)
Total Business-type	\$ 1,044,596	\$	811,880	\$	-	\$	22,115	\$ 1,878,591

The due from other governments that is owed to the County consists of the following:

Governmental Activities:	
Local Option Sales Tax	\$ 2,946,212
Sales and Use Tax	153,796
Video Programming Refund	26,797
NCVTS	343,730
Various Grants	 1,647,491
Total	\$ 5,118,026
Business-Type Activities:	
Sales and Use Tax	\$ 22,115
Total	\$ 22,115

The Hospital's accounts receivable are presented net of the allowance for uncollectible accounts of \$16,389,000.

5. Capital Assets

Capital asset activity for the year ended June 30, 2020, were as follows:

Governmental Activities:	Beginning			Ending
	Balances	Increases	Decreases	Balances
Capital assets not being depreciated:				
Land	\$ 1,261,321	\$ -	\$ -	\$ 1,261,321
Construction in Progress	 8,588,539	9,525,038	(4,188,834)	13,924,743
Total capital assets not being depreciated	9,849,860	9,525,038	(4,188,834)	15,186,064
Other capital assets:				
Buildings & Improvements	41,795,465	4,179,886	-	45,975,351
Vehicles	7,060,666	1,046,532	-	8,107,198
Other	 4,544,424	364,042	-	4,908,466
Total other capital assets at historical cost	53,400,555	5,590,460	-	58,991,015
Less accumulated depreciation for:				
Buildings & Improvements	17,256,532	1,667,623	-	18,924,155
Vehicles	5,583,384	524,492	-	6,107,876
Other	 3,654,257	218,432	-	3,872,689
Total other capital assets at historical cost	26,494,173	2,410,547	-	28,904,720
Other capital assets, net	26,906,382	3,179,913	-	30,086,295
Governmental activities capital assets, net	\$ 36,756,242	\$ 12,704,951	\$ (4,188,834)	\$ 45,272,359

Total accumulated depreciation

Total Water District capital assets, net

Depreciation expense was charged to functions of the primary government as follows:

Depreciation expense was charged to functions of the	ı	, 6					
Governmental Activities			Ф	604.260			
General government Public Safety			\$	684,269 920,307			
Human Services				40,719			
Economic and Physical Development				638,234			
Transportation				104,594			
Cultural and Recreational				22,424			
Cultural and Recreational			\$	2,410,547	•		
Business-type activities:					•		
<u> </u>		Beginning					Ending
		Balances		Increases	Decreases		Balances
Solid Waste Fund							
Capital assets not being depreciated:							
Land	\$	488,139	\$	-	\$ -	\$	488,139
Construction in Progress		-		91,697	-		91,697
Total capital assets not being depreciated		488,139		91,697	-		579,836
Other capital assets:							
Landfill Gas Collection System		1,001,309		-	-		1,001,309
Buildings		277,574		-	-		277,574
Automobiles		525,473		-	-		525,473
Tools & Machinery		11,500		-	-		11,500
Heavy Equipment		210,782		7,196	-		217,978
Other		102,254		-	-		102,254
Total other capital assets		2,128,892		7,196	-		2,136,088
Less accumulated depreciation for:							
Landfill Gas Collection System		125,268		25,033	-		150,301
Buildings		195,459		5,149	-		200,608
Automobiles		255,505		23,754	-		279,259
Tools & Machinery		11,500		-	-		11,500
Heavy Equipment		91,945		13,531	-		105,476
Other		102,254		-	_		102,254
Total accumulated depreciation		781,931		67,467	_		849,398
Total Solid Waste capital assets, net	\$	1,835,100	\$	31,426	\$ -	\$	1,866,526
		Beginning					Ending
		Balances		Increases	Decreases		Balances
Water District I		Balances		mercases	Decreases		Balances
Capital assets not being depreciated:							
Land	\$	_	\$	_	\$ -	\$	_
Construction in Process	•	_	•	25,931	_	•	25,931
Total capital assets not being depreciated:		-		25,931	-		25,931
Other capital assets:							
Distribution System & Other		3,861,931		-	-		3,861,931
Automobiles		93,003		10,795	-		103,798
Total other capital assets		3,954,934		10,795	-		3,965,729
Less accumulated depreciation for:							
Distribution System		2,078,392		96,528	-		2,174,920
Automobiles		80,608		7,079	<u> </u>		87,687
Total accomplated dominalation		2 150 000		102 607	-		2 262 607

2,159,000

1,795,934

103,607

(66,881) \$

2,262,607

1,729,053

	Beginning Balances		Increases	Decreases	Ending Balances
Water District II	Darances		mereases	Beereases	Darances
Capital assets not being depreciated:					
Land	\$	- \$	_	\$ -	\$ -
Construction in Progress	240,016	5	45,539	-	285,555
Total capital assets not being depreciated	240,016	5	45,539	-	285,555
Other capital assets					
Office Equipment	13,239)	_	_	13,239
Distribution System	12,149,386		_	_	12,149,386
Heavy Equipment	32,024		_	_	32,024
Automobiles	139,337		15,488	_	154,825
Other	58,92		<u>-</u>	_	58,921
Total other capital assets	12,392,907		15,488	-	12,408,395
Less accumulated depreciation for:					
Office Equipment	13,239)	_	_	13,239
Distribution System	6,152,688		485,975	_	6,638,663
Heavy Equipment	32,023		<u>-</u>	_	32,023
Automobiles	111,574		9,091	_	120,665
Other	55,245		408	_	55,653
Total accumulated depreciation	6,364,769		495,474	_	6,860,243
Total Water District II Capital Assets, net	\$ 6,268,154		(434,447)	\$ -	\$ 5,833,707
	Beginning Balances		Increases	Decreases	Ending Balances
Water District III					
Capital assets not being depreciated:					
Construction in Progress	\$	- \$	25,931	\$ -	\$ 25,931
Total capital assets not being depreciated		-	25,931	-	25,931
Other capital assets:					
Office Equipment					
Distribution System		-	-	-	-
	7,018,971		-	-	7,018,971
Heavy Equipment	4,569)	- - -	- - -	4,569
Heavy Equipment Automobiles	4,569 60,909))	9,387	- - -	4,569 70,296
Heavy Equipment Automobiles Other	4,569 60,909 6,179)))	<u>-</u>	- - - -	4,569 70,296 6,179
Heavy Equipment Automobiles	4,569 60,909)))	9,387	- - - - -	4,569 70,296
Heavy Equipment Automobiles Other	4,569 60,909 6,179)))	<u>-</u>	- - - - -	4,569 70,296 6,179
Heavy Equipment Automobiles Other Total other capital assets	4,569 60,909 6,179 7,090,628))) 3	<u>-</u>	- - - - -	4,569 70,296 6,179
Heavy Equipment Automobiles Other Total other capital assets Less accumulated depreciation for:	4,569 60,909 6,179))) 3	<u>-</u>	- - - - - -	4,569 70,296 6,179
Heavy Equipment Automobiles Other Total other capital assets Less accumulated depreciation for: Office Equipment	4,569 60,909 6,179 7,090,628))) }	9,387	- - - - - - -	4,569 70,296 6,179 7,100,015
Heavy Equipment Automobiles Other Total other capital assets Less accumulated depreciation for: Office Equipment Distribution System	4,569 60,909 6,179 7,090,628 2,630,609)) 3 -)	9,387	- - - - - - - - -	4,569 70,296 6,179 7,100,015
Heavy Equipment Automobiles Other Total other capital assets Less accumulated depreciation for: Office Equipment Distribution System Heavy Equipment	4,569 60,909 6,179 7,090,628 2,630,609 4,569))) 3	9,387	- - - - - - - - -	4,569 70,296 6,179 7,100,015
Heavy Equipment Automobiles Other Total other capital assets Less accumulated depreciation for: Office Equipment Distribution System Heavy Equipment Automobiles	4,569 60,909 6,179 7,090,628 2,630,609 4,569 40,832))) 3	9,387	- - - - - - - - -	4,569 70,296 6,179 7,100,015 - 2,829,824 4,569 47,440

		Beginning					Ending
		Balances		Increases	Decreases		Balances
Water District IV							
Capital assets not being depreciated:							
Construction In Progress	\$	110,500	\$	1,568,603	\$ -	\$	1,679,103
Land		125,300		-	-		125,300
Total capital assets not being depreciated		235,800		1,568,603			1,804,403
Other capital assets:							
Distribution System & Other		12 651 964					12 651 964
Automobiles		13,651,864 101,607		7,040	-		13,651,864 108,647
Automobiles Heavy Equipment		52,177		7,040	-		52,177
Other				-	-		
Total other capital assets		6,816		7,040			6,816
Total other capital assets		13,612,404		7,040			15,819,304
Less accumulated depreciation for:							
Distribution System & Other		2,795,409		370,504	_		3,165,913
Automobiles		82,310		7,955	_		90,265
Heavy Equipment		52,177		7,755			52,177
Other		5,146		186			5,332
Total accumulated depreciation		2,935,042		378,645			3,313,687
Total Water District IV capital assets, net	\$	11,113,222	\$	1,196,998	\$ -	\$	12,310,220
Total Water District IV capital assets, net	Ψ	11,113,222	Ψ	1,170,770	Ψ	Ψ	12,310,220
		Beginning					Ending
		Balances		Increases	Decreases		Balances
Water District V							
Capital assets not being depreciated:							
Construction in Progress	\$	1,331,334	\$	120,010	\$ -	\$	1,451,344
Total capital assets not being depreciated	-	1,331,334		120,010	_		1,451,344
				·			
Other capital assets:							
Distribution System & Other		8,651,195		-	-		8,651,195
Automobiles		34,547		4,224	-		38,771
Heavy Equipment		942		-	-		942
Other		3,908		-	-		3,908
Total other capital assets		8,690,592		4,224	-		8,694,816
							_
Less accumulated depreciation for:							
Distribution System & Other		2,096,938		216,280	-		2,313,218
Automobiles		21,278		4,215	-		25,493
Heavy Equipment		941		-	-		941
Other		2,794		124	-		2,918
Total accumulated depreciation		2,121,951		220,619	-		2,342,570
Total Water District V capital assets, net	\$	7,899,975	\$	(96,385)	\$ -	\$	7,803,590
0.4.077		ъ					
Section 8 Housing		Beginning		-	ъ		Ending
		Balances		Increases	Decreases		Balances
Other capital assets:	ф	22.552	Ф	10.001	Φ.	ф	12 102
Structure and Equipment	\$	23,572	\$	18,921	\$ -	\$	42,493
Total other capital assets		23,572		18,921	-		42,493
Less accumulated depreciation for:							
Structure and Equipment		23,572		2,838			26,410
Total accumulated depreciation		23,572		2,838	<u>-</u>		26,410
Total Section 8 Housing Capital Assets, net	\$		\$	16,083	\$ -	\$	
Total Section o Housing Capital Assets, liet	<u> </u>		Φ	10,003	ψ -	Φ	16,083
Business-type activities capital assets, net	\$	33,323,052				\$	33,799,093
71		,,	•			Ť	, , 0 - 0

Construction Commitments

The government has active construction projects as of June 30, 2020. The projects include the airport projects and water improvement projects. At June 30, 2020, the government's commitments with contractors are as follows:

Project		Spent-to-date	Remaining commitment
Viper Radio and Paging System Project- Fund 55	\$	3,412,191	\$ 1,594,930
Whiteville City School Capital Project - Fund 42		6,424,226	15,568,696
Water District II Capital Project - Fund 35		25,931	32,069
Water District III Capital Project Fund 43		25,931	32,069
Water District I Capital Project - fund 45		25,931	32,069
Water District V Capital Project - Fund 47		25,931	32,069
Water District IV Capital Project - Fund 52		37,557	-
Columbus County Schools Capital Projects-Fund 82		1,944,601	55,449,477
Airport Improvements- Fund 51		205,610	188,032
Old Dock Water and Sewer project Fund 36		1,425,412	1,768,874
Logistics Park Water and Sewer Project Fund 24		1,641,547	586,755
Solid Waste Transfer Station Project- Fund 39		91,697	997,198
Helena Chemical Water Line Extension Project- Fund 87	'	259,624	875,538
Courthouse Renovation Project- Fund 49		317,551	<u>-</u>
Total	\$	15,863,740	\$ 77,157,776

Discretely presented component unit

Activity for Columbus Regional Healthcare System for the year ended September 30, 2019 was as follows:

	Beginning		Transfes/		Ending	
		Balances	Increases]	Retirements	Balances
Land	\$	1,346,923	\$ -	\$	-	\$ 1,346,923
Land improvements		462,655	-		-	462,655
Buildings and fixed equipment		48,701,625	481,149		(178, 134)	49,004,640
Equipment		68,687,683	1,982,847		14,296,752	84,967,282
Construction in progress		3,692,586	10,857,598		(14,306,575)	243,609
Totals at historical cost	\$	122,891,472	\$ 13,321,594	\$	(187,957)	\$ 136,025,109
Less accumulated depreciation for:						
Land improvements	\$	289,956	\$ 24,636	\$	-	\$ 314,592
Buildings and fixed equipment		25,988,621	1,442,913		(89,174)	27,342,360
Equipment		51,506,043	5,530,318		(19,311)	57,017,050
Total accumulated depreciation	\$	77,784,620	\$ 6,997,867	\$	(108,485)	\$ 84,674,002
Capital assets, net	\$	45,106,852	\$ 20,319,461	\$	(296,442)	\$ 51,351,107

B. Liabilities

1. Payables

Payables at the government-wide level at June 30, 2020, were as follows:

	Salaries and					
		Vendors]	Benefits		Total
Governmental Activities:						
General	\$	1,881,049	\$	72,157	\$	1,953,206
Other Governmental		574,074		-		574,074
Total Governmental Activities	\$	2,455,123	\$	72,157	\$	2,527,280
Business-Type Activities						
Solid Waste	\$	388,472	\$	-	\$	388,472
Water District I		24,126		-		24,126
Water District II		35,859		-		35,859
Water District III		20,992		-		20,992
Water District IV		365,629		-		365,629
Water District V		10,910		-		10,910
Section 8 Housing		11,994		-		11,994
Total Business-Type Activities	\$	857,982	\$	-	\$	857,982

2. Pension Plan Obligations

a. Local Governmental Employees' Retirement System

Plan Description. The County is a participating employer in the statewide Local Governmental Employees' Retirement System (LGERS), a cost-sharing multiple-employer defined benefit pension plan administered by the State of North Carolina. LGERS membership is comprised of general employees and local law enforcement officers (LEOs) of participating local governmental entities. Article 3 of G.S. Chapter 128 assigns the authority to establish and amend benefit provisions to the North Carolina General Assembly. Management of the plan is vested in the LGERS Board of Trustees, which consists of 13 members – nine appointed by the Governor, one appointed by the state Senate, one appointed by the state House of Representatives, and the State Treasurer and State Superintendent, who serve as ex-officio members. The Local Governmental Employees' Retirement System is included in the Comprehensive Annual Financial Report (CAFR) for the State of North Carolina. The State's CAFR includes financial statements and required supplementary information for LGERS. That report may be obtained by writing to the Office of the State Controller, 1410 Mail Service Center, Raleigh, North Carolina 27699-1410, by calling (919) 981-5454, or at www.osc.nc.gov.

Benefits Provided. LGERS provides retirement and survivor benefits. Retirement benefits are determined as 1.85% of the member's average final compensation times the member's years of creditable service. A member's average final compensation is calculated as the average of a member's four highest consecutive years of compensation. Plan members are eligible to retire with full retirement benefits at age 65 with five years of creditable service, at age 60 with 25 years of creditable service, or at any age with 30 years of creditable service. Plan members are eligible to retire with partial retirement benefits at age 50 with 20 years of creditable service or at age 60 with five years of creditable service (age 55 for firefighters). Survivor benefits are available to eligible beneficiaries of members who die while in active service or within 180 days of their last day of service and who have either completed 20 years of creditable service regardless of age (15 years of creditable service for firefighters and rescue squad members who are killed in the line of duty) or have completed five years of service and have reached age 60. Eligible beneficiaries may elect to receive a monthly Survivor's Alternate Benefit for life or a return of the member's contributions. The plan does not provide for automatic postretirement benefit increases. Increases are contingent upon actuarial gains of the plan.

LGERS plan members who are LEOs are eligible to retire with full retirement benefits at age 55 with five years of creditable service as an officer, or at any age with 30 years of creditable service. LEO plan members are eligible to retire with partial retirement benefits at age 50 with 15 years of creditable service as an officer. Survivor benefits are available to eligible beneficiaries of LEO members who die while in active service or within 180 days of their last day of service and who also have either completed 20 years of creditable service regardless of age, or have completed 15 years of service as a LEO and have reached age 50, or have completed five years of creditable service as a LEO and have reached age 55, or have completed 15 years of creditable service as a LEO if killed in the line of duty. Eligible beneficiaries may elect to receive a monthly Survivor's Alternate Benefit for life or a return of the member's contributions.

Contributions. Contribution provisions are established by General Statute 128-30 and may be amended only by the North Carolina General Assembly. County employees are required to contribute 6% of their compensation. Employer contributions are actuarially determined and set annually by the LGERS Board of Trustees. The County's contractually required contribution rate for the year ended June 30, 2020, was 9.70% of compensation for law enforcement officers and 8.95% for general employees and firefighters, actuarially determined as an amount that, when combined with employee contributions, is expected to finance the costs of benefits earned by employees during the year. Contributions to the pension plan from the County were \$1,766,229 for the year ended June 30, 2020.

Refunds of Contributions – County employees who have terminated service as a contributing member of LGERS, may file an application for a refund of their contributions. By state law, refunds to members with at least five years of service include 4% interest. State law requires a 60 day waiting period after service termination before the refund may be paid. The acceptance of a refund payment cancels the individual's right to employer contributions or any other benefit provided by

Pension Liabilities, Pension Expense, and Deferred Outflows of Resources and Deferred Inflows of Resources Related to Pensions

At June 30, 2020, the County reported a liability of \$7,193,249 for its proportionate share of the net pension liability. The net pension liability was measured as of June 30, 2019. The total pension liability used to calculate the net pension liability was determined by an actuarial valuation as of December 31, 2018. The total pension liability was then rolled forward to the measurement date of June 30, 2019 utilizing update procedures incorporating the actuarial assumptions. The County's proportion of the net pension asset was based on a projection of the County's long-term share of future payroll covered by the pension plan, relative to the projected future payroll covered by the pension plan of all participating LGERS employers, actuarially determined. At June 30, 2020, the County's proportion was 0.2634% (measured as of June 30, 2019), which was an increase of 0.0153% from its proportion as of June 30, 2019 (measured as of June 30, 2018).

For the year ended June 30, 2020, the County recognized pension expense of \$3,263,682. At June 30, 2020, the County reported deferred outflows of resources and deferred inflows of resources related to pensions from the following sources:

		Deferred		Deferred
	C	outflows of	I	nflows of
]	Resources	F	Resources
Differences between expected and actual experience	\$	1,231,666	\$	-
Changes of assumptions		1,172,380		-
Net difference between projected and actual earnings on pension plan		175,453		-
investments				
Changes in proportion and differences between County Contributions and		226,873		40,702
County contributions subsequent to the measurement date		1,766,229		
Total	\$	4,572,601	\$	40,702
·				

\$1,766,229 reported as deferred outflows of resources related to pensions resulting from County contributions subsequent to the measurement date will be recognized as an increase of the net pension liability in the year ended June 30, 2021. Other amounts reported as deferred inflows of resources related to pensions will be recognized in pension expense as follows:

For the Year Ended June 30, 2020

Vear	Ended	Inne	30.
i cai	Tyliu cu	June	211.

2021	\$ 1,331,047
2022	442,787
2023	738,152
2024	253,684
2025	-
Thereafter	-
Total	\$ 2,765,670

At September 30, 2018, the Hospital reported a net pension asset of approximately \$5,279,000. The net pension asset was measured as of October 1, 2018. The total pension liability used to calculate the net pension asset was determined by an actuarial valuation as of October 1, 2018. The most recent annual actuarial valuation reports are as of October 1, 2018. The net pension liability of the defined benefit pension plan was therefore determined based on the October 1, 2018 actuarial valuations, using membership data as of October 1, 2018, projected forward to the end of the fiscal year, and financial information of the pension funds as of October 1, 2018, using generally accepted actuarial procedures. Information included in the following schedules is based on the certification provided by the System's consulting actuary, Transamerica Retirement Solutions.

For the year ended September 30, 2019, the System recognized a pension benefit of approximately \$489,000. At September 30, 2019, the Hospital reported deferred outflows of resources and deferred inflows of resources related to pensions from the following sources:

	De	ferred		Deferred
	Outf	lows of	I	nflows of
	Resources Reso		Resources	
Differences in assumptions	\$	44,103	\$	195,703
Difference between expected and actual experience		27,839		252,766
Difference between expected and actual return on plan assets		-		579,827
Total	\$	71,942	\$	1,028,296

Amounts reported as deferred outflows and deferred inflows of resources related to pensions will be recognized in pension expense as follows:

Year Ended June 30:

cui Enaca sunc co.	
2020	\$ (202,622)
2021	(498,996)
2022	(269,564)
2023	 14,828
Total	\$ (956,354)

Actuarial Assumptions. The total pension liability in the December 31, 2018 actuarial valuation was determined using the following actuarial assumptions, applied to all periods included in the measurement:

Inflation 3.0 Percent Salary Increases 3.50 percent

Investment Rate of Return 7.00 percent, net of pension plan investment expense, including inflation

The plan actuary currently uses mortality rates based on the RP-2014 Total Data Set for Healthy Annuitants Mortality Table that vary by age, gender, employee group (i.e. general, law enforcement) and health status (i.e. disabled and healthy). The current mortality rates are based on published tables and based on studies that cover significant portions of the U.S. population. The healthy mortality rates also contain a provision to reflect future mortality improvements.

The actuarial assumptions used in the December 31, 2018 valuation were based on the results of an actuarial experience study as of December 31, 2014.

Future ad hoc COLA amounts are not considered to be substantively automatic and are therefore not included in the measurement.

The projected long-term investment returns and inflation assumptions are developed through review of current and historical capital markets data, sell-side investment research, consultant whitepapers, and historical performance of investment strategies. Fixed income return projections reflect current yields across the U.S. Treasury yield curve and market expectations of forward yields projected and interpolated for multiple tenors and over multiple year horizons. Global public equity return projections are established through analysis of the equity risk premium and the fixed income return projections. Other asset categories and strategies' return projections reflect the foregoing and historical data analysis. These projections are combined to produce the long-term expected rate of return by weighting the expected future real rates of return by the target asset allocation percentage and by adding expected inflation. The target allocation and best estimates of arithmetic real rates of return for each major asset class as of June 30, 2020 are summarized in the following table:

		Long-Term Expected Real
Asset Class	Target Allocation	Rate of Return
Fixed Income	29%	1.4%
Global Equity	42%	5.3%
Real Estate	8%	4.3%
Alternatives	8%	8.9%
Credit	7%	6.0%
Inflation Protection	6%	4.0%
	100%	

The information above is based on 30 year expectations developed with the consulting actuary for the 2019 asset, liability, and investment policy study for the North Carolina Retirement Systems, including LGERS. The long-term nominal rates of return underlying the real rates of return are arithmetic annualized figures. The real rates of return are calculated from nominal rates by multiplicatively subtracting a long-term inflation assumption of 3.05%. All rates of return and inflation are annualized.

Discount rate. The discount rate used to measure the total pension liability was 7.00%. The projection of cash flows used to determine the discount rate assumed that contributions from plan members will be made at the current contribution rate and that contributions from employers will be made at statutorily required rates, actuarially determined. Based on these assumptions, the pension plan's fiduciary net position was projected to be available to make all projected future benefit payments of the current plan members. Therefore, the long-term expected rate of return on pension plan investments was applied to all periods of projected benefit payments to determine the total pension liability.

Sensitivity of the County's proportionate share of the net pension asset to changes in the discount rate. The following presents the County's proportionate share of the net pension asset calculated using the discount rate of 7.00 percent, as well as what the County's proportionate share of the net pension asset or net pension liability would be if it were calculated using a discount rate that is 1-percentage-point lower (6.00 percent) or 1-percentage-point higher (8.00 percent) than the current

	1%	Discount	1%
	Decrease	Rate	Increase
	(6.00%)	<u>(7.00%)</u>	(8.00%)
County's proportionate share of the net pension liability (asset)	\$ 16,452,275	\$ 7,193,249	\$ (502,878)

Hospital's Sensitivity of the Total Pension Liability and the Net Pension Liability (Asset) to changes in interest rate

	1%	Discount	1%
	Decrease	Rate	Increase
	<u>(6.50%)</u>	<u>(7.50%)</u>	(8.50%)
Total Pension Liability	\$ 20,583,716	\$ 18,485,758	\$ 16,735,043
Net Fiduciary Position	(23,764,526)	(23,764,526)	(23,764,526)
Total pension liability (asset)	\$ (3,180,810)	\$ (5,278,768)	\$ (7,029,483)
Funded %	115.45%	128.56%	142.00%

Pension plan fiduciary net position. Detailed information about the pension plan's fiduciary net position is available in the separately issued Comprehensive Annual Financial Report (CAFR) for the State of North Carolina.

For the Year Ended June 30, 2020

b. <u>Law Enforcement Officers' Special Separation Allowance</u>

1 Plan Description

Columbus County administers a public employee retirement system (the *Separation Allowance*), a single-employer defined benefit pension plan that provides retirement benefits to the County's qualified sworn law enforcement officers under the age of 62 who have completed at least 30 years of creditable service or have attained 55 years of age and have completed 5 or more years of creditable service. The Separation allowance is equal to 0.85% of the annual equivalent of the base rate of compensation most recently applicable to the officer for each year of creditable service. The retirement benefits are not subject to any increases in salary or retirement allowances that may be authorized by the General Assembly. Article 12D of G.S. Chapter 143 assigns the authority to establish and amend benefit provisions to the North Carolina General Assembly.

All full-time County law enforcement officers are covered by the Separation Allowance. At December 31, 2018, the Separation Allowance's membership consisted of:

Retirees receiving benefits	5
Terminated plan members entitled	
to but not yet receiving benefits	0
Active plan members	78
Total	83

A separate report was not issued for the plan.

Summary of Significant Accounting Policies:

Basis of Accounting

The County has chosen to fund the Separation Allowance on a pay as you go basis. Pension expenditures are made from the General Fund, which is maintained on the modified accrual basis of accounting. Benefits are recognized when due and payable in accordance with the terms of the plan.

The Separation Allowance has no assets accumulated in a trust that meets the criteria which are outlined in GASB Statement 73.

Actuarial Assumptions

The entry age actuarial cost method was used in the December 31, 2018 valuation. The total pension liability was determined using the following actuarial assumptions, applied to all periods included in the measurement.

Inflation 2.50 percent

Salary increases 3.50 to 7.35 percent including inflation and productivity factor

Discount rate 3.26 percent

The discount rate is based on the yield of the S&P Municipal Bond 20 Year High Grade Rate Index as of June 30, 2019.

The actuarial assumptions used in the December 31, 2018 valuation were based on the results of an experience study completed by the Actuary for the Local Government Employees' Retirement System for the five-year period ending December 31, 2014.

Mortality Rate

Deaths After Retirement (Healthy): RP-2014 Healthy Annuitant base rates projected to 2015 using MP-2015, projected forward generationally from 2015 using MP-2015. Rates are adjusted by 104% for males and 100% for females.

Deaths Before Retirement: RP-2014 Employee base rates projected to 2015 using MP-2015, projected forward generationally from 2015 using MP-2015.

Deaths After Retirement (Beneficiary): RP-2014 Healthy Annuitant base rates projected to 2015 using MP-2015, projected forward generationally from 2015 using MP-2015. Rates are adjusted by 123% for males and females.

Deaths After Retirement (Disabled): RP-2014 Disabled Retiree base rates projected to 2015 using MP-2015, projected forward generationally from 2015 using MP-2015. Rates are adjusted by 103% for males and 99% for females.

Contributions

The County is required by article 12D of G.S. Chapter 143 to provide these retirement benefits and has chosen to fund the benefit payments on a pay as you go basis through appropriations made in the General Fund operating budget. There were no contributions by employees. The County's obligation to contribute to this plan is established and may be amended by the North Carolina General Assembly. Administrative costs of the Separation Allowance are financed through investment earnings. The County paid \$51,534 as benefits came due for the reporting period.

Pension Liabilities, Pension Expense, and Deferred Outflows of Resources and Deferred Inflows of Resources Related to Pensions

At June 30, 2020, the County reported a total pension liability of \$1,564,850. The total pension liability was measured as of December 31, 2019 based on a December 31, 2018 actuarial valuation. The total pension liability was rolled forward to December 31, 2019 utilizing update procedures incorporating the actuarial assumptions. For the year ended June 30, 2020, the County recognized pension expense of \$93,930.

	Deferred	Deferred
	Outflows of	Inflows of
	Resources	Resources
Differences between expected and actual experience	\$ 31,906	\$ 110,714
Changes of assumptions	99,582	57,530
County benefit payments and plan administrative expense made		
subsequent to the measurment date	30,509	-
Total	\$ 161,997	\$ 168,244

The County paid \$30,509 in benefit payments subsequent to the measurement date that are reported as deferred outflows of resources related to pensions which will be recognized as a decrease of the total pension liability in the year ended June 30, 2021. Other amounts reported as deferred inflows of resources related to pensions will be recognized in pension expense as follows:

Year ended June 30:	
2021	\$ (14,203)
2022	(14,203)
2023	(11,329)
2024	(11,646)
2025	12,061
Thereafter	2,564

Sensitivity of the County's total pension liability to changes in the discount rate. The following presents the County's total pension liability calculated using the discount rate of 3.26%, as well as what the County's total pension liability would be if it were calculated using a discount rate that is 1-percentage point lower (2.26%) and 1-percentage point higher (4.26%) than the current rate:

	1% Decrease	Discount Rate	1% Increase
	(2.26%)	(3.26%)	(4.26%)
Total pension liability	\$ 1,719,582	\$ 1,564,850	\$ 1,424,566

Schedule of Changes in Total Pension Liability Law Enforcment Officers' Special Separation Allowance

	2020
Beginning balance	\$ 1,387,511
Service Cost	86,268
Interest on the total pension liability	49,567
Changes of benefit terms	-
Differences between expected and actual experience	38,077
Changes in assumptions or other inputs	54,961
Benefit payments	(51,534)
Other changes	-
Ending balance of the total pension liability	\$ 1,564,850

Changes of assumptions. Changes of assumptions and other inputs reflect a change in the discount rate from 3.64% at June 30, 2018 (measurement date) to 3.26% at June 30, 2019 (measurement date).

Changes in Benefit Terms. Reported compensation adjusted to reflect the assumed rate of pay as of the valuation date.

The plan currently uses mortality tables that vary by age, and health status (i.e. disabled and healthy). The current mortality rates are based on published tables and based on studies that cover significant portions of the U.S. population. The healthy mortality rates also contain a provision to reflect future mortality improvements.

The actuarial assumptions used in the December 31, 2018 valuation were based on the results of an actuarial experience study as of December 31, 2014.

c. Supplemental Retirement Income Plan for Law Enforcement Officers

<u>Plan Description</u> - The County contributes to the Supplemental Retirement Income Plan (Plan), a defined contribution pension plan administered by the Department of the State Treasurer and a Board of Trustees. The plan provides retirement benefits to law enforcement officers employed by the County. Article 5 of G.S. Chapter 135 assigns the authority to establish and amend benefit provisions to the North Carolina General Assembly. The Supplemental Retirement Income Plan for Law Enforcement Officers is included in the Comprehensive Annual Financial Report (CAFR) for the State of North Carolina. The State's CAFR includes the pension trust fund financial statements for the Internal Revenue Code Section 401(k) plan that includes the Supplemental Retirement Income Plan for Law Enforcement Officers. That report may be obtained by writing to the Office of the State Controller, 1410 Mail Service Center, Raleigh, North Carolina 27699-

Funding Policy - Article 12E of G.S. Chapter 143 requires the County to contribute each month an amount equal to five percent of each officer's salary, and all amounts contributed are vested immediately. Also, the law enforcement officers may make voluntary contributions to the plan. Contributions for the year ended June 30, 2020 were \$224,463 which consisted of \$175,643 from the County and \$48,820 from the law enforcement officers.

d. Registers of Deeds' Supplemental Pension Fund

Plan Description. Columbus County also contributes to the Registers of Deeds' Supplemental Pension Fund (RODSPF), a noncontributory, cost-sharing multiple-employer defined benefit plan administered by the North Carolina Department of State Treasurer. RODSPF provides supplemental pension benefits to any eligible county register of deeds who is retired under the Local Government Employees' Retirement System (LGERS) or an equivalent locally sponsored plan. Article 3 of G.S. Chapter 161 assigns the authority to establish and amend benefit provisions to the North Carolina General Assembly. Management of the plan is vested in the LGERS Board of Trustees, which consists of 13 members – nine appointed by the Governor, one appointed by the state Senate, one appointed by the state House of Representatives, and the State Treasurer and State Superintendent, who serve as ex-officio members. The Register of Deeds' Supplemental Pension Fund is included in the Comprehensive Annual Financial Report (CAFR) for the State of North Carolina. The State's CAFR includes financial statements and required supplementary information for the Register of Deeds' Supplemental Pension Fund. That report may be obtained by writing to the Office of the State Controller, 1410 Mail Service Center, Raleigh, North Carolina 27699-1410, by calling (919) 981-5454, or at www.osc.nc.gov.

Benefits Provided. An individual's benefits for the year are calculated as a share of accumulated contributions available for benefits for that year, subject to certain statutory limits. An individual's eligibility is based on at least 10 years of service as a register of deeds with the individual's share increasing with years of service. Because of the statutory limits noted above, not all contributions available for benefits are distributed.

Contributions. Benefits and administrative expenses are funded by investment income and 1.5% of the receipts collected by each County Commission under Article 1 of Chapter 161 of the North Carolina General Statutes. The statutory contribution currently has no relationship to the actuary's required contribution. The actuarially determined contribution this year and for the foreseeable future is zero. Registers of Deeds do not contribute. Contribution provisions are established by General Statute 161-50 and may be amended only by the North Carolina General Assembly. Contributions to the pension plan from the County were \$3,819 for the year ended June 30, 2020.

Pension Liabilities, Pension Expense, and Deferred Outflows of Resources and Deferred Inflows of Resources Related to Pensions

At June 30, 2020, the County reported an asset of \$89,752 for its proportionate share of the net pension asset. The net pension asset was measured as of June 30, 2019. The total pension liability used to calculate the net pension asset was determined by an actuarial valuation as of December 31, 2018. The total pension liability was then rolled forward to the measurement date of June 30, 2019 utilizing update procedures incorporating the actuarial assumptions. The County's proportion of the net pension asset was based on a projection of the County's long-term share of future payroll covered by the pension plan, relative to the projected future payroll covered by the pension plan of all participating RODSPF employers, actuarially determined. At June 30, 2019, the County's proportion was 0.3929%, which was a decrease of 0.0535% from its proportion measured as of June 30, 2018.

For the year ended June 30, 2020, the County recognized pension expense of \$9,074. At June 30, 2020, the County reported deferred outflows of resources and deferred inflows of resources related to pensions from the following sources:

	D	eferred		Deferred
	Ou	tflows of	I	nflows of
	R	esources	F	Resources
Differences between expected and actual experience	\$	-	\$	3,740
Changes of assumptions		-		-
Net difference between projected and actual earnings on pension plan		794		-
Changes in proportion and differences between County Contributions and		7,775		1,713
County contributions subsequent to the measurement date		3,819		
Total	\$	12,388	\$	5,453

For the Year Ended June 30, 2020

\$3,819 reported as deferred outflows of resources related to pensions resulting from County contributions subsequent to the measurement date will be recognized as an increase of the net pension asset in the year ended June 30, 2021. Other amounts reported as deferred inflows of resources related to pensions will be recognized in pension expense as follows:

Year Ended June 30:		
2021	\$ (630))
2022	3,358	
2023	1,920	
2024	(1,532))
2025	-	
Thereafter		
Total	\$3,116	

Actuarial Assumptions. The total pension liability in the December 31, 2018 actuarial valuation was determined using the following actuarial assumptions, applied to all periods included in the measurement:

Inflation 3.0 Percent

Salary Increases 3.5 to 7.75 percent, including inflation and productivity factor

Investment Rate of Return 3.75 percent, net of pension plan investment expense, including inflation

The plan currently uses mortality tables that vary by age, gender, employee group (i.e. general, law enforcement officer) and health status (i.e. disabled and healthy). The current mortality rates are based on published tables and based on studies that cover significant portions of the U.S. population. The healthy mortality rates also contain a provision to reflect future mortality improvements.

The actuarial assumptions used in the December 31, 2018 valuation were based on the results of an actuarial experience study as of December 31, 2014.

Future ad hoc COLA amounts are not considered to be substantively automatic and are therefore not included in the measurement.

The projected long-term investment returns and inflation assumptions are developed through review of current and historical capital markets data, sell-side investment research, consultant whitepapers, and historical performance of investment strategies. Fixed income return projections reflect current yields across the U.S. Treasury yield curve and market expectations of forward yields projected and interpolated for multiple tenors and over multiple year horizons. Global public equity return projections are established through analysis of the equity risk premium and the fixed income return projections. Other asset categories and strategies' return projections reflect the foregoing and historical data analysis. These projections are combined to produce the long-term expected rate of return by weighting the expected future real rates of return by the target asset allocation percentage and by adding expected inflation. The adopted asset allocation policy for the RODSPF is 100% in the fixed income asset class. The best estimate of arithmetic real rate of return for the fixed income asset class as of June 30, 2020 is 1.4%.

The information above is based on 30 year expectations developed with the consulting actuary for the 2020 asset, liability, and investment policy study for the North Carolina Retirement Systems, including LGERS. The long-term nominal rates of return underlying the real rates of return are arithmetic annualized figures. The real rates of return are calculated from nominal rates by multiplicatively subtracting a long-term inflation assumption of 3.00%. All rates of return and inflation are annualized.

Discount rate. The discount rate used to measure the total pension liability was 3.75%. The projection of cash flows used to determine the discount rate assumed that contributions from plan members will be made at the current contribution rate and that contributions from employers will be made at statutorily required rates, actuarially determined. Based on these assumptions, the pension plan's fiduciary net position was projected to be available to make all projected future benefit payments of the current plan members. Therefore, the long-term expected rate of return on pension plan investments was applied to all periods of projected benefit payments to determine the total pension liability.

Sensitivity of the County's proportionate share of the net pension asset to changes in the discount rate. The following presents the County's proportionate share of the net pension asset calculated using the discount rate of 3.75 percent, as well as what the County's proportionate share of the net pension asset or net pension liability would be if it were calculated using a discount rate that is 1-percentage-point lower (2.75 percent) or 1-percentage-point higher (4.75 percent) than the current rate:

	1%		Discount		1%	
	Decrease			Rate		Increase
	<u>(2.</u>	<u>75%)</u>		(3.75%)		<u>(4.75%)</u>
County's proportionate share of the net pension liability (asset)	\$	64,114	\$	77,562	\$	88,932

Pension plan fiduciary net position. Detailed information about the pension plan's fiduciary net position is available in the separately issued Comprehensive Annual Financial Report (CAFR) for the State of North Carolina.

e. Pension Liabilities, Pension Expense, and Deferred Outflows and Deferred Inflows of Resources Related to Pensions

The net pension liability for LGERS and ROD was measured as of December 31, 2018, and the total pension liability used to calculate the net pension liability was determined by an actuarial valuation as of that date. The total pension liability for LEOSSA was measured as of June 30, 2019, with an actuarial valuation date of December 31, 2018.

The County's proportion of the net pension liability was based on the County's share of contributions to the pension plan relative to the contribution of all participating entities. Following is information related to the proportionate share and pension expense:

Donation Andrew Cale Na Donaton Link Trace (Access)	<u>LGERS</u>	\$	<u>ROD</u>	LEOSSA	¢.	<u>Total</u>
Proportionate share of the Net Pension Liability (Asset)	\$ 7,193,249	Þ	(77,562)	\$ -	\$	7,115,687
Proportionate of the Net Pension Liability (Asset)	0.2634%		0.3929%	n/a		
Total Pension Liability	-		-	1,564,850		1,564,850
Pension Expense	3,263,682		9,074	93,930		3,366,686
Deferred Outflows of Resources						
Differences between expected and actual experience	1,231,666		-	31,906		1,263,572
Changes of assumptions	1,172,380		-	99,582		1,271,962
Net difference between project and actual earnings on	175,453		794	-		176,247
plan investments						
Changes in proportion and differences between	226,873		7,775	-		234,648
contributions and proportionate share of contributions						
Benefit payments and administrative costs paid	1,766,229		3,819	30,509		1,800,557
subsequent to the measurement date						
Deferred Inflows of Resources						
Difference between expected and actual experience	_		3,740	110,714		114,454
Changes of assumptions	-		-	57,530		57,530
Net difference between projected and actual earnings on	-		-	-		-
plan investments						
Changes in proportion and differences between	40,702		1,713	-		42,415
contributions and proportionate share of contributions						

f. Other Postemployment Benefits

Plan Description. According to a County resolution, the County provides healthcare benefits through the Healthcare Benefits Plan (HCB Plan). Prior to October 6, 2009, this plan provided postemployment healthcare benefits to retirees of the County who participate in the North Carolina Local Governmental Employees' Retirement System (System) and have at least twenty consecutive years of service or who through disability retirement has five years of creditable service with the County. The County pays the full cost of coverage for these benefits until age 65, at which time the County offers a Medicare Supplement. Also, retirees can purchase coverage for their dependents at the County's group rates. Effective October 6, 2009, an employee who retires from the County with thirty (30) consecutive years of service with the County and age Sixty (60) may continue his/her medical coverage through the County until age sixty-five (65) at his/her own expense. The Board of Commissioners may amend the benefit provisions. A separate report was not issued for the plan.

Membership of the HCB Plan consisted of the following at June 30, 2019, the date of the latest actuarial valuation:

Inactive plan members or beneficiaries currenty	124
receiving benefit payments	
Inactive plan members entitled to but not yet receiving	-
benefit payments	
Active Plan members	458
Total	582

Total OPEB Liability

The County's total OPEB liability of \$41,974,083 was measured as of June 30, 2019 and was determined by an actuarial valuation as of that date.

Actuarial assumptions and other inputs. The total OPEB liability in the June 30, 2019 actuarial valuation was determined using the following actuarial assumptions and other inputs, applied to all periods included in the measurement unless otherwise specified:

Inflation	2.50%
Salary increases, including wage inflat	ion
General Employees	3.50% - 7.75%
Law Enforcement	3.50% - 7.35%
Municipal Bond Index Rate	
Prior Measurement Date	3.89%
Measurement Date	3.50%
Health Care Cost Trends	

Pre-Medicare 7.0% for 2019 decreasing to an ultimate rate of 4.50% by 2026 Medicare 5.00% for 2019 decreasing to an ultimate rate of 4.50% by 2021

The discount rate is based on the June average of the Bond Buyer General Obligation 20-year Municipal Bond Index published weekly by The Bond Buyer.

Changes in the Total OPEB Liability

	Total	OPEB Liability
Balance at July 1, 2018	\$	44,714,475
Changes for the year		
Service Cost		1,117,363
Interest		1,718,618
Changes of benefit ters		-
Difference between expected and actual experience		(4,267,917)
Changes in assumptions or other inputs		(230,036)
Benefit payments		(1,078,420)
Net changes		(2,740,392)
Balance at June 30, 2019	\$	41,974,083

For the Year Ended June 30, 2020

Changes in assumptions and other inputs reflect a change in the discount rate from 3.89% to 3.50%.

Mortality rates were based on the RP-2014 mortality tables, with adjustments for LGERS experience and generation mortality improvements using Scale MP-2015.

The actuarial assimptions used in the June 30, 2019 valuation were based on the results of an actuarial experience study for the period January 1, 2010 - December 31, 2014, adopted by the LGERS Board.

Sensitivity of the total OPEB liability to changes in the discount rate. The following presents the total OPEB liability of the County, as well as what the County's total OPEB liability would be if it were calculated using a discount rate that is 1-percentage-point lower (2.50%) or 1-percentage-point higher (4.50%) than the current discount rate:

	1% Decrease (2.50%)	Discount Rate (3.50%)	1% Increase (4.50%)
Total OPEB Liability	\$ 49,333,529	\$ 41,974,083	\$ 36,151,229

Sensitivity of the total OPEB liability to changes in the healthcare cost trend rates. The following presents the total OPEB liability of the County, as well as what the County's total OPEB liability would be if it were calculated using healthcare cost trend rates that is 1-percentage-point lower or 1-percentage-point higher than the healthcare cost trend rates:

	1% Decrease	Discount Rate	1% Increase
Total OPEB Liability	\$ 35,600,338	\$ 41,974,083	\$ 50,137,605

OPEB Expense and Deferred Outflows of Resources and Deferred Inflows of Resources Related to OPEB

For the year ended June 30, 2020, the County recognized OPEB expense of \$1,129,138. At June 30, 2020, the County reported deferred outflows of resources and deferred inflows of resources realted to OPEB from the following sources:

	Deferred		Deferred	
	Outflows of		Inflows of	
]	Resources]	Resources
Differences between expected and actual experience	\$	77,264	\$	3,734,599
Changes of assumptions		-		4,504,306
Benefit payments and administrative costs made subsequent to the		1,140,353		-
measurement date				
Total	\$	1,217,617	\$	8,238,905

\$1,140,353 reported as deferred outflows of resources related to pensions resulting from benefit payments made and administrative expenses incurred subsequent to the measurement date will be recognized as a decrease of the total pension liability in the year ended June 30, 2021. Other amounts reported as deferred inflows of resources related to pensions will be recognized in pension expense as follows:

\$ (1,720,597)
(1,720,597)
(1,720,597)
(1,679,745)
(1,019,307)
(300,798)

g. Other Employment Benefits

The County has elected to provide death benefits to employees through the Death Benefit Plan for members of the Local Governmental Employees' Retirement System (Death Benefit Plan), a multiple-employer, State administered, cost-sharing plan funded on a one-year term cost basis. The beneficiaries of those employees who die in active service after one year of contributing membership in the System, or who die within 180 days after retirement or termination of service and have at least one year of contributing membership service in the System at the time of death are eligible for death benefits. Lump sum death benefit payments to beneficiaries are equal to the employee's 12 highest months salary in a row during the 24 months prior to the employee's death, but the benefit will be a minimum of \$25,000 and will not exceed \$50,000. Because all death benefit payments are made from the Death Benefit Plan and not by the County, the County does not determine the number of participants. The County has no liability beyond the payment of monthly contributions. The contributions to the Death Benefit Plan cannot be separated between the post employment benefit amount and the other benefit amount. Contributions are determined as a percentage of monthly payroll based upon rates established annually by the State. Separate rates are established for employees not engaged in laws enforcement and for law enforcement officers. The County considers these contributions to be immaterial.

h. Columbus Regional Healthcare System Pension Plan

The Pension Plan of the Columbus Regional Healthcare System, Inc. is a noncontributory defined benefit plan that covers substantially all employees. The contributions of the System are made in amounts sufficient to fund the plan's current service cost.

Net Pension Liability (Asset)

The following represents the changes in the net pension liability (asset) as of September 30, 2019:

	Total Pension	Plan Fiduciary	Net Pension Liability (Asset)	
		Net Position		
	Liability (a)	(b)		(a)-(b)
Balances at September 30, 2018	\$ 18,388,872	\$ 22,638,351	\$	(4,249,479)
Changes for the year:	φ 10,366,672	φ 22,036,331	ψ	(4,449,479)
Interest	1,334,917	_		1,334,917
Differences between expected and actual experience	(254,613)	-		(254,613)
Changes of assumptions	(34,575)	-		(34,575)
Net investment income (loss)	-	1,595,018		(1,595,018)
Benefits paid	(948,843)	(948,843)		-
Contributions - Employer	_	480,000		(480,000)
Net changes	96,886	1,126,175		(1,029,289)
Balances at September 30, 2019	\$ 18,485,758	\$ 23,764,526	\$	(5,278,768)

Please see the separately issued financial report of Columbus Regional Healthcare Center for a complete description of the Hospital pension plan.

3. Closure and Post closure Care Costs - Columbus County Landfill

State and Federal laws and regulations require the County to place a final cover on its Columbus County Landfill when it stops accepting waste and to perform certain maintenance and monitoring functions at the site for thirty years after closure. The County paid \$0 as landfill closure and post closure care liability during the year ended June 30, 2020; representing the balance outstanding on the contract the County had entered into with a private contractor to close and monitor the landfill. The County did close the Columbus County Landfill at the end of 1997. Actual costs may be higher due to inflation, changes in technology, or changes in regulations. The County has met the requirements of a local government financial test that is one option under State and federal laws and regulations that help determine if a unit is financially able to meet closure and post closure care requirements.

4. Deferred Outflows and Inflows of Resources

	Deferred Outflows of	Deferred Inflows of
Pensions - difference between expected and actual experience	Resources	Resources
LGERS	\$ 1,231,666	\$ -
Register of Deeds	\$ 1,231,000	3,740
LEOSSA	31,906	
OPEB	77,264	· · · · · · · · · · · · · · · · · · ·
Changes of Assumptions	77,204	3,734,399
LGERS	1,172,380	_
Register of Deeds	1,172,300	_
LEOSSA	99,582	57,530
OPEB	77,362	4,504,306
Pensions - difference between projected and actual investment		1,501,500
LGERS	175,453	_
Register of Deeds	794	_
Pensions - change in proportion and difference between employer	72.	
contributions and proportionate share of contributions		
LGERS	226,873	40,702
Register of Deeds	7,775	1,713
Contributions to pension plan in current fiscal year	7,770	1,710
LGERS	1,766,229	_
Register of Deeds	3,819	_
Benefit payments/administration costs paid subsequent to the	· · · · · · · · · · · · · · · · · · ·	
measurement date		
LEOSSA	30,509	_
OPEB	1,140,353	_
Deferred Charges on Refunding	166,033	_
Prepaid taxes (General)	· -	10,253
Taxes receivable, net (General)	_	610,449
Taxes receivable, net (Special Revenue)	_	306,771
,	\$ 6,130,636	\$ 9,380,777

5. Risk Management

The County is exposed to various risks of losses related to torts; theft of, damage to, and destruction of assets; errors and omissions; injuries to employees; and natural disasters. The County participates in three self-funded risk financing pools administered by the North Carolina Association of County Commissioners. Through these pools, the County obtains property coverage equal to replacement cost values of owned property subject to a limit of \$87.6 million for any one occurrence, general liability coverage of \$2 million per occurrence, and workers compensation coverage. The pools are audited annually by certified public accountants, and the audited financial statements are available to the County upon request. The County also has flood insurance through the pool with a \$2,000,000 limit per occurrence.

In accordance with G.S. 159-29, the County's employees that access to \$100 or more at any given time of the County's funds are performance bonded through a commercial surety bond. The Finance director is bonded for \$50,000, the Sheriff is bonded for \$25,000, and the tax collector, deputy tax collector, and public housing director are individually bonded for \$25,000 each. The Register of Deeds is also individually bonded for \$10,000. The remaining employees that have access to funds are bonded under a blanket bond of \$250,000.

The County carries commercial coverage for all other risks of loss. There have been no significant reductions in insurance coverage from the previous year and settled claims have not exceeded coverage in any of the past three fiscal years.

Columbus Regional Healthcare System is exposed to various risks of loss related to torts; theft of, damage to, and destruction of assets; errors and omissions; injuries to employees; natural disasters; and medical malpractice. The Hospital carries commercial insurance for these risks of loss. There have been no significant reductions in insurance coverage from the previous year and settled claims have not exceeded coverage in any of the past three fiscal years.

For the Year Ended June 30, 2020

6. Contingent Liabilities

At June 30, 2020, the County was a defendant to various lawsuits. In the opinion of management and the County management and the County's attorney, the ultimate effect of these legal matters will not have a material adverse effect on the County's financial position.

7. Long-Term Obligations

a. Installment Purchases

Serviced by the General Fund:

\$9,000,000 direct placement agreement with Suntrust Bank for the construction of the Columbus County Courthouse Annex; due in semi-annual installments of \$300,000 plus interest at 1.98 % through November 2027; a deed of trust is listed as collateral. On the occurrence of any event of default, the lender may: (a) declare the outstanding principal plus interest accrued to the date of such declaration to be immediately due and payable without notice to or demand on the County; (b) proceed by appropriate court action to enforce performance by the County of the applicable covenants of this contract or to recover for the breach thereof; (c) exercise all of the rights and remedies of a secured party or creditor under the general laws of the State with respect to the enforcement of the security interest granted under the Deed of Trust; or (d) enforce its security interest or direct the Deed of Trust Trustee to institute foreclosure proceedings under the Deed of Trust and sell the mortgaged property.

\$ 4,500,000

\$3,232,538 direct placement agreement with Branch Banking & Trust for school construction -- Qualified School Construction Bond (QSCB); due in semi-annual installments of \$104,417 through January, 2028; interest at 3.77%. The property stands as collateral for the loan. On the occurrence of any event of default, the lender may: (a) declare the outstanding principal plus interest accrued to the date of such declaration to be immediately due and payable without notice to or demand on the County, (b) proceed by appropriate court action to enforce performance by the County of the applicable covenants of this contract or to recover for the breach thereof, (c) exercise all of the rights and remedies of a secured party or creditor under the general laws of the State with respect to the enforcement of the security interest granted under the Deed of Trust, or (d) enforce its security interest or direct the Deed of Trust Trustee to institute foreclosure proceedings under the Deed of Trust and sell the mortgaged property.

1,670,687

\$4,519,690 direct placement agreeement with Branch Banking & Irust for the VIPER radio system equipment; due in annual installments of \$955,831 through April 2025, including interest at 1.89%. The property stands as collateral for the loan. On the occurrence of any event of default, the lender may: (a) declare the unpaid principal components immediately due and payable, (b) proceed by appropriate court action to enforce performance by the County of the applicable covenants of this contract or to recover for the breach thereof, (c) pay over any balance remaining in the Project Fund to be applied against outstanding required payments in any manner the Lender may reasonably deem appropriate; and (d) avail itself of all available remedies under the Contract.

4,519,690

For the Year Ended June 30, 2020

\$333,483 direct placement agreeement with Branch Banking & Trust for Sheriff department vehicles; due in semi-annual installments of \$115,569 through February 2023; including interest at 1.97%. The property stands as collateral for the loan. On the occurrence of any event of default, the lender may: (a) declare the unpaid principal components immediately due and payable, (b) proceed by appropriate court action to enforce performance by the County of the applicable covenants of this contract or to recover for the breach thereof, (c) pay over any balance remaining in the Project Fund to be applied against outstanding required payments in any manner the Lender may reasonably deem appropriate; and (d) avail itself of all available remedies under the Contract.

333,483

\$14,609,000 direct placement agreement with First Bank for the construction of Whiteville High School; due in semi-annual interest payments at 1.99%, with the principal payment being due at 10/1/21 when USDA will payoff the bank and take over the note. The building stands as collateral for the loan. On the occurrence of any event of default, the lender may: (a) declare the outstanding principal plus interest accrued to the date of such declaration to be immediately due and payable without notice to or demand on the County; (b) proceed by appropriate court action to enforce performance by the County of the applicable covenants of this contract or to recover for the breach thereof; (c) exercise all of the rights and remedies of a secured party or creditor under the general laws of the State with respect to the enforcement of the security interest granted under the Deed of Trust; or (d) enforce its security interest or direct the Deed of Trust Trustee to institute foreclosure proceedings under the Deed of Trust and sell the mortgaged property.

14,609,000

Total serviced by the General Fund

\$ 25,632,860

		Governmental Activities				
Year Ending June 30		Principal Interest				
2021	\$	1,788,244	\$	529,857		
2022		16,415,842		346,147		
2023		1,825,794		162,083		
2024		1,729,535		123,019		
2025		1,749,937		85,864		
2026-2030		2,126,508		124,494		
Total	_\$	25,635,860	\$	1,371,464		

b. General Obligation Indebtedness

All general obligation bonds serviced by the County's General Fund are collateralized by the full faith, credit, and taxing power of the County. The County's Water Districts issue general obligation bonds to provide funds for the acquisition and construction of major water system capital improvements. These bonds, which are recorded in the Water Districts' funds, are collateralized by the full faith, credit, and taxing power of the District. Principal and interest payments are appropriated when due.

The County's general obligation bonds payable at June 30, 2020 are comprised of the following individual issues:

Serviced by Water District Funds:

\$5,275,000 - Columbus County Water & Sewer District II Refunding, Series 2016 bonds, due in annual payments ranging from \$125,000 to \$260,000 plus interest ranging from 2 to 5% through June 2041.

4,610,000

\$4,270,000 - Columbus County Water & Sewer District III Refunding, Series 2016 bonds, due in annual payments ranging from \$100,000 to \$215,000 plus interest ranging from 2 to 5% through June 2041.

3,725,000

For the Year Ended June 30, 2020

\$4,190,000 - Columbus County Water & Sewer District V Refunding, Series 2016 bonds, due in annual payments ranging from \$70,000 to \$210,000 plus interest ranging from 2 to 5% through June 2045.

3,647,000

\$4,113,000 - Columbus County Water & Sewer District IV Series 2010 bonds to U.S. Department of Rural Development, due in annual payments ranging from \$52,000 to \$191,000 plus interest at 3.75%.

3,800,000

Total Serviced by the Water Districts

\$ 15,782,000

Total General Obligation Bonds

\$ 15,782,000

	Business-type Activities				
Year Ending	General Obligation Bonds				
June 30	Principal Interest				
2021	\$ 428,000	\$	634,600		
2022	446,000		617,650		
2023	468,000		596,238		
2024	491,000		573,750		
2025	509,000		550,150		
2026-2030	2,921,000		2,387,063		
2031-2035	3,565,000		1,698,700		
2036-2040	3,807,000		1,020,113		
2041-2045	2,242,000		392,175		
2046-2050	905,000		103,163		
Total	\$ 15,782,000	\$	8,573,602		

c. Revolving Loan

Serviced by the Enterprise Funds

\$375,227 - Columbus County Water & Sewer District II direct borrowing revolving loan to NC Department of Energy and Natural Resources, due in annual payments payments of \$26,902, interest at 0.00%. The County agrees that any other monies due to the unit from the State may be withheld by the State and applied to the payment of this obligation whenever the unit fails to pay any payment of prinical or interest on this note when due.

\$ 214,415 \$ 214,415

Total Federal Revolving Loan

Annual debt service requirements to maturity for the County's revolving loans are as follows:

	Business-type Activities				
Year Ending	Revolving Loans				
June 30		Principal		Interest	
2021	\$	26,802	\$		
2021	Ф	,	Ф	-	
		26,802		-	
2023		26,802		-	
2024		26,802		-	
2025		26,802		-	
2026-2030		80,405		-	
Total	\$	214,415	\$	-	

d. Revenue Bonds

In January 2002, the County issued \$845,000 of Revenue Bonds to finance capital improvements for Water District II. At 4.75% interest, the interest on the bonds is payable annually on June 1. The revenue bonds mature through June 1, 2041. The principal and interest on the bonds are payable from the net revenues of Water District II. The revenue bonds do not constitute a legal or equitable pledge, charge, lien, or encumbrance upon any of the County's property or upon its income, receipts, or revenues. The taxing power of the County is not pledged for the payment of the principal or interest on the revenue bonds, and no owner has the right to compel the exercise of the taxing power of the County or the forfeiture of any of its property in connection with any default under the bond order.

The County has been in compliance with covenants as to rates, fees, rentals and charges in Section 5.01 of the Bond Order, authorizing the issuance of the Water Revenue Bonds since its adoption in 2002. Section 5.01(b) of the Bond Order requires the debt service coverage ratio to be no less than 110% of the revenue bond debt service and no less than 100% of the total district debt service obligations. The debt service coverage ratio calculation for the year ended June 30, 2020, is as follows:

Operating Revenues	\$ 982,259		
Operating Expenses*	408,484		
Operating income	 573,775	='	
Nonoperating revenues (expenses)**	 (166,450)	_	
Income available for debt service	 407,325		
Debt service, principal and interest paid			
(Revenue Bond only)	\$ 48,995		
All debt service (excluding interest included in		\$	227,949
nonoperating expenditures above)			
Debt service coverage ratio	831.36%		178.69%

^{*}Per rate covenants, this does not include depreciation expense of \$494,952.

On October 27, 2015, the County issued \$1,337,000 of Revenue Bonds to finance capital improvements for Water District IV. At 2.625% interest, the interest on the bonds is payable annually on June 1. The revenue bonds mature through June 1, 2055. The principal and interest on the bonds are payable from the net revenues of Water District IV. The revenue bonds do not constitute a legal or equitable pledge, charge, lien, or encumbrance upon any of the County's property or upon its income, receipts, or revenues. The taxing power of the County is not pledged for the payment of the principal or interest on the revenue bonds, and no owner has the right to compel the exercise of the taxing power of the County or the forfeiture of any of its property in connection with any default under the bond order.

Section 5.01(b) of the Bond Order requires the debt service coverage ratio to be no less than 110% of the revenue bond debt service and no less than 100% of the total district debt service obligations. The debt service coverage ratio calculation for the year ended June 30, 2020, is as follows:

Operating Revenues	\$ 767,369
Operating Expenses*	336,602
Operating income	430,767
Nonoperating revenues (expenses)**	(138,983)
Income available for debt service	291,784
Debt service, principal and interest paid	
(Revenue Bond only)	\$ 55,469
All debt service (excluding interest included in	\$ 121,469
nonoperating expenditures above)	
Debt service coverage ratio	526.03% 240.21%

^{*}Per rate covenants, this does not include depreciation expense of \$378,645.

^{**}Does not include revenue bond interest paid of \$30,495.

^{**}Does not include revenue bond interest paid of \$33,469.

	 Business-type Activities				
Year Ending	Revenue Bonds				
June 30	Principal Interest				
2021	\$ 41,500	\$	62,508		
2022	43,500		61,004		
2023	44,500		59,427		
2024	46,500		57,801		
2025	48,500		56,103		
2026-2030	266,000		252,810		
2031-2035	319,000		199,610		
2036-2040	354,000		136,969		
2041-2045	231,000		80,591		
2046-2050	225,000		51,713		
2051-2055	257,000		20,685		
Total	\$ 1,876,500	\$	1,039,221		

e. <u>Limited Obligation Bonds</u>

On September 23, 2016, the County Water Districts issued individual refunding bonds in the amount of \$13,735,000 for each of the USDA Bonds being refinanced. The County then issued Limited Obligation Bonds ("LOBS") to purchase these bonds; the County (and bondholders) have a security interest in the Water District's refunding bonds. When debt service is due, each water district will remit the debt service payments for their respective bonds to the County, who will then remit it to the bondholders. If a district does not pay, the County has the bonds (and the District's ad valorem taxing power for the general obligation bonds) as collateral. The Limited Obligation Bonds are appropriation-backed and require the Board to budget for the debt service annually. The payments will consists of an annual principal payment and bi-annual interest payments with a 3.68% average iterest rate over the life of the term. As of June 30, 2020, the balance of the bonds was \$12,135,000. The reader should note that this debt issuance is entirely offset by the Water District's Refunding 2015 Bonds as detailed below under the General Obligation Indebtedness section.

The minimum payments for the Limited Obligation Bonds as of June 30, 2020 in the Business-Type Activities are as follows:

	Business-type	Business-type Activities			
Year Ending	Limited Obliga	ation Bonds			
June 30	Principal	Interest			
2021	\$ 360,000	497,838			
2022	375,000	483,438			
2023	395,000	464,688			
2024	415,000	444,938			
2025	430,000	424,188			
2026-2030	2,480,000	1,803,938			
2031-2035	3,035,000	1,204,638			
2036-2040	3,170,000	633,188			
2041-2045	1,475,000	134,063			
Total	\$ 12,135,000	\$ 6,090,917			

f. Long-Term Obligation Activity:

The following is a summary of changes in the County's long-term obligations for the fiscal year ended June 30, 2020:

							Current
	Beginning				Ending		Portion
Governmental Activities:	Balance	Increases	Decreases		Balance	of Balance	
Direct Placement Installment Purchase	\$ 7,758,253	\$ 19,462,173	\$	1,587,566	\$ 25,632,860	\$	1,788,244
Compensated Absences	1,447,540	386,303		-	1,833,843		-
Total OPEB Liability	43,033,211	-		2,637,354	40,395,857		-
Net Pension Liability (LGERS)	5,700,578	1,266,890		-	6,967,468		-
Total Pension Liability (LEOSSA)	1,387,511	177,339		-	1,564,850		
Total	\$59,327,093	\$ 21,115,366	\$	4,224,920	\$ 76,394,878	\$	1,788,244
Business-type Activities:							
General Obligation Debt	\$16,193,000	\$ _	\$	411,000	\$ 15,782,000	\$	428,000
Unamortized Premium	509,478	-		22,442	487,036		22,442
Net General Obligation Debt	16,702,478	-		433,442	16,269,036		450,442
Limited Obligation Bonds	12,480,000	-		345,000	12,135,000		360,000
Revenue bonds	1,917,000	-		40,500	1,876,500		41,500
Direct Borrowing Installment	241,217	-		26,802	214,415		26,802
Compensated Absences	51,727	10,511		3,419	58,819		-
Total OPEB Liability	1,681,264	-		103,038	1,578,226		-
Net Pension Liability	184,728	41,053		-	225,781		
Total	\$33,258,414	\$ 51,564	\$	952,201	\$ 32,357,777	\$	878,744

Debt Related to Capital Activities - Of the total Governmental Activities debt listed, \$23,962,173 relates to assets the County holds title.

The following is a summary of changes in the Columbus Regional Heathcare System's long-term obligations for the fiscal year ended September 30, 2019:

Long-term Debt	\$21,515,000	\$ -	\$ 530,000	\$ 20,985,000	\$ 550,000

At June 30, 2020, Columbus County had a legal debt margin of approximately \$278,875,300.

expenditures that were covered by the General Fund prior to the receipt of funds to cover

C. Interfund Balances and Activity

the expenditures.

Interfund receivables/payables at June 30, 2020, consist of the following:	
Payable from the Walking Trail Equipment Grant fund to the General Fund for project expenditures that were covered by the General Fund prior to the receipt of grant funds.	\$ 4,979
Payable from the Hurricane Dorian fund to the General Fund for project expenditures that were covered by the General Fund prior to the receipt of funds to cover the expenditures.	218,924
Payable from the 2017 NC Housing Finance fund to the General Fund for project expenditures that were covered by the General Fund prior to the receipt of funds to cover the expenditures.	4,479
Payable from the Brownfield Assessment fund to the General Fund for project expenditures that were covered by the General Fund prior to the receipt of funds to cover the expenditures.	37,763
Payable from the Hazard Mitigation fund to the General Fund for project expenditures that were covered by the General Fund prior to the receipt of funds to cover the expenditures.	246,309
Payable from the 2017 State Disaster Recovery fund to the General Fund for project	174,001

COLUMBUS COUNTY, NORTH CAROLINA NOTES TO THE FINANCIAL STATEMENTS For the Year Ended June 30, 2020

for the project.

r Ended June 30, 2020	
Payable from the 2018 Urgent Repair fund to the General Fund for project expenditures that were covered by the General Fund prior to the receipt of funds to cover the expenditures.	116
Payable from the HMGP Florence fund to the General Fund for project expenditures that were covered by the General Fund prior to the receipt of funds to cover the expenditures.	9,760
Payable from the COVID 19 Pandemic fund to the General Fund for project expenditures that were covered by the General Fund prior to the receipt of funds to cover the expenditures.	13,999
Payable from the COVID 19 Pandemic fund to the General Fund for project expenditures that were covered by the General Fund prior to the receipt of funds to cover the expenditures.	98,425
Payable from the 2019 NC Housing Finance SFR fund to the General Fund for project expenditures that were covered by the General Fund prior to the receipt of funds to cover the expenditures.	150
Payable from the Debt Service Fund to the General Fund for debt payments that were covered by the General Fund prior to the receipt of funds to cover the expenditures.	505,462
Payable from the Courthouse Renovation Fund to the General Fund for project expenditures that were covered by the General Fund prior to the receipt of funds to cover the expenditures.	317,551
Payable from the E911 - Aging Project Fund to the General Fund for project expenditures that were covered by the General Fund prior to the receipt of funds to cover the expenditures.	26,027
Payable from the VIPER Project Fund to the General Fund for project expenditures that were covered by the General Fund prior to the receipt of funds to cover the expenditures.	719,001
Payable from the School Project Fund (WCS) to the General Fund for project expenditures that were covered by the General Fund prior to the receipt of funds to cover the expenditures.	4,960,405
Payable from the School Project Fund (CCS) to the General Fund for project expenditures that were covered by the General Fund prior to the receipt of funds to cover the expenditures.	1,938,075
Total Interfund balances	\$ 9,275,426
Transfers to/from other funds at June 30, 2020, consist of the following:	
Transfer from General fund to Revaluation fund to provide additional resources.	\$ 20,000
Transfer from the General fund to the Debt Service fund to provide funds for debt service payments.	788,433
Transfer from the Transportation Fund to the General Fund for admin costs.	28,149
Transfer from the General fund to the Airport Project fund to provide local matches as required by the grants.	52,367
Transfer from the General fund to the Tabor City Incubator Fund to provide resources for the program.	29,450

Transfer from General fund to the Walking Trail Equipment Fund to provide local funds

27,023

For the Year Ended June 30, 2020

Transfer from General fund to the Disaster Recovery fund to provide local funds to cover expenses.	12,195
Transfer from General fund to the Transportion fund to provide local matches.	27,500
Transfer from the General fund to the E911 project fund to cover expenditures and close out the project.	379,845
Transfer from the Solid Waste fund to the Landfill Project fund to provide resources to fund the project.	 1,088,895
Total Transfers	\$ 2,453,857

D. Net Investment in Capital Assets

	Governmental	Business-type
Capital assets	\$ 45,272,359	\$ 33,799,093
less: long-term debt add: unexpended debt proceeds	(25,632,860)	(18,359,953)
Net investment in capital assets	\$ 19,639,499	\$ 15,439,140

E. Fund Balance

Columbus County has a revenue spending policy that provides guidance for programs with multiple revenue sources. The Finance Officer will use resources in the following hierarchy: bond proceeds, federal funds, State funds, local non-city funds, and county funds. For purposes of fund balance classification expenditures are to be spent from restricted fund balance first, followed in-order by committed fund balance, assigned fund balance, and lastly unassigned fund balance. The Finance Officer has the authority to deviate from this policy if it's in the best interest of the County.

The following schedule provides management and citizens with information on the portion of General Fund balance that is available for appropriations:

Total Fund Balance - General Fund	\$ 43,112,938
Less:	
Inventories	\$ 75,755
Prepaid Expenses	-
Stabilization by State Statute	13,858,267
Appropriated Fund Balance in 2021 Budget	1,666,446
Tax Revaluation	34,037
Reserve No Till Drill	25,845
ROD Automation enhancement	147,129
Health department	59,803
Home Health	150,947
Capital Outlay	-
Fall soccer league	1,002
Various	1,408,848
Working Capital / Fund Balance Policy	-
Remaining Fund Balance	\$ 25,684,859

The County had no outstanding encumbrances at June 30, 2020.

NOTE IV: Related Organizations

Waccamaw Siouan - Development Association, Inc. (WSDA)

The WSDA is a non-profit organization which is primarily funded through Administration for Native American Grants, Community Development Block Grants (CDBG) and other funding from private foundations, federal and State granting agencies. The association serves approximately 1500 Indian People in Bladen and Columbus Counties, North Carolina. It is governed by a Board of Directors elected annually by the people it serves.

COLUMBUS COUNTY, NORTH CAROLINA NOTES TO THE FINANCIAL STATEMENTS

For the Year Ended June 30, 2020

NOTE V: Joint Ventures

The County, in conjunction with the State of North Carolina and the Columbus County Board of Education, participates in a joint venture to operate Southeastern Community College. Each of the three participants appoints four members of the thirteen-member board of trustees of the community college. The president of the community college's student government serves as an ex officio nonvoting member of the community college's board of trustees. The community college is included as a component unit of the State. The county has the basic responsibility for providing funding for the facilities of the community college and also provides some financial support for the community college's operations. In addition to providing annual appropriations for the facilities, the County periodically issues general obligation bonds to provide financing for new restructured facilities. The County has an ongoing responsibility for the community college because of the statutory responsibilities to provide funding for the community college's facilities. The County contributed \$1,426,859 and \$149,217 to the community college for operating and capital purposes, respectively, during the fiscal year ended June 30, 2020. The participating governments do not have any equity interest in the joint venture; therefore, no equity interest has been reflected in the County's financial statements at June 30, 2020. Complete financial statements for the community college may be obtained from the community college's administrative offices at Whiteville, NC 28472.

NOTE VI: Jointly Governed Organization

Columbus County appoints one member, out of a total of thirteen members, to the Lower Cape Fear Water and Sewer Authority Board (Authority). Four other counties and one municipality appoint the other board members. The Authority exists to provide water to various entities. Its revenues are derived from water sales. Columbus County has no ongoing financial interest or responsibility for the authority.

The County, in conjunction with four other counties and twenty-two municipalities, established the Cape Fear Council of Governments (Council). The participating governments established the Council to coordinate various funding received from federal and State agencies. Each participating government appoints one member to the Council's governing board. The County paid membership fees of \$24,513 to the Council during the fiscal year ended June 30, 2020. The County was the sub-recipient of various grants from the U.S. Department of Health and Human Services and the Division of Aging of the North Carolina Department of Human Resources, which was passed through the Council.

NOTE VII: Summary Disclosure of Significant Contingencies

Federal and State Assisted Programs

The County has received proceeds from several federal and State grants. Periodic audits of these grants are required and certain costs may by questioned as not being appropriate expenditures under the grant agreements. Such audits could result in the refund of grant monies to the grantor agencies. Management believes that any required refunds will be immaterial. No provision has been made in the accompanying financial statements for the refund of grant monies.

NOTE VIII: Related Party Transactions

Edwin Russ, a commissioner of Columbus County, also owns a business (Southern Tire and Muffler). The County paid this company \$22,830 for services during the year.

NOTE IX: Subsequent Events

No items were noted to disclose.

NOTE X: Prior Period Adjustments

Adjustments were made to clean up balance sheet accounts to reflect proper balances at 6-30-20. These adjustments resulted in a net increase in fund balance of \$758,946.

REQUIRED SUPPLEMENTAL FINANCIAL DATA

This section contains additional information required by generally accepted accounting principals.

- ~ Schedule of County's Proportionate Share of Net Pension Liability (LGERS)
- ~ Schedule of County Contributions (LGERS)
- ~ Schedule of County's Proportionate Share of Net Pension Asset (ROD)
- ~ Schedule of County Contributions (ROD)
- ~ Analysis of Funding Progress for the Law Enforcement Special Separation Allowance.
- ~ Schedule of Changes in the Total OPEB Liability

Columbus County, North Carolina Schedule of Proportionate Share of Net Pension Liability (Asset) Local Government Employees' Retirement System Last Seven Fiscal Years*

	2020	2019	2018	2017	2016	2015	2014
County's proportion of the net pension liability (asset) (%)	0.26340%	0.24808%	0.26891%	0.27449%	0.27922%	0.28880%	0.28820%
County's proportion of the net pension liability (asset) (\$)	\$ 7,193,249	\$ 5,885,306	\$ 4,108,200	\$ 5,825,597	\$ 1,253,123	\$ (1,703,186)	\$ 3,473,917
County's covered payroll	\$19,040,403	\$17,485,028	\$17,774,866	\$17,244,459	\$17,020,241	\$17,030,045	\$17,167,325
County's proportionate share of the net pension liability (asset) as a percentage of its covered payroll	37.78%	33.66%	23.11%	33.78%	7.36%	-10.00%	20.24%
Plan fiduciary net position as a percentage of the total pension liability**	90.86%	91.63%	94.18%	91.47%	98.09%	102.64%	94.35%

st The amounts presented for each fiscal year were determined as of the prior fiscal year ending June 30.

^{**} This will be he same percentage for all participant employers in the LGERS plan.

Columbus County, North Carolina Schedule of County Contributions Local Government Employees' Retirement System Last Seven Fiscal Years

	2020	2019	2018	2017	2016	2015	2014
Contractually required contribution	\$ 1,766,229	\$ 1,515,932	\$ 1,346,632	\$ 1,323,441	\$ 1,184,776	\$ 1,214,408	\$ 1,212,862
Contributions in relation to the contractually required contribution	1,766,229	1,515,932	1,346,632	1,323,441	1,184,776	1,214,408	1,212,862
Contribution deficiency (excess)	\$ -	\$ -	\$ -	\$ -	\$ -	\$ -	\$ -
County's covered payroll	\$ 19,451,968	\$ 19,040,403	\$ 17,485,028	\$ 17,774,866	\$ 17,244,459	\$ 17,020,241	\$ 17,030,045
Contributions as a percentage of covered payroll	9.08%	7.96%	7.70%	7.45%	6.87%	7.14%	7.12%

Columbus County, North Carolina Schedule of the County's Proportionate Share of the Net Pension Liability (Asset) Register of Deeds' Supplemental Pension Fund Last Seven Fiscal Years*

	2020	2019	2018	2017	2016	2015	2014
County's proportionate share of the net pension liability (asset) %	0.3929%	0.4464%	0.4226%	0.4164%	0.4516%	0.4586%	0.3290%
County's proportionate share of the net pension liability (asset) \$	\$ (77,562)	\$ (73,937)	\$ (72,140)	\$ (77,843)	\$(104,661)	\$(103,946)	\$ (70,204)
Plan fiduciary net position as a percentage of the total pension liability	164.11%	153.31%	153.77%	160.17%	197.29%	193.88%	190.50%

^{*} The amounts presented for the fiscal year were determined as of June 30.

Columbus County, North Carolina Schedule of County Contributions Register of Deeds' Supplemental Pension Fund Last Seven Fiscal Years

	 2020		19	201	8		17	201	16	20	<u>15</u>	 2014
County's required contribution Contributions in relation to	\$ 3,819	\$ 6	,264	\$ 5,5	550	\$ 5,	345	\$ 4,	893	\$ 5,	080	\$ 3,744
contractually required contribution	3,819	6	,264	5,5	550	5,	345	4,5	893	5,	080	3,744
Contribution deficiency (excess)	\$ 	\$		\$	_	\$		\$		\$		\$

Columbus County, North Carolina Schedule of Changes in Total Pension Liability Law Enforcement Officers' Special Separation Allowance For the Year Ended June 30, 2020

	2020	2019	2018	2017
Beginning Balance	\$ 1,387,511	\$ 1,487,196	\$1,401,812	\$ 1,374,918
Service Cost	86,268	79,191	74,227	86,775
Interest on the total pension liability	49,567	46,087	52,802	47,875
Change in benefit terms	-	-	-	-
Differences between expected and actuarial experience in the measurement of the total				
pension liability	38,077	(104,952)	(78,201)	-
Changes of assumptions and other inputs	54,961	(62,502)	104,346	(39,966)
Benefit payments	(51,534)	(57,509)	(67,790)	(67,790)
Other changes				
Ending balance of total pension liability	\$ 1,564,850	\$ 1,387,511	\$1,487,196	\$ 1,401,812

The amounts presented for each fiscal year were determined as of the prior December 31.

Columbus County, North Carolina Schedule of Total Pension Liability as a Percentage of Covered Payroll Law Enforcement Officers' Special Separation Allowance For the Year Ended June 30, 2020

	2020	2019	2018	2017
Total pension liability	\$ 1,564,850	\$ 1,387,511	\$ 1,487,196	\$ 1,401,812
Covered payroll Total pension liability as a percentage of covered	3,452,463	2,786,459	2,945,019	3,081,651
payroll	45.33%	49.79%	50.50%	45.49%

Notes to the schedules:

Columbus County has no assets accumulated in a trust that meets the criteria in paragraph 4 of GASB Statement 73 to pay related benefits.

Columbus County, North Carolina Schedule of Changes in Total OPEB Liability Other Postemployement Benefits For the Year Ended June 30, 2020

Total OPEB Liability	2020	2019	2018
Service Cost Interest on the total OPEB liability Change in benefit terms Differences between expected and actuarial	\$ 1,117,363 1,718,618	\$ 1,184,630 1,596,968	\$ 1,339,990 1,436,560
experience in the measurement of the total pension liability Changes of assumptions and other inputs Benefit payments Other changes	(4,267,917) (230,036) (1,078,420)	108,546 (2,469,467) (1,119,938)	(229,747) (4,495,568) (722,140)
Net change in total OPEB liability Total OPEB liability - beginnning Total OPEB liability - ending	(2,740,392) 44,714,475 \$ 41,974,083	\$ (699,261) 45,413,736 44,714,475	(2,670,905) 48,084,641 \$ 45,413,736
Covered payroll Total OPEB liability as a percentage of covered	\$ 17,344,455 242.00%	\$ 16,316,999 274.04%	\$ 16,316,999 278.32%

Notes to Schedule

Changes of assumptions: Changes of assumptions and other inputs reflect the effects of changes in the discount rate of each period. The following are the discount rates used in each period:

<u>Fiscal Year</u>	<u>Rate</u>
2020	3.50%
2019	3.89%
2018	3.56%

GENERAL FUND

The General Fund accounts for resources traditionally associated with government that are not required legally or by sound financial management to be accounted for in other funds.

Columbus County, North Carolina General Fund

Statement of Revenues, Expenditures, and Changes in Fund Balances - Budget and Actual For the Fiscal Year Ended June 30, 2020

	Budget	Actual	Variance Positive (Negative)
Revenues	Budget	Actual	(Negative)
Ad valorem Taxes	\$ 31,019,453	\$ 30,437,341	\$ (582,112)
Other Taxes and Licenses	9,778,283	10,764,646	986,363
Unrestricted Intergovernmental Revenues	144,648	145,393	745
Restricted Intergovernmental Revenues	12,072,791	11,585,428	(487,363)
Permits and Fees	1,362,695	1,606,885	244,190
Sales and Services	2,740,663	2,679,881	(60,782)
Investment Earnings	550,000	631,394	81,394
Miscellaneous	266,945	283,449	16,504
Total Revenues	57,935,478	58,134,417	198,939
Expenditures			
General Government:			
Governing Body	259,827	248,981	10,846
County Administration	275,073	274,332	741
Personnel	165,750	147,875	17,875
Purchasing	137,610	127,733	9,877
County Garage	82,268	68,293	13,975
Elections	610,882	476,695	134,187
Finance	426,292	416,651	9,641
Tax Administration	1,550,617	1,492,417	58,200
Management Information Systems	392,471	392,418	53
Legal and Professional	441,799	424,905	16,894
Register of Deeds	499,338	477,541	21,797
Public Buildings	1,925,191	1,665,038	260,153
Nondepartmental Total General Government	1,690,204 8,457,322	1,514,452 7,727,331	175,752 729,991
Public safety:		7,727,331	
Sheriff	6,998,866	6,811,673	187,193
Teen Court	79,995	79,992	3
Sheriff's Department Grant	78,375	62,630	15,745
Law Enforcement Center	2,971,852	2,711,498	260,354
Fire Marshall	145,899	124,057	21,842
Emergency Services	1,619,604	1,372,925	246,679
Fire, Rescue, EMS	12,500	12,205	295
Inspections	403,226	338,764	64,462
Animal Control	394,016	338,840	55,176
Local Law Enforcement Block Grant	10	10	-
Special Alcohol and Drug	66,826	38,775	28,051
Hurricane Florence Expenses	36,076	26,071	10,005
Total Public Safety	12,807,245	11,917,440	889,805

Columbus County, North Carolina General Fund

Statement of Revenues, Expenditures, and Changes in Fund Balances - Budget and Actual For the Fiscal Year Ended June 30, 2020

	Budget	Actual	Variance Positive (Negative)
Economic and Physical Development:			
Planning	194,013	149,272	44,741
Economic Development	196,610	186,620	9,990
Cooperative Extension	493,514	463,054	30,460
Soil Conservation	231,080	195,657	35,423
Airport	643,328	540,295	103,033
Minor Home Repairs	70,000	58,351	11,649
Total Economic and Physical Develop	1,828,545	1,593,249	235,296
Human services:			
Health	5,403,141	4,734,861	668,280
Senior Center	235,398	223,906	11,492
Coroner and Medical Examiner	72,600	70,740	1,860
Veteran Services	146,591	143,125	3,466
Social Services	9,054,595	8,165,044	889,551
Public Assistance Programs	1,803,141	1,648,069	155,072
Special Assistance to the Aging	2,658,524	2,197,610	460,914
Total Human Services	19,373,990	17,183,355	2,190,635
Cultural and recreational:			
Recreation	543,517	494,391	49,126
Library	1,448,204	1,434,945	13,259
Total Cultural and Recreational	1,991,721	1,929,336	62,385
Education:			
Public School			
Current Expense	7,695,532	7,695,532	-
Capital Outlay	731,130	731,130	-
Community College			
Current Expense	1,443,518	1,443,518	-
Capital Outlay	149,217	149,217	-
Fines and Forfeitures	195,000	150,201	44,799
1/2 Cents Sales Tax	3,725,907	2,255,019	1,470,888
ABC Profit Distributions	86,648	66,014	20,634
Total Education	14,026,952	12,490,631	1,536,321
Special Appropriations	1,143,732	894,843	248,889
Debt service:			
Principal	693,908	693,878	30
Interest and fees	24,728	22,153	2,575
Total debt service	718,636	716,031	2,605
Total expenditures	60,348,143	54,452,216	5,895,927
Revenue over (under) expenditures	(2,412,665)	3,682,201	6,094,866

Columbus County, North Carolina General Fund

Statement of Revenues, Expenditures, and Changes in Fund Balances - Budget and Actual For the Fiscal Year Ended June 30, 2020

	Budget	Actual	Variance Positive (Negative)
Other financing sources (uses):			
Transfer - Out (Capital Project Fund)	-	-	-
Transfer - Out (Revaluation)	(20,000)	(20,000)	-
Transfer - Out (Debt Services Fund)	(788,433)	(788,433)	-
Transfer - Out (Transportation)	(27,500)	(27,500)	-
Transfer - Out (Disaster Grant Fund)	(12,195)	(12,195)	-
Transfer - Out (Water Project)	-	-	-
Transfer - Out (CDBG)	-	-	-
Transfer - Out (Water Districts)	-	-	-
Transfer - Out (Airport Projects)	(52,367)	(52,367)	-
Transfer - Out (TC Incubator)	(29,450)	(29,450)	-
Transfer - Out (Walking Grant Fund)	(27,023)	(27,023)	-
Transfer - Out (911 Radio System Fund)	-	(379,845)	(379,845)
Transfer - In (Transportation)	28,149	28,149	-
Transfer - In (Special Revenue Funds)	-	-	-
Transfer - In (Water District II)	-	-	-
Transfer - In (Water Project Funds)	-	-	-
Installment Purchase Proceeds	333,483	333,483	-
Appropriated Fund Balance	3,008,001		(3,008,001)
Total other financing sources (uses)	2,412,665	(975,181)	(3,387,846)
Net change in fund balance	\$ -	2,707,020	\$ 2,707,020
Fund balance, beginning of year		39,612,935	
Prior Period Adjustment (see Note XI)		758,946	
Fund balance, end of year		\$ 43,078,901	

Columbus County, North Carolina Revaluation Fund Statement of Revenues, Expenditures, and Changes in Fund Balances - Budget and Actual For the Fiscal Year Ended June 30, 2020

	Budget	Actual	Variance Positive (Negative)
Revenues:	¢.	¢.	¢
Investment earnings Total revenues	<u> </u>	\$ - -	\$ <u>-</u>
Expenditures:			
General government	120,083	95,481	24,602
Revenues over (under) expenditures	(120,083)	(95,481)	24,602
Other financing sources (uses):			
Transfer from General Fund	20,000	20,000	-
Appropriated Fund Balance	100,083	-	(100,083)
Total other financing sources (uses)	120,083	20,000	(100,083)
Net change in fund balance	\$ -	(75,481)	\$ (75,481)
Fund balance, beginning		109,518	
Fund balance, ending		\$ 34,037	

OTHER MAJOR FUNDS

School Construction Fund (WCS) - capital project fund or the building of the Whiteville City School additions and improvements.

School Construction Fund (CCS) - capital project fund or the building of the Columbus County School additions and improvements.

Columbus County, North Carolina School Construction Fund (WCS) Schedule of Revenues, Expenditures, and

Changes in Fund Balances - Budget and Actual From Inception and for the Fiscal Year Ended June 30, 2020

			Actual		Variance
	Project	Prior	Current	Total	Positive
	Authorization	Years	Year	to Date	(Negative)
Revenues:					
Contribution - Whiteville City Schools	\$ 333,000	\$ -	\$ -	\$ -	\$ (333,000)
Lottery Funding (Needs Based)	4,050,000	-	-	-	(4,050,000)
Investment Earnings			46,445	46,445	46,445
Total revenues	4,383,000		46,445	46,445	(4,336,555)
Expenditures					
Engineer / Architect Fees	1,202,279	755,502	129,422	884,924	317,355
Appraisal & Survey	100,000	37,938	9,647	47,585	52,415
Permitting Fees	32,400	3,150	-	3,150	29,250
Construction Cost	19,253,053	34,527	5,161,777	5,196,304	14,056,749
Administrative Cost	155,000	629	93,462	94,091	60,909
Miscellaneous Expense	-	-	52,460	52,460	(52,460)
Contingency	1,240,190	24,420	3,388	27,808	1,212,382
Furniture, Fixtures, and Equipment	10,000	-	-	-	10,000
Interest Payment	-		117,903	117,903	(117,903
Total expenditures	21,992,922	856,166	5,568,059	6,424,225	15,568,697
Revenues over (under) expenditures	(17,609,922)	(856,166)	(5,521,614)	(6,377,780)	11,232,142
Other financing sources:					
Transfer from General Fund	3,000,000	-	-	-	(3,000,000)
Debt Proceeds	14,609,922	-	14,609,000	14,609,000	(922
Total other financing sources	17,609,922		14,609,000	14,609,000	(3,000,922)
Revenues and other sources over					
(under) expenditures	\$ -	\$ (856,166)	\$ 9,087,386	\$ 8,231,220	\$ 8,231,220

Columbus County, North Carolina School Construction Fund (CCS) Schedule of Revenues, Expenditures, and Changes in Fund Balances - Budget and Actual

From Inception and for the Fiscal Year Ended June 30, 2020

			Actual		Variance
	Project	Prior	Current	Total	Positive
	Authorization	Years	Year	to Date	(Negative)
Revenues:					
Contribution - Columbus Co Schools	\$ 3,000,000	\$ -	\$ -	\$ -	\$ (3,000,000)
Lottery Funding (Needs Based)	10,950,000				(10,950,000)
Total revenues	13,950,000			<u> </u>	(13,950,000)
Expenditures					
Engineer / Architect Fees	2,009,374	1,644,115	160,438	1,804,553	204,821
Appraisal & Survey	500,000	31,450	17,325	48,775	451,225
Permitting Fees	240,000	2,500	-	2,500	237,500
Administrative Cost	310,000	-	29,564	29,564	280,436
Contingency	2,629,088	11,875	47,334	59,209	2,569,879
Furniture, Fixtures, and Equipment	1,314,544	-	-	-	1,314,544
Construction	50,391,072	-	-	-	50,391,072
Total expenditures	57,394,078	1,689,940	254,661	1,944,601	55,449,477
Revenues over (under) expenditures	(43,444,078)	(1,689,940)	(254,661)	(1,944,601)	41,499,477
Other financing sources:					
Transfer from General Fund	9,000,000	_	_	_	(9,000,000)
Debt Proceeds	34,444,078	-	_	_	(34,444,078)
Total other financing sources	43,444,078				(43,444,078)
Revenues and other sources over					
(under) expenditures	\$ -	\$ (1,689,940)	\$ (254,661)	\$ (1,944,601)	\$ (1,944,601)

NON-MAJOR GOVERNMENTAL FUNDS

Non-Major Governmental Funds are Special Revenue Funds, Capital Projects Funds, and Debt Services Fund

Columbus County, North Carolina Combining Balance Sheet Non-Major Governmental Funds June 30, 2020

	Special Revenue Funds	Capital Project Funds	Debt Service Fund	Total Non-Major Governmental Funds
ASSETS Cash and cash equivalents	\$ 2,068,702	\$ 780,494	\$ -	\$ 2,849,196
Restricted cash	-	1,596,331	Ψ -	1,596,331
Taxes receivable (net)	306,771	-	-	306,771
Accounts receivable (net)	169,938	30,000	-	199,938
Notes receivable	-	- -	-	-
Due from other funds	-	-	-	-
Due from other governments	497,707	230,233	69,431	797,371
Total assets	\$ 3,043,118	\$ 2,637,058	\$ 69,431	\$ 5,749,607
LIABILITIES AND FUND BALANCES Liabilities: Accounts payable and accrued				
liabilities	\$ 260,522	\$ 313,552	\$ -	\$ 574,074
Unspent CARES Act Funds	765,877	-	-	765,877
Due to other funds	808,905	1,062,579	505,462	2,376,946
Total liabilities	1,835,304	1,376,131	505,462	3,716,897
DEFERRED INFLOWS OF RESOURCES	306,771			306,771
Fund balances: Restricted:				
Public Safety	704,908	1,420,881	=	2,125,789
Transportation	150,897	-	-	150,897
Economic and Physical Development	342,346	-	-	342,346
Cultural and Recreational	138,054	-	-	138,054
Airport improvements	-	184,194	=	184,194
Unassigned	(435,162)	(344,148)	(436,031)	(1,215,341)
Total fund balances	901,043	1,260,927	(436,031)	1,725,939
Total liabilities, deferred inflows of				
resources, and fund balances	\$ 3,043,118	\$ 2,637,058	\$ 69,431	\$ 5,442,836

Columbus County, North Carolina Combining Statement of Revenues, Expenditures, and Changes in Fund Balances Non-Major Governmental Funds For the Fiscal Year Ended June 30, 2020

	Special Revenue Funds	Capital Project Funds	Debt Service Fund	Total Non-Major Governmental Funds
Revenues:	ф. 2.72 7.400	Ф	φ	ф. 2.72 6.400
Ad valorem taxes	\$ 2,536,408	\$ -	\$ -	\$ 2,536,408
Other taxes and license	73,787	-	277,726	351,513
Charges for services	39,338	227 102	-	39,338
Restricted intergovernmental	3,037,746	237,182	-	3,274,928
Investment earnings	869	64	-	933
Miscellaneous	34,959	10,218		45,177
Total revenues	5,723,107	247,464	277,726	6,248,297
Expenditures: Current:				
Public safety	4,404,501	3,412,191	-	7,816,692
Transportation	520,015	-	-	520,015
Human services	-	-	-	-
Economic and physical development	801,375	-	-	801,375
Cultural and recreational	61,912			61,912
Total current expenditures	5,787,803	3,412,191		9,199,994
Capital outlay		290,127		290,127
Debt service:				
Principal	-	-	893,688	893,688
Interest and fees	-	-	172,454	172,454
Total debt service			1,066,142	1,066,142
Total Expenditures	5,787,803	3,702,318	1,066,142	10,556,263
Revenues over (under) expenditures	(64,696)	(3,454,854)	(788,416)	(4,307,966)
Other financing sources (uses):				
Transfers in (out)	68,019	432,212	788,433	1,288,664
Debt Proceeds	-	4,519,690	-	4,519,690
Total other financing sources (uses)	68,019	4,951,902	788,433	5,808,354
Net change in fund balance	3,323	1,497,048	17	1,500,388
Fund balances, beginning	897,720	(236,121)	(436,048)	225,551
Fund balances, ending	\$ 901,043	\$ 1,260,927	\$ (436,031)	\$ 1,725,939

Columbus County, North Carolina Non-Major Special Revenue Funds Combining Balance Sheet June 30, 2020

	Special Service District Fund	Rescue Tax Fund	Emergency Telephone		nsportation Fund	Re	Courism evolving Loan Fund	Eq	Talking Trail uipment Grant	Hurrio Dori		In	Tabor City cubator Project
ASSETS				_		_		_				_	
Cash and cash equivalents	\$ 46,274	\$ 116,887	\$ 674,378	\$	26,684	\$	159,360	\$	-	\$	-	\$	69,821
Taxes receivable (net)	234,170	72,601	26.967		142.071		-		-		-		-
Accounts receivable (net) Notes receivable	-	-	26,867		143,071		-		-		-		-
Due from other funds	-	-	-		-		-		-		-		-
Due from other governments	-	_	3,877		695		_		4,979	218,	924		198
Total assets	\$ 280,444	\$ 189,488	\$ 705,122	\$	170,450	\$	159,360	\$	4,979	\$ 218,		\$	70,019
LIABILITIES AND FUND BALANCES													
Liabilities:													
Accounts payable and													
accrued liabilities	\$ 39,877	\$ 118,760	\$ 6,611	\$	19,553	\$	-	\$	-	\$	-	\$	911
Unspent CARES Act Funds	-	-	-		-		-		-		-		-
Due to other funds									4,979	218,			
Total liabilities	39,877	118,760	6,611		19,553				4,979	218,	924		911
DEFERRED INFLOWS OF RESOURCES	234,170	72,601											
Fund Balances:													
Restricted:	< 20 =		600 - 44										
Public Safety	6,397	-	698,511		150.007		-		-		-		-
Transportation Economic and	-	-	-		150,897		-		-		-		-
Physical Development							159,360						69,108
Cultural and Recreational	-	_	_		-		139,300		_		_		09,106
Unassigned	-	(1,873)	-		_		-		-		_		_
Total fund balances	6,397	(1,873)	698,511		150,897		159,360				_		69,108
Total liabilities, deferred inflows of													
resources and fund balances	\$ 280,444	\$ 189,488	\$ 705,122	\$	170,450	\$	159,360	\$	4,979	\$ 218,	924	\$	70,019

Columbus County, North Carolina Non-Major Special Revenue Funds Combining Balance Sheet June 30, 2020

ASSETS	2016 Si Famil Reha Gran	ly ıb	NCHF 2017 ESFRI Fund	ZP	Brownfield Assessment Grant	NCDNCR Library Grant	Storm Debris Removal Project	Hazard Mitigation Funds	2017 State Disaster Recovery	2018 Urgent Repair Program	HMGP Florence
Cash and cash equivalents	\$ 4.2	205	\$	_	\$ -	\$ 138,054	\$ 25,088	\$ -	\$ -	\$ -	s -
Taxes receivable (net)	Φ 1 ,	203	Φ	-	φ -	\$ 136,034	\$ 25,000	φ -	ф -	φ -	φ -
Accounts receivable (net)		_		_	_	_	_		_	_	_
Notes receivable		_		_	_	_	_		_	_	_
Due from other funds		_		_	_	_	_	_	_	_	_
Due from other governments		_		_	136,912	_	1.186	_	111,033	_	_
Total assets	\$ 4,2	205	\$	Ξ	\$ 136,912	\$ 138,054	\$ 26,274	\$ -	\$ 111,033	\$ -	\$ -
LIABILITIES AND FUND BALANCES Liabilities: Accounts payable and											
accrued liabilities	\$	-	\$	-	\$ 15,750	\$ -	\$ -	\$ -	\$ -	\$ -	\$ -
Unspent CARES Act Funds		-		-	-	-	-	-	-	-	-
Due to other funds				179	37,763			246,309	174,001	116	9,760
Total liabilities			4,4	179	53,513			246,309	174,001	116	9,760
DEFERRED INFLOWS OF RESOURCES											
Fund Balances: Restricted:											
Public Safety		-		-	-	-	-	-	-	-	-
Transportation Economic and		-		-	-	-	-	-	-	-	-
Physical Development	4 '	205			83,399		26,274				
Cultural and Recreational	٦,,	203		_	65,577	138,054	20,274		_	_	_
Unassigned		_	(4 4	179)	_	150,054	_	(246,309)	(62,968)	(116)	(9,760)
Total fund balances	4,2	205	(4,4		83,399	138,054	26,274	(246,309)	(62,968)	(116)	(9,760)
Total liabilities, deferred inflows of resources and fund balances	\$ 4,2	205_	\$		\$ 136,912	\$ 138,054	\$ 26,274	_\$	\$ 111,033	\$	\$

Columbus County, North Carolina Non-Major Special Revenue Funds Combining Balance Sheet June 30, 2020

AGGETG	COVID 19 Pandemic- Health	CARES Act Funds	COVID 19 Pandemic	NCHFA 2019 SFR	Total	
ASSETS Cash and cash equivalents	\$ -	\$807,951	\$ -	\$ -	\$ 2,068,702	
Taxes receivable (net)	Φ -	\$607,931	Φ -	.	306,771	
Accounts receivable (net)	_	_	-	_	169,938	
Notes receivable		_	_	_	107,756	
Due from other funds		_	_	_	_	
Due from other governments	13,999	503	5,401	_	497,707	
Total assets	\$ 13,999	\$808,454	\$ 5,401	\$ -	\$ 3,043,118	
Total assets	Ψ 13,777	#000,131	Ψ 3,101	Ψ	Ψ 3,0 13,110	
LIABILITIES AND FUND BALANCES Liabilities: Accounts payable and						
accrued liabilities	\$ -	\$ 42,577	\$ 16,483	\$ -	\$ 260,522	
Unspent CARES Act Funds	Ψ <u>-</u>	765,877	Ψ 10,105	Ψ _	765,877	
Due to other funds	13,999	703,077	98,425	150	808,905	
Total liabilities	13,999	808,454	114,908	150	1,835,304	
Total Haomities	13,777	000,131	111,700		1,033,301	
DEFERRED INFLOWS OF RESOURCES					306,771	
Fund Balances:						
Restricted:						
Public Safety	-	-	-	-	704,908	
Transportation	-	-	-	-	150,897	
Economic and					212.215	
Physical Development	-	-	-	-	342,346	
Cultural and Recreational	-	-	-	-	138,054	
Unassigned			(109,507)	(150)	(435,162)	
Total fund balances			(109,507)	(150)	901,043	
Total liabilities, deferred inflows of						
resources and fund balances	\$ 13,999	\$808,454	\$ 5,401	\$ -	\$ 3,043,118	

Columbus County, North Carolina Non-Major Special Revenue Funds Combining Statement of Revenues, Expenditures, and Changes in Fund Balances For the Fiscal Year Ended June 30, 2020

	Special Service District Fund	Rescue Tax Fund	Emergency Telephone	Transportation Fund	Tourism Revolving Loan Fund	Walking Trail Equipment Grant	Hurricane Dorian	Tabor City Incubator Project
Revenues:	* 4 5 02 5 20		•	•		•		•
Ad valorem taxes	\$ 1,783,538	\$ 752,870	\$ -	\$ -	\$ -	\$ -	\$ -	\$ -
Other taxes and licenses	-	-	-	73,787	-	-	-	-
Charges for services	-	-	222.517	39,338	-	-	210 200	-
Restricted intergovernmental	-	-	323,517	451,073	-	-	218,380	-
Investment earnings	-	-	-	-	869	-	-	24.050
Miscellaneous	1.702.520		- 222 517				-	34,959
Total revenues	1,783,538	752,870	323,517	564,198	869		218,380	34,959
Expenditures:								
Public safety	1,779,425	751,610	252,228	_	_	_	230,575	_
Human services	-	-	-	_	_	_	-	_
Transportation	-	_	-	520,015	_	-	-	_
Economic and physical development	-	_	-	-	_	-	-	13,987
Total expenditures	1,779,425	751,610	252,228	520,015			230,575	13,987
Revenues over (under) expenditures	4,113	1,260	71,289	44,183	869	-	(12,195)	20,972
Other financing sources (uses):								
Transfers in (out)	_	_	_	(649)	_	27,023	12,195	29,450
Loan proceeds								
Total other financing sources (uses)				(649)		27,023	12,195	29,450
Net change in fund balances	4,113	1,260	71,289	43,534	869	27,023	-	50,422
Fund balances, beginning	2,284	(3,133)	627,222	107,363	158,491	(27,023)		18,686
Fund balances, ending	\$ 6,397	\$ (1,873)	\$ 698,511	\$ 150,897	\$159,360	\$ -	\$ -	\$ 69,108

Columbus County, North Carolina Non-Major Special Revenue Funds Combining Statement of Revenues, Expenditures, and Changes in Fund Balances For the Fiscal Year Ended June 30, 2020

D	F I	6 Single Family Rehab	NCHFA 2017 ESFRLP Fund	Ass	ownfield essment Grant	NCDNCR Library Grant	Storm Debris Removal Project	Hazard Mitigation Funds	2017 State Disaster Recovery	2018 Urgent Repair Program	HMGP Florence
Revenues: Ad valorem taxes	\$		\$ -	\$		\$	•	\$ -	•	\$ -	\$ -
Other taxes and licenses	Φ	_	ф - -	φ	_	φ - -	ф - -	φ - -	φ - -	φ - -	φ - -
Charges for services		_	_		_	_	_	_	_	_	_
Restricted intergovernmental		59,450	87,000		247,903	99,966	884,085	_	218,027	_	_
Investment earnings		-	-		, , , , , ,	-	-	_	-	_	_
Miscellaneous		_	_		_	_	_	_	_	_	_
Total revenues		59,450	87,000		247,903	99,966	884,085		218,027		
Expenditures:											
Public safety		-	_		_	-	832,811	_	-	_	
Cultural and recreational		-	-		-	61,912	-	-	-	-	
Transportation		-	-		-	-	-	-	-	-	
Economic and physical development		32,450	81,000		164,504			188,039	273,489	37,996	9,760
Total expenditures		32,450	81,000		164,504	61,912	832,811	188,039	273,489	37,996	9,760
Revenues over (under) expenditures		27,000	6,000		83,399	38,054	51,274	(188,039)	(55,462)	(37,996)	(9,760)
Other financing sources (uses):											
Transfers in (out)		-	-		-	-	-	-	-	-	-
Loan proceeds		-			-						
Total other financing sources (uses)		_			_						_
Net change in fund balances		27,000	6,000		83,399	38,054	51,274	(188,039)	(55,462)	(37,996)	(9,760)
Fund balances, beginning		(22,795)	(10,479)			100,000	(25,000)	(58,270)	(7,506)	37,880	
Fund balances, ending	\$	4,205	\$ (4,479)	\$	83,399	\$ 138,054	\$ 26,274	\$(246,309)	\$(62,968)	\$ (116)	\$ (9,760)

Columbus County, North Carolina Non-Major Special Revenue Funds Combining Statement of Revenues, Expenditures, and Changes in Fund Balances For the Fiscal Year Ended June 30, 2020

	COVI Pande Hea	emic-	CAR Ao Fur	et	COVID 1	-	NCHI 2019 SFR	9		Total
Revenues:										
Ad valorem taxes	\$	-	\$	-	\$	-	\$	-	\$ 2	2,536,408
Other taxes and licenses		-		-		-		-		73,787
Charges for services		-		-		-		-		39,338
Restricted intergovernmental	61	,089	387	,256		-		-	3	,037,746
Investment earnings		-		-		-		-		869
Miscellaneous								-		34,959
Total revenues	61	,089	387	,256		_		_	5	5,723,107
Expenditures:										
Public safety	61	,089	387	,256	109,50	7		-	4	,404,501
Cultural and recreational		-		-		-		-		61,912
Transportation		-		-		-		-		520,015
Economic and physical development		-		-		-	1	50		801,375
Total expenditures	61	,089	387	,256	109,50	7	1	50	5	5,787,803
Revenues over (under) expenditures		-		-	(109,50	7)	(1	50)		(64,696)
Other financing sources (uses): Transfers in (out) Loan proceeds		- -		- -		- <u>-</u> .		- -		68,019 -
Total other financing sources (uses)										68,019
Net change in fund balances		-		-	(109,50	7)	(1	50)		3,323
Fund balances, beginning						<u>-</u> .				897,720
Fund balances, ending	\$		\$		\$ (109,50	<u>7)</u>	\$ (1	50)	\$	901,043

Columbus County, North Carolina Special Service District Funds Statement of Revenues, Expenditures, and Changes in Fund Balances - Budget and Actual For the Fiscal Year Ended June 30, 2020

			Variance Positive
	Budget	Actual	(Negative)
Revenues:			
Ad valorem taxes	\$ 1,781,058	\$ 1,783,538	\$ 2,480
Total revenues	1,781,058	1,783,538	2,480
Expenditures:			
Public Safety:			
Acme Delco Fire District	393,661	386,408	7,253
Bolton Fire District	43,453	42,742	711
Brunswick Fire District	156,926	157,994	(1,068)
Buckhead Fire District	23,503	21,102	2,401
Cerro Gordo Fire District	86,672	87,094	(422)
Coles Service Fire District	68,481	68,812	(331)
East Columbus Fire District	13,045	13,310	(265)
Evergreen Fire District	71,540	70,524	1,016
Hallsboro Fire District	64,005	64,820	(815)
Klondyke Fire District	122,747	125,378	(2,631)
Nakina Fire District	104,237	105,316	(1,079)
North Whiteville Fire District	175,335	173,886	1,449
Old Dock/Cypress Creek Fire District	60,023	60,785	(762)
Roseland Fire District	85,807	86,365	(558)
St. James Fire District	22,208	22,182	26
Williams Township Fire District	105,690	106,797	(1,107)
White Marsh Fire District	50,478	50,161	317
Yam City Fire District	133,247	135,749	(2,502)
Total expenditures	1,781,058	1,779,425	1,633
Revenues over (under) expenditures	\$ -	4,113	\$ 4,113
Fund balance, beginning		2,284	
Fund balance, ending		\$ 6,397	

Columbus County, North Carolina Rescue Tax Fund Statement of Revenues, Expenditures, and Changes in Fund Balances - Budget and Actual For the Fiscal Year Ended June 30, 2020

Revenues:		Budget		Actual		ariance ositive egative)
Ad valorem taxes	\$	751,976	\$	752,870	\$	894
Total revenues	Φ_		<u> </u>		<u> </u>	894
Total revenues		751,976		752,870		894
Expenditures:						
Public Safety:						
Acme Delco Riegelwood Rescue		69,828		69,514		314
Buckhead Rescue		69,827		69,514		313
Cerro Gordo Rescue		69,827		69,514		313
Chadbourn Rescue		69,827		69,514		313
Fair Bluff Rescue		69,827		69,514		313
Lake Waccamaw Rescue		69,827		69,514		313
Nakina Rescue		69,827		69,514		313
Tabor City Rescue		69,828		69,514		314
Special Districts		193,358		195,498		(2,140)
Total expenditures		751,976		751,610		366
Revenues over (under) expenditures	\$	<u>-</u>		1,260	\$	1,260
Fund balance, beginning				(3,133)		
Fund balance, ending			\$	(1,873)		

Columbus County, North Carolina Emergency Telephone Systems Statement of Revenues, Expenditures, and Changes in Fund Balances - Budget and Actual For the Fiscal Year Ended June 30, 2020

	Budget	Actual	Variance Positive (Negative)		
Revenues:					
E911 Surcharge revenue	\$ 323,082	\$ 323,517	\$ 435		
Total revenues	323,082	323,517	435		
Expenditures:					
Contracted services	97,700	89,929	7,771		
Operating expenses	219,682	162,299	57,383		
Total Operating Expenditures	317,382	252,228	65,154		
Capital Outlay	5,700		5,700		
Total expenditures	323,082	252,228	70,854		
Revenues over (under) expenditures		71,289	71,289		
Other Financing Sources (Uses):					
Transfer in (out)	-	-	-		
Appropriated Fund Balance					
Total Other Financing Sources (Uses)					
Net Change in Fund Balance	\$ -	71,289	\$ 71,289		
Fund balance, beginning		627,222			
Fund balance, ending		\$ 698,511			

Columbus County, North Carolina Transportation Fund Statement of Revenues, Expenditures, and Changes in Fund Balances - Budget and Actual For the Fiscal Year Ended June 30, 2020

						Variance
		Dudget		A atual		Positive
Revenues:		Budget		Actual		Negative)
NCDOT Interagency Grant	\$	314,850	\$	205,908	\$	(108,942)
NC Partnership for Children	Ψ	3,000	Ψ	728	Ψ	(2,272)
NCDOT Rural Operating Assistance		211,416		211,416		(2,272)
CARES Act Reimbursement		211,110		33,021		33,021
Interagency transportation		50,000		39,338		(10,662)
CCIT - Gasoline reimbursement		120,000		73,787		(46,213)
Total revenues		699,266		564,198		(135,068)
Expenditures:						
Transportation:						
Salaries and employee benefits		66,012		50,913		15,099
Management services		80,821		65,547		15,274
Special appropriations		248,247		162,690		85,557
Transportation services		18,245		17,961		284
Operating expenses		146,817		123,373		23,444
Capital outlay		177,436		99,531		77,905
Total expenditures		737,578		520,015		217,563
Revenues over (under) expenditures		(38,312)		44,183		82,495
Other financing sources (uses):						
Transfer from General fund		27,500		27,500		-
Transfer to General fund		(28,149)		(28,149)		-
Transfer from Reserve		38,961				(38,961)
Total other financing sources (uses)		38,312		(649)		(38,961)
Revenues and other financing sources						
over (under) expenditures and other uses				43,534	\$	43,534
Fund balance, beginning				107,363		
Fund balance, ending			\$	150,897		

Columbus County, North Carolina Tourism Revolving Loan Fund Statement of Revenues, Expenditures, and Changes in Fund Balances - Budget and Actual For the Fiscal Year Ended June 30, 2020

	Buc	lget		Actual	Po	riance sitive gative)
Revenues:	ф		Ф		Ф	
Payments received	\$	-	\$	-	\$	-
Investment earnings		-		869		869
Total revenues				869		869
Expenditures: Administration Revolving Loan Contribution Total expenditures		- - - -		- - - -		- - - -
Revenues over (under) expenditures	\$			869	\$	869
Fund balance, beginning				158,491		
Fund balance, ending			\$	159,360		

Columbus County, North Carolina Walking Trail Equipment Grant Fund Statement of Revenues, Expenditures, and Changes in Fund Balances - Budget and Actual For the Fiscal Year Ended June 30, 2020

			Actual		Variance	
	Project	Prior	Current	Total	Positive	
	Authorization	Years	Year	to Date	(Negative)	
Revenues:						
Donations	\$ -	\$ -	\$ -	\$ -	\$ -	
Kate Reynolds Charitable Trust Grant	156,500	156,500	-	156,500	-	
FIT Radio Parks and Recreation Funds	15,000				(15,000)	
Total revenues	171,500	156,500		156,500	(15,000)	
Expenditures:						
Engineer Design / Survey	31,000	31,000	-	31,000	-	
Advertising	400	302	-	302	98	
Bathroom Building	115,824	144,153	-	144,153	(28,329)	
Outdoor Fitness Equipment	151,423	123,191		123,191	28,232	
Total expenditures	298,647	298,646		298,646	1	
Revenues over (under) expenditures	(127,147)	(142,146)		(142,146)	(14,999)	
Other Financing Sources (Uses):						
Transfers from General Fund	127,147	115,123	27,023	142,146	14,999	
Appropriated Fund Balance Total Other Financing Sources (Uses)	127,147	115,123	27,023	142,146	14,999	
Revenues and Other Financing Sources						
Over (Under) Expenditures and Other Uses	\$ -	\$ (27,023)	27,023	\$ -	\$ -	
Fund balance, beginning			(27,023)			
Fund balance, ending			\$ -			

Columbus County, North Carolina Tabor City Incubator Project Statement of Revenues, Expenditures, and Changes in Fund Balances - Budget and Actual For the Fiscal Year Ended June 30, 2020

Revenues:	 Budget	 Actual	Variance Positive (Negative)		
Rents	\$ 64,550	\$ 30,600	\$	(33,950)	
Reimbursements for Utilities	7,000	4,359		(2,641)	
Total revenues	71,550	34,959		(36,591)	
Expenditures:					
Supplies	2,000	1,196		804	
Utilities	11,000	10,387		613	
Maintenance and Repairs	13,000	2,314		10,686	
Contracted Services	75,000	90		74,910	
Total expenditures	101,000	13,987		87,013	
Revenues over (under) expenditures	(29,450)	20,972		50,422	
Other Financing Sources (Uses):					
Transfer from General Fund	29,450	29,450		-	
Total Other Financing Sources (Uses)	29,450	29,450		-	
Revenues and Other Financing Sources					
Over (Under) Expenditures and Other Uses	\$ 	50,422	\$	50,422	
Fund balance, beginning		18,686			
Fund balance, ending		\$ 69,108			

Columbus County, North Carolina Hurricane Dorian - Special Revenue Fund Statement of Revenues, Expenditures, and Changes in Fund Balances - Budget and Actual For the Fiscal Year Ended June 30, 2020

					Actual		7	Variance
		Project	P	rior	Current	Total	(Positive)
	Au	thorization	Y	ears	Year	to Date	1	Negative
Revenues:								
Federal Shared Revenues	\$	263,743	\$	-	\$ 163,785	\$ 163,785	\$	(99,958)
State Shared Revenues		87,917		-	 54,595	54,595		(33,322)
Total revenues		351,660		-	218,380	218,380		(133,280)
Expenditures:								
Salaries and Benefits		323,243		-	190,837	190,837		132,406
Other operating expenditures		40,612		-	39,738	39,738		874
Total expenditures		363,855		_	230,575	230,575		133,280
Revenues over (under) expenditures		(12,195)			 (12,195)	 (12,195)		
Other Financing Sources (Uses):								
Transfer from General Fund		12,195			 12,195	 12,195		
Revenues and Other Financing Sources Over (Under) Expenditures and Other Uses	\$		\$		-	 	\$	
Fund balance, beginning					 _			
Fund balance, ending					\$ 			

Columbus County, North Carolina 2016 Single Family Rehabilitation Grant Statement of Revenues, Expenditures, and Changes in Fund Balances - Budget and Actual For the Fiscal Year Ended June 30, 2020

260,000 260,000	\$	185,265	\$	50.450	¢.			
	\$	185,265				044715	Φ	(15.205)
260,000				59,450	\$	244,715	\$	(15,285)
		185,265		59,450		244,715		(15,285)
70,000 190,000 260,000		56,100 151,960 208,060		9,600 22,850 32,450		65,700 174,810 240,510	_	4,300 15,190 19,490
<u>-</u>	\$	(22,795)		27,000	\$	4,205	\$	4,205
			•	(22,795)				
	190,000	190,000	190,000 151,960 260,000 208,060	190,000 151,960 260,000 208,060	190,000 151,960 22,850 260,000 208,060 32,450 - \$ (22,795) 27,000	190,000 151,960 22,850 260,000 208,060 32,450 - \$ (22,795) 27,000 \$ (22,795)	190,000 151,960 22,850 174,810 260,000 208,060 32,450 240,510 - \$ (22,795) 27,000 \$ 4,205 (22,795)	190,000 151,960 22,850 174,810 260,000 208,060 32,450 240,510 - \$ (22,795) 27,000 \$ 4,205 \$ (22,795)

Columbus County, North Carolina NCHFA 2017 ESFRLP Fund Statement of Revenues, Expenditures, and Changes in Fund Balances - Budget and Actual

For the Fiscal Year Ended June 30, 2020

					Actual			V	ariance
	Project	Prior		Current			Total	F	Positive
	Authorization		Years		Year		to Date	(N	legative)
Revenues:									
Single Family Rehabilitation Grant	\$ 1,175,000	\$	417,280	\$	87,000	\$	504,280	\$	(670,720)
Total revenues	1,175,000		417,280		87,000		504,280		(670,720)
Expenditures:									
Soft cost	236,500		66,800		30,500		97,300		139,200
Hard cost	938,500		353,580		50,500		404,080		534,420
Total expenditures	1,175,000		420,380		81,000		501,380		673,620
Revenues over (under) expenditures	\$ -	\$	(3,100)		6,000	\$	2,900	\$	2,900
Fund balance, beginning					(10,479)				
Fund balance, ending				\$	(4,479)				

Columbus County, North Carolina Brownfield Assessment Statement of Revenues, Expenditures, and Changes in Fund Balances - Budget and Actual For the Fiscal Year Ended June 30, 2020

					Actual			Variance Positive		
	Project		Prior		Current		Total			
	Authorization		Years		Year		to Date	(Negative)		
Revenues:										
Brownfield Assessment Grant	\$ 300,000	\$	14,997	\$	247,903	\$	262,900	\$	(37,100)	
Total revenues	300,000		14,997		247,903		262,900		(37,100)	
Expenditures:										
Administration	5,000		=		-		-		5,000	
Operations	289,750		13,127		164,504		177,631		112,119	
Travel	5,250		1,192		-		1,192		4,058	
Advertising		_	678				678		(678)	
Total expenditures	300,000		14,997		164,504		179,501		120,499	
Revenues over (under) expenditures	\$ -	\$			83,399	\$	83,399	\$	83,399	
Fund balance, beginning										
Fund balance, ending				\$	83,399					

Columbus County, North Carolina NC Department of Natural and Cultural Resources Grant Statement of Revenues, Expenditures, and Changes in Fund Balances - Budget and Actual For the Fiscal Year Ended June 30, 2020

						Actual		7	/ariance
		Project		Prior Current		Total	Positive (Negative)		
	Authorization			Years		Year			
Revenues:		<u> </u>					_		
NCDNCR Grant	\$	150,000	\$	100,000	\$	99,966	\$ 199,966	\$	49,966
Total revenues		150,000		100,000		99,966	 199,966		49,966
Expenditures:									
Professional and Contracted services		150,000		-		61,912	61,912		88,088
Total expenditures		150,000				61,912	61,912		88,088
Revenues over (under) expenditures	\$		\$	100,000		38,054	\$ 138,054	\$	138,054
Fund balance, beginning						100,000			
Fund balance, ending					\$	138,054			

Columbus County, North Carolina Storm Debris Removal Fund Statement of Revenues, Expenditures, and Changes in Fund Balances - Budget and Actual For the Fiscal Year Ended June 30, 2020

			Actual		Variance		
	Project	Prior	Current	Total	Positive		
	Authorization	Years	Year	to Date	(Negative)		
Revenues:							
Disaster Recovery Act of 2016	\$ 1,701,025	\$ 753,692	\$ 884,085	\$ 1,637,777	\$ (63,248)		
Total revenues	1,701,025	753,692	884,085	1,637,777	(63,248)		
Expenditures: Contracted services Capital Outlay Total expenditures	1,687,668 13,357 1,701,025	778,692	832,811	1,611,503 	76,165 13,357 89,522		
Revenues over (under) expenditures	\$ -	\$ (25,000)	51,274	\$ 26,274	\$ 26,274		
Fund balance, beginning			(25,000)				
Fund balance, ending			\$ 26,274				

Columbus County, North Carolina Hazard Mitigation Funds Statement of Revenues, Expenditures, and Changes in Fund Balances - Budget and Actual For the Fiscal Year Ended June 30, 2020

			Actual		Variance
	Project	Prior	Current	Total	Positive
	Authorization	Years	Year	to Date	(Negative)
Revenues:					
NC Dept of Emergency Mgmt (FEMA)	\$ 913,295	\$ -	\$ -	\$ -	\$ (913,295)
Total revenues	913,295				(913,295)
Expenditures:					
Professional Engineering	57,500	-	-	-	57,500
Elevations	112,250	900	2,700	3,600	108,650
Acquistion Survey & Intake	4,700	675	-	675	4,025
Construction	468,420	-	-	-	468,420
Elevations Project Management	31,909	-	-	-	31,909
Acquisition Project Management	11,582	-	-	-	11,582
Acquisition Demo	16,625	-	13,750	13,750	2,875
Acquisition - Misc Cost	10,650	1,159	16,415	17,574	(6,924)
Acquisition Est Fair Market	199,659	55,536	155,174	210,710	(11,051)
Total expenditures	913,295	58,270	188,039	246,309	666,986
Revenues over (under) expenditures	\$ -	\$ (58,270)	(188,039)	\$ (246,309)	\$ (246,309)
Fund balance, beginning			(58,270)		
Fund balance, ending			\$ (246,309)		

Columbus County, North Carolina 2017 State Disaster Recovery Fund Statement of Revenues, Expenditures, and Changes in Fund Balances - Budget and Actual For the Fiscal Year Ended June 30, 2020

	Project Authorization	Prior Years	Actual Current Year	Total to Date	Variance Positive (Negative)
Revenues:					
2017 Disaster Recovery Assistance	\$ 1,000,000	\$ 123,253	\$ 218,027	\$ 341,280	\$ (658,720)
Total revenues	1,000,000	123,253	218,027	341,280	(658,720)
Expenditures:					
Insurance - Homeowners	32,800	2,200	2,672	4,872	27,928
Basic Administrative Services	50,000	-	- -	· -	50,000
Technical Housing Services	130,000	-	-	-	130,000
Recon / Elev Manufactured Home	110,000	-	-	-	110,000
Rehabilitation	45,000	1,617	-	1,617	43,383
Reconstruction Single Family Home	105,000	1,389	468	1,857	103,143
Recon - Elev Single Family Home	424,200	124,753	270,349	395,102	29,098
Rehab - Elev Single Family Home	103,000	800	-	800	102,200
Total expenditures	1,000,000	130,759	273,489	404,248	595,752
Revenues over (under) expenditures	\$ -	\$ (7,506)	(55,462)	\$ (62,968)	\$ (62,968)
Fund balance, beginning			(7,506)		
Fund balance, ending			\$ (62,968)		

Columbus County, North Carolina 2018 Urgent Repair Program Statement of Revenues, Expenditures, and Changes in Fund Balances - Budget and Actual For the Fiscal Year Ended June 30, 2020

	Project Authorization		Prior Years		Actual Current Year	Total o Date]	Variance Positive Negative)
Revenues:								
Urgent Repairs Program	\$	200,000	\$ 50,000	\$		\$ 50,000	\$	(150,000)
Total revenues		200,000	 50,000			 50,000		(150,000)
Expenditures: Urgent Repair Expenditures Total expenditures		200,000	 12,120 12,120		37,996 37,996	 50,116 50,116	_	149,884 149,884
Revenues over (under) expenditures	\$	-	\$ 37,880		(37,996)	\$ (116)	\$	(116)
Fund balance, beginning					37,880			
Fund balance, ending				\$	(116)			

Columbus County, North Carolina HMGP Florence - Special Revenue Fund Statement of Revenues, Expenditures, and Changes in Fund Balances - Budget and Actual For the Fiscal Year Ended June 30, 2020

			Actual		Variance
	Project	Prior	Current	Total	(Positive)
	Authorization	Years	Year	to Date	Negative
Revenues:					
HMGP Grant Revenue	\$ 1,172,808	\$ -	\$ -	\$ -	\$ (1,172,808)
FEMA PG	211,688				(211,688)
Total revenues	1,384,496				(1,384,496)
Expenditures:					
Legal Fees - Closing Cost	18,000	-	-	-	18,000
Recording Fees	600	-	-	-	600
Title Work	7,200	-	-	-	7,200
Pre-Mitigation Work	14,400	-	-	-	14,400
Third Appraisals	12,000	-	-	-	12,000
Demolition	211,688	-	5,760	5,760	205,928
Appraisals	12,000	-	4,000	4,000	8,000
Project Management	55,848	-	-	-	55,848
Adjusted Property Values	1,052,760				1,052,760
Total expenditures	1,384,496		9,760	9,760	1,374,736
Revenues over (under) expenditures			(9,760)	(9,760)	(9,760)
Other Financing Sources (Uses):					
Transfer from General Fund					
Revenues and Other Financing Sources					
Over (Under) Expenditures and Other Uses	\$ -	\$ -	(9,760)	\$ (9,760)	\$ (9,760)
Fund balance, beginning					
Fund balance, ending			\$ (9,760)		

Columbus County, North Carolina COVID 19 Pandemic - Health - Special Revenue Fund Statement of Revenues, Expenditures, and Changes in Fund Balances - Budget and Actual For the Fiscal Year Ended June 30, 2020

			Actual		Variance
	Project	Prior	Current	Total	(Positive)
	Authorization	Years	Year	to Date	Negative
Revenues:					
COVID 19 Grant Revenue	\$ 76,466	\$ -	\$ 61,089	\$ 61,089	\$ (15,377)
Total revenues	76,466	-	61,089	61,089	(15,377)
Expenditures:					
Salaries and Benefits	42,750	-	59,909	59,909	(17,159)
Supplies	31,216	-	1,180	1,180	30,036
Travel	2,500	-	-	-	2,500
Total expenditures	76,466		61,089	61,089	15,377
Revenues over (under) expenditures					
Other Financing Sources (Uses): Transfer from General Fund					
Revenues and Other Financing Sources Over (Under) Expenditures and Other Uses	\$ -	\$ -	-	\$ -	\$ -
Fund balance, beginning					
Fund balance, ending			\$ -		

Columbus County, North Carolina CARES ACT Funds - Special Revenue Fund Statement of Revenues, Expenditures, and Changes in Fund Balances - Budget and Actual For the Fiscal Year Ended June 30, 2020

			Actual		Variance
	Project	Prior	Current	Total	(Positive)
	Authorization	Years	Year	to Date	Negative
Revenues:					
COVID 19 Grant Revenue	\$ 1,153,133	\$ -	\$ 387,256	\$ 387,256	\$ (765,877)
Total revenues	1,153,133		387,256	387,256	(765,877)
Expenditures:					
Salaries and Benefits	-	-	-	-	-
Supplies	30,000	-	2,195	2,195	27,805
Contract Services	219,058	-	48,791	48,791	170,267
Equipment	120,000	-	5,294	5,294	114,706
Construction Contract	453,099	-	-	-	453,099
Allocation to Other Governments	330,976		330,976	330,976	
Total expenditures	1,153,133		387,256	387,256	765,877
Revenues over (under) expenditures					
Other Financing Sources (Uses):					
Transfer from General Fund					
Revenues and Other Financing Sources					
Over (Under) Expenditures and Other Uses	\$ -	\$ -	-	\$ -	\$ -
Fund balance, beginning					
Fund balance, ending			\$ -		

Columbus County, North Carolina COVID 19 Pandemic- Special Revenue Fund Statement of Revenues, Expenditures, and Changes in Fund Balances - Budget and Actual For the Fiscal Year Ended June 30, 2020

					Actual			,	Variance	
		Project	P	rior	Current	То	tal	,	Positive)	
	Au	thorization	Y	ears	Year	to Date		Negative		
Revenues:										
Federal Shared Revenues	\$	85,283	\$	-	\$ -	\$	-	\$	(85,283)	
State Shared Revenues		28,427			 				(28,427)	
Total revenues		113,710			 				(113,710)	
Expenditures:										
Salaries and Benefits		-		-	471		471		(471)	
Supplies		111,210		-	92,192	9	2,192		19,018	
Travel		-			5,869		5,869		(5,869)	
Maintenance and Repairs		2,500			10,975	1	0,975		(8,475)	
Total expenditures		113,710			109,507	10	9,507		4,203	
Revenues over (under) expenditures					 (109,507)	(10	9,507)		(109,507)	
Other Financing Sources (Uses): Transfer from General Fund					 					
Revenues and Other Financing Sources Over (Under) Expenditures and Other Uses	\$	<u>-</u>	\$		(109,507)	\$ (10	9,507)	\$	(109,507)	
Fund balance, beginning										
Fund balance, ending					\$ (109,507)					

Columbus County, North Carolina NCHFA 2019 Single Family Rehab - Special Revenue Fund Statement of Revenues, Expenditures, and Changes in Fund Balances - Budget and Actual For the Fiscal Year Ended June 30, 2020

	Project Authorization	Prior Years	Actual Current Year	Total to Date	Variance Positive (Negative)
Revenues:					
Single Family Rehabilitation Grant	\$ 190,000	\$ -	\$ -	\$ -	\$ (190,000)
Total revenues	190,000				(190,000)
Expenditures: Soft cost Hard cost Total expenditures	50,000 140,000 190,000	- - -	150	150	49,850 140,000 189,850
Revenues over (under) expenditures	\$ -	\$ -	(150)	\$ (150)	\$ (150)
Fund balance, beginning Fund balance, ending			\$ (150)		

Columbus County, North Carolina Debt Service Fund Statement of Revenues, Expenditures, and Changes in Fund Balances - Budget and Actual For the Fiscal Year Ended June 30, 2020

D	Budget	Actual	Variance Positive (Negative)
Revenues: Restricted intergovernmental	\$ -	\$ -	\$ -
Restricted intergovernmental Restricted Sales Tax	277,726	277,726	5 -
Total revenues			
Total revenues	277,726	277,726	
Expenditures:			
Principal	1,238,836	893,688	345,148
Interest and fees	683,961	172,454	511,507
Total expenditures	1,922,797	1,066,142	856,655
Revenues over (under) expenditures	(1,645,071)	(788,416)	856,655
Other financing sources (uses):			
Transfer from General Fund	788,433	788,433	-
Transfer from Water Districts	856,638	_	(856,638)
Total other financing sources (uses)	1,645,071	788,433	(856,638)
Revenues and other financing sources			
over (under) expenditures and other uses	<u>\$</u> -	17	\$ 17
Fund balance, beginning		(436,048)	
Fund balance, ending		\$ (436,031)	

CAPITAL PROJECTS FUND

Capital Projects Funds are used to account for the acquisition and construction of major capital facilities other than those financed by proprietary funds.

Columbus County, North Carolina Non-Major Capital Projects Fund Combining Balance Sheets June 30, 2020

		Airport	Co	ourthouse nstruction Project	Re	urthouse novation tal Project	E911 Project - Radio	. <u> </u>	E911 Project - Aging		blic School nds Capital Project	VIPER Paging System	Total
ASSETS Cash and cash equivalents	\$	154,194	\$	250,705	\$	_	\$ -	\$	_	\$	375,595	\$ -	\$ 780,494
Restricted cash	ψ	-	Ψ	230,703	Ψ	-	J -	Ψ	-	Ψ	373,393 -	1,596,331	1,596,331
Accounts receivable (net)		30,000		-		-	-		-		-	-	30,000
Due from other governments												230,233	230,233
Total assets		184,194		250,705	\$		\$ -	\$		\$	375,595	\$1,826,564	\$ 2,637,058
LIABILITIES AND FUND BALL Liabilities: Accounts payable and	ANCI	ES											
accrued liabilities	\$	_	\$	2,839	\$	_	\$ -	\$	570	\$	310,143	\$ -	\$ 313,552
Due to other funds		_		-		317,551	-		26,027		-	719,001	1,062,579
Total liabilities		-		2,839		317,551			26,597		310,143	719,001	1,376,131
Fund balances: Restricted:													
Airport improvements		184,194		-		_	-		-		-	-	184,194
Public Safety		-		247,866		-	-		-		65,452	1,107,563	1,420,881
Unassigned		<u>-</u>		-		(317,551)			(26,597)		-		(344,148)
Total fund balances		184,194		247,866		(317,551)			(26,597)		65,452	1,107,563	1,260,927
Total liabilities and fund													
balances	\$	184,194	_\$_	250,705	\$	-	\$ -			\$	375,595	\$ 1,826,564	\$ 2,637,058

Columbus County, North Carolina Non-Major Capital Projects Fund Combining Statement of Revenues, Expenditures, and Changes in Fund Balances For the Year Ended June 30, 2020

	Airport Improvements	Courthouse Construction Project	Courthouse Renovation Capital Project	E911 Project - Radio	E911 Project - Aging	Public School Bonds Capital Project	VIPER Paging System	Total
Revenues:								
Restricted intergovernmental	\$ 237,182	\$ -	\$ -	\$ -	\$ -	\$ -	\$ -	\$ 237,182
Investment earnings	-	-	-	-	-	-	64	64
Miscellaneous	10,218							10,218
Total revenues	247,400	-					64	247,464
Expenditures:								
Education	-	-	-	-	-	-	-	-
Cultural and recreational	-	-	-	-	-	-	-	-
Public Safety	-	-	-	-	-	-	3,412,191	3,412,191
Capital outlay	205,610	72,457	12,060					290,127
Total expenditures	205,610	72,457	12,060	-	-		3,412,191	3,702,318
Revenues over (under) expenditures	41,790	(72,457)	(12,060)	-	-	-	(3,412,127)	(3,454,854)
Other financing sources (uses):								
Transfers in (out)	52,367	-	-	379,845	-	_	-	432,212
Debt Proceeds							4,519,690	4,519,690
Total other financing sources (uses)	52,367			379,845			4,519,690	4,951,902
Net change in fund balances	94,157	(72,457)	(12,060)	379,845	-	-	1,107,563	1,497,048
Fund balances, beginning	90,037	320,323	(305,491)	(379,845)	(26,597)	65,452		(236,121)
Fund balances, ending	\$ 184,194	\$ 247,866	\$ (317,551)	\$ -	\$ (26,597)	\$ 65,452	\$1,107,563	\$ 1,260,927

Columbus County, North Carolina Airport Development - Capital Project Fund Schedule of Revenues, Expenditures, and Changes in Fund Balances - Budget and Actual From Inception and for the Fiscal Year Ended June 30, 2020

			Act	ual		Variance
	Project	Prior	Current	Closed Out	Total	Positive
	Authorization	Years	Year	Projects	to Date	(Negative)
Revenues:						
NCDOT Airport Grant (36237.53.7.1)	\$ -	\$ 3,776	\$ -	\$ (3,776)	\$ -	\$ -
NCDOT Airport Grant (36244.18.7.1)	-	146,173	-	(146,173)	-	-
NCDOT Airport Grant (36244.18.7.2)	-	35,942	-	(35,942)	-	-
NCDOT Airport Grant (36244.18.8.2)	157,010	27,642	115,587	-	143,229	(13,781)
NCDOT Airport Grant (36237.53.12.1)	-	630,359	-	(630,359)	-	-
NCDOT Airport Grant (36237.53.13.1)	-	2,762,152	-	(2,762,152)	=	-
NCDOT Airport Grant (36237.53.15.1)	73,468	-	64,449	-	64,449	(9,019)
NCDOT Airport Grant (36244.18.6.1)	-	525,224	-	(525,224)	-	-
NCDOT Airport Grant (36244.18.8.1)	155,000	4,632	57,146	-	61,778	(93,222)
Miscellaneous	-	13,350	10,218	(13,357)	10,211	10,211
Total revenues	385,478	4,149,250	247,400	(4,116,983)	279,667	(105,811)
Expenditures:						
Airport improvements	-	3,679,994	-	(3,679,994)	-	-
Professional services	393,642	503,440	205,610	(508,840)	200,210	193,432
Administrative costs	-	_	-	-	-	-
Total expenditures	393,642	4,183,434	205,610	(4,188,834)	200,210	193,432
Revenues over (under) expenditures	(8,164)	(34,184)	41,790	71,851	79,457	87,621
Other financing sources:						
Transfers from General Fund	8,164	124,218	52,367	(71,851)	104,734	96,570
Total other financing sources	8,164	124,218	52,367	(71,851)	104,734	96,570
Revenues and other sources over						
(under) expenditures	\$ -	\$ 90,034	\$ 94,157	\$ -	\$ 184,191	\$ 184,191

Columbus County, North Carolina Courthouse Construction Project - Capital Projects Fund Schedule of Revenues, Expenditures, and Changes in Fund Balances - Budget and Actual From Inception and for the Fiscal Year Ended June 30, 2020

			Actual		Variance
	Project Authorization	Prior Years	Current Year	Total to Date	Positive (Negative)
Revenues:					
Investment earnings	\$ 1,000	\$ -	\$ -	\$ -	\$ (1,000)
Sales & Use Tax Refunds	184,319	-	-	-	(184,319)
Miscellaneous	27,862	-	-	-	(27,862)
Total revenues	213,181				(213,181)
Expenditures:					
Construction	8,456,700	186,234	72,007	258,241	8,198,459
Engineering/Architect fees	653,013	-	-	-	653,013
Contracts	326,987	-	450	450	326,537
Relocation expense	-	-	_	-	-
Furniture, Fixtures, Equipment	467,300	93,242	_	93,242	374,058
Contingency	302,951	-	_	· -	302,951
Total expenditures	10,206,951	279,476	72,457	351,933	9,855,018
Revenues over (under) expenditures	(9,993,770)	(279,476)	(72,457)	(351,933)	9,641,837
Other financing sources:					
Debt proceeds	9,000,000	-	-	-	(9,000,000)
Transfer from general fund	993,770	599,798	_	599,798	(393,972)
Total other financing sources	9,993,770	599,798		599,798	(9,393,972)
Revenues and other sources over					
(under) expenditures	\$ -	\$ 320,322	\$ (72,457)	\$ 247,865	\$ 247,865

Columbus County, North Carolina Courthouse Renovation Capital Project Schedule of Revenues, Expenditures, and Changes in Fund Balances - Budget and Actual From Inception and for the Fiscal Year Ended June 30, 2020

	Project Authorization	Prior Years	Actual Current Year	Total to Date	Variance Positive (Negative)
Revenues:					
Investment earnings	\$ -	\$ -	\$ -	\$ -	\$ -
Total revenues		-			
Expenditures:					
Construction	-	-	-	-	-
Engineering/Architect fees	298,263	285,762	12,060	297,822	441
Contingency	545	1,444	-	1,444	(899)
Furniture, Fixtures, Equipment	18,285	18,285	-	18,285	· -
Total expenditures	317,093	305,491	12,060	317,551	(458)
Revenues over (under) expenditures	(317,093)	(305,491)	(12,060)	(317,551)	(458)
Other financing sources:					
Debt proceeds	-	-	-	_	-
Transfer from Transportation Fund	317,093	_	-	-	(317,093)
Total other financing sources	317,093	-	-	_	(317,093)
Revenues and other sources over					
(under) expenditures	\$ -	\$ (305,491)	\$ (12,060)	\$ (317,551)	\$ (317,551)

Columbus County, North Carolina Columbus County - E911 Project - Radio Communications - Capital Project Schedule of Revenues, Expenditures, and Changes in Fund Balances - Budget and Actual From Inception and for the Fiscal Year Ended June 30, 2020

			Actual		Variance
	Project	Prior	Current	Total	Positive
	Authorization	Years	Year	to Date	(Negative)
Revenues:					
NC 911 Board revenues	\$ 905,000	\$ -	\$ -	\$ -	\$ (905,000)
Miscellaneous revenue	90,013	10,696	-	10,696	(79,317)
Total revenues	995,013	10,696	-	10,696	(984,317)
Expenditures:					
Capital outlay	2,180,395	542,622	-	542,622	1,637,773
Contingency	5,000	-	_	-	5,000
Total expenditures	2,185,395	542,622		542,622	1,642,773
Revenues over (under) expenditures	(1,190,382)	(531,926)		(531,926)	658,456
Other financing sources:					
Transfer to (from)E-911 Fund	-	-	-	=	=
Transfer to (from) Transportation Fund	28,000	14,000	-	14,000	(14,000)
Transfer (to) from General Fund	844,445	138,081	379,845	517,926	(326,519)
Appropriated fund balance	317,937	-	_	-	(317,937)
Total other financing sources	1,190,382	152,081	379,845	531,926	(658,456)
Revenues and other sources over					
(under) expenditures	\$ -	\$ (379,845)	\$ 379,845	\$ -	\$ -

Columbus County, North Carolina Columbus County - E911 Project - Aging - Capital Project Schedule of Revenues, Expenditures, and Changes in Fund Balances - Budget and Actual From Inception and for the Fiscal Year Ended June 30, 2020

	Project Authorization	Prior Years	Actual Current Year	Total to Date	Variance Positive (Negative)
Revenues:	¢.	¢.	ф	Ф	¢.
NC 911 Board revenues	\$ -	\$ -	\$ -	\$ -	\$ -
Miscellaneous revenue					
Total revenues					
Expenditures:					
Capital outlay	543,938	298,566	-	298,566	245,372
Total expenditures	543,938	298,566		298,566	245,372
Revenues over (under) expenditures	(543,938)	(298,566)		(298,566)	245,372
Other financing sources:					
Transfer to (from) E-911 Fund	543,938	271,969	_	271,969	(271,969)
Appropriated fund balance	-	- ,	-	- y	-
Total other financing sources	543,938	271,969		271,969	(271,969)
Revenues and other sources over					
(under) expenditures	\$ -	\$ (26,597)	\$ -	\$ (26,597)	\$ (26,597)

Columbus County, North Carolina Public Schools Bonds Capital Project Fund Statement of Revenues, Expenditures, and Changes in Fund Balances - Budget and Actual From Inception and for the Fiscal Year Ended June 30, 2020

				A	ctual			Va	riance
	Pro	ject	Prior	Cu	rrent	Т	`otal	Po	ositive
	Author	rization	 Years	Y	ear	to	Date	_(Ne	egative)
Revenues:									
Restricted intergovernmental:									
Public School Building	\$	-	\$ -	\$	-	\$	-	\$	-
Lottery Distribution		-	7,022		-		7,022		7,022
Restricted Sales Tax			 						-
Total revenues			 7,022				7,022		7,022
Expenditures:									
Lottery Disbursement		_	7,022		_		7,022		(7,022)
Capital Outlay - SCC		_	-		_		-		-
Capital Outlay - Public Schools			 						-
Total expenditures			 7,022				7,022		(7,022)
Revenues over (under) expenditures									_
Other financing sources:									
Transfer from General Fund		-	-		-		-		-
Total other financing sources		-	-		-		-		-
Revenues and other sources over									
(under) expenditures	\$	-	\$ -	\$	-	\$	-	\$	-

Columbus County, North Carolina VIPER Paging System - Capital Project Fund Statement of Revenues, Expenditures, and Changes in Fund Balances - Budget and Actual From Inception and for the Fiscal Year Ended June 30, 2020

				Actı	ıal			Variano	ce
	Project	Pric	or	Curr	ent	To	otal	Positiv	/e
	Authorization	Yea	rs	Yea	ar	to l	Date	(Negativ	ve)
Revenues:									
Restricted intergovernmental:									
911 Funding	\$ 574,572	\$	-	\$	-	\$	-	\$ (574,5	572)
Interest earnings					64		64		64
Total revenues	574,572				64		64	(574,5	508)
Expenditures:									
Engineer/Design	857,586		-	1	,336		1,336	856,2	250
Equipment	4,015,563		-	3,410	,855	3,4	10,855	604,7	708
Contracts	113,972		-		_		-	113,9	972
Contingency	20,000							20,0	000
Total expenditures	5,007,121			3,412	2,191	3,4	12,191	1,594,9	930
Revenues over (under) expenditures	(4,432,549)			(3,412	2,127)	(3,4	12,127)	1,020,4	422
Other financing sources:									
Transfer from General Fund	390,000		_		_		-	(390,0	000)
Loan Proceeds	4,042,549			4,519	,690	4,5	19,690	477,1	141
Total other financing sources	4,432,549			4,519	,690	4,5	19,690	87,1	141
Revenues and other sources over									
(under) expenditures	\$ -	\$		\$ 1,107	,563	\$ 1,10	07,563	\$ 1,107,5	563

ENTERPRISE FUND

Enterprise Funds are used to account for operations that are financed and operated in a manner similar to private business enterprises - where the intent of the governing body is that the costs of providing goods and services to the general public on a continuing basis be financed or recovered primarily through user charges; or where the governing body has decided that periodic determination of net income is appropriate for accountability purposes.

Columbus County, North Carolina Proprietary Funds Combining Statement of Net Position June 30, 2020

			MAJOR			NON-M	AJOR	
	Solid Waste	Water District II	Water District III	Water District IV	Water District V	Water District I	Section 8 Housing	Total
ASSETS				_			<u>.</u>	
Current assets:								
Cash and Investments	\$ 7,255,489 \$	655,049 \$	830,779 \$	597,496	\$ 2,013,803 \$	1,684,600 \$	809,917 \$	13,847,133
Taxes Receivable	811,880	-	-	-	-	-	-	811,880
Accounts Receivable (net)	221,932	159,185	75,762	158,390	361,084	68,243	-	1,044,596
Due from other governments	-	6,064	-	11,785	1,009	2,592	665	22,115
Due from Districts - Current LOBS	<u>-</u> _			<u> </u>		<u>-</u>		-
Total	8,289,301	820,298	906,541	767,671	2,375,896	1,755,435	810,582	15,725,724
Noncurrent assets:								
Restricted - Cash	-	96,200	47,867	120,552	39,375	57,125	-	361,119
Capital assets:								
Land and construction in process	579,836	285,555	25,931	1,804,403	1,451,344	25,931	-	4,173,000
Other capital assets, net of depreciation	1,286,690	5,548,152	4,213,983	10,505,817	6,352,246	1,703,122	16,083	29,626,093
Total capital assets	1,866,526	5,833,707	4,239,914	12,310,220	7,803,590	1,729,053	16,083	33,799,093
Total noncurrent assets	1,866,526	5,929,907	4,287,781	12,430,772	7,842,965	1,786,178	16,083	34,160,212
Total Assets	10,155,827	6,750,205	5,194,322	13,198,443	10,218,861	3,541,613	826,665	49,885,936
DEFENDED OVERVOUS OF DESCAVE OF								
DEFERRED OUTFLOWS OF RESOURCES	41,572	22,974	13,924	14.770	5 014	16.014	20.440	143,525
Pension deferrals	41,372		52,777	14,779	5,814	16,014	28,448	166,033
Deferred charge on refunding OPEB deferrals	6,631	65,112 1,983	1,227	930	48,144 579	1,278	-)
Total deferred outflows of resources	48,203	90,069	67,928	15,709	54,537	17,292	28,448	12,628 322,186
Total deferred outflows of resources	48,203	90,069	67,928	15,/09	34,337	17,292	28,448	322,180
LIABILITIES								
Current liabilities:								
Accounts payable and accrued liabilities	388,472	35,859	20,992	365,629	10,910	24,126	11,994	857,982
Accrued Interest	-	18,249	12,839	14,138	12,752	-	-	57,978
Due to other funds	-	-	-	-	-	-	-	-
Limited Obligation Bonds	-	150,000	120,000	-	90,000	-	-	360,000
Current Portion of Long-Term Debt		56,554	8,253	90,000	3,937	<u>-</u>		158,744
Total current liabilities	388,472	260,662	162,084	469,767	117,599	24,126	11,994	1,434,704
Noncurrent liabilities:								
Customer deposits	-	96,200	47,867	59,210	39,375	57,125	-	299,777
OPEB Liability	961,207	205,673	138,514	109,133	50,369	113,330	-	1,578,226
Compensated absences	16,552	8,530	6,988	7,925	4,937	2,444	11,443	58,819
Net pension liability	65,397	36,141	21,904	23,250	9,146	25,191	44,752	225,781
Limited Obligation Bonds	-	4,460,000	3,605,000	-	3,710,000	-	-	11,775,000
Bonds, notes and leases payable		996,659	165,058	4,810,000	94,491			6,066,208
Total noncurrent liabilities	1,043,156	5,803,203	3,985,331	5,009,518	3,908,318	198,090	56,195	20,003,811
Total Liabilities	1,431,628	6,063,865	4,147,415	5,479,285	4,025,917	222,216	68,189	21,438,515
DEFERRED INFLOWS OF RESOURCES								
Pension deferrals	370	205	124	132	52	143	253	1,279
OPEB deferrals	188,671	40,371	27,188	21,421	9,887	22,245	-	309,783
Total deferred inflows of resources	189,041	40,576	27,312	21,553	9,939	22,388	253	311,062
NET POSITION								
Net investment in capital assets	1,866,526	170,494	341,603	7,410,220	3,905,162	1,729,053	16,083	15,439,141
Restricted for Capital Projects	-,,			-,,		-		
Unrestricted	6,716,835	565,339	745,920	303,094	2,332,380	1,585,248	770,588	13,019,404
Total Net Position	\$ 8,583,361			7,713,314	\$ 6,237,542 \$	3,314,301 \$	786,671 \$	28,458,545

Columbus County, North Carolina Proprietary Funds Combining Statement of Revenues and Expenditures For The Fiscal Year Ended June 30, 2020

				MAJOR			NON-	NON-MAJOR			
		Solid	Water	Water	Water	Water	Water	Section 8			
		Waste	District II	District III	District IV	District V	District I	Housing	Total		
Revenues:											
Operating Revenues:											
Charges for Services	\$	5,291,134 \$	911,529 \$			\$ 865,822		\$ - \$	-))		
Water Taps & Reconnection Fees		-	68,910	26,850	43,710	27,840	53,555	-	220,865		
Sewer Sales		-	-	-	-	48,475	-	-	48,475		
Special District Taxes		-	22,395	789	-	-	-	-	23,184		
Miscellaneous Revenue			1,820	13,253	13,864	68	3,120	158	32,283		
Total Operating Revenues	-	5,291,134	1,004,654	645,196	767,369	942,205	611,657	158	9,262,373		
Expenditures:											
Operating Expenses:											
Salaries and employee benefits		369,229	128,227	76,744	66,923	33,314	88,164	168,416	931,017		
Contract Services		4,058,864	31,296	18,965	18,203	8,817	134,736	-	4,270,881		
Supplies		720	67,201	40,801	32,159	19,090	47,378	-	207,349		
Maintenance and repairs/service		28,998	41,571	21,610	47,449	13,579	16,811	-	170,018		
Gas Plant Operations		2,786	-	-	-	-	-	-	2,786		
Utilities		_	46,580	18,668	30,071	1,174	3,324	-	99,817		
Water purchases		-	-	-	-	_	97,849	-	97,849		
Contract sewer purchases		-	-	-	-	46,897	-	-	46,897		
Depreciation		67,467	495,475	206,070	378,645	220,618	103,607	2,838	1,474,720		
Indirect Cost to General Fund		60,879	23,373	15,013	15,441	26,187	19,864	23,142	183,899		
Housing assistance payments		-	-	-	-	_	-	1,564,465	1,564,465		
Other departmental expenditures		106,588	34,680	17,309	16,463	6,730	35,596	19,406	236,772		
Capital Outlay (noncapitalized)		_	35,556	14,857	109,893	14,857	-	-	175,163		
Total Expenditures		4,695,531	903,959	430,037	715,247	391,263	547,329	1,778,267	9,461,633		
Operating income (loss)		595,603	100,695	215,159	52,122	550,942	64,328	(1,778,109)	(199,260)		
Nonoperating Revenues (Expenses)											
Interest Earned on Investments		_	_	_	_	_	_	366	366		
White Goods Sales Recycles		28,712	_	_	_	_	_	-	28,712		
State Aid		103,296	_	_	_	_	_	_	103,296		
Operating subsidy - HUD		-	_	_	_	_	_	1,864,680	1,864,680		
Interest Expense and Bond Issuance								1,001,000	1,001,000		
Cost		-	(219,340)	(152,540)	(172,452)	(154,131)	-	-	(698,463)		
Grant Proceeds		-	-	-	-	-	-	45,646	45,646		
Miscellaneous Revenue		8,169	-	-	_	-	-	1,609	9,778		
Total Nonoperating Revenues		<u> </u>									
(Expenses)		140,177	(219,340)	(152,540)	(172,452)	(154,131)	-	1,912,301	1,354,015		
Income (Loss) before contributions		<u> </u>									
and transfers		735,780	(118,645)	62,619	(120,330)	396,811	64,328	134,192	1,154,755		
Transfers in (out)											
Capital Contributions		-	-	-	999,312	-	69,148	-	1,068,460		
Change in net position		735,780	(118,645)	62,619	878,982	396,811	133,476	134,192	2,223,215		
Change in net position		133,100	(110,043)	02,019	0/0,902	390,011	133,470	134,172	2,223,213		
Total net position, Beginning	_	7,847,581	854,478	1,024,904	6,834,332	5,840,731	3,180,825	652,479	26,235,330		
Total net position, End of Year	\$	8,583,361 \$	735,833 \$	1,087,523	\$ 7,713,314	\$ 6,237,542	\$ 3,314,301	\$ 786,671 \$	28,458,545		

Columbus County, North Carolina Solid Waste - Enterprise Fund Statement of Revenues and Expenditures Budget and Actual (Non GAAP) For The Fiscal Year Ended June 30, 2020

	Budget	Actual	Variance Positive (Negative)
Revenues:			
Operating Revenues	\$ 5,123,950 \$	5,291,134	\$167,184
Total operating revenues	5,123,950	5,291,134	167,184
Nonoperating revenues:			
Interest Earned on Investments	-	-	-
White Goods Sales Recycles	26,000	28,712	2,712
State Aid - Tire Disposal	65,000	77,735	12,735
State Aid - White Goods	20,000	25,561	5,561
Miscellaneous Revenue Total Nonoperating Revenues	111,000	8,169 140,177	8,169 29,177
Total Nonoperating Revenues	111,000	140,177	29,177
Total Revenues	5,234,950	5,431,311	196,361
Expenditures:			
Solid Waste Operations:			
Salaries and employee benefits	330,430	404,940	(74,510)
Contract Services	3,959,274	4,058,864	(99,590)
Supplies	4,000	720	3,280
Maintenance and repairs Gas Plant Operations	71,950	28,998	42,952
Contribution of Indirect Cost	20,000 64,687	2,786 60,879	17,214 3,808
Other departmental expenditures	173,400	106,588	66,812
Total solid waste operations	4,623,741	4,663,775	(40,034)
Capital Outlay	331,105	7,196	323,909
Total Expenditures	4,954,846	4,670,971	283,875
Revenues over Expenditures	280,104	760,341	480,237
Other Financing Sources (Uses):			
Transfer to Solid Waste Project Fund	(1,088,895)	(1,088,895)	-
Fund Balance Appropriated	808,791		(808,791)
Total Other Financing Sources (Uses)	(280,104)	(1,088,895)	(808,791)
Revenues and other financing sources (uses)		(220 22.1)	
over expenditures	\$	(328,554)	\$ (328,554)
Reconciliation form budgetary basis (modifi accrual to full accrual:	ied)		
Revenues over Expenditures and other			
financing sources		(328,554)	
Capital Outlay		7,196	
Depreciation		(67,467)	
(Increase) decrease in deferred outflows	s of resources -		
pensions	C OPED	(2,408)	
(Increase) decrease in deferred outflows	s of resources - OPEB	20.500	
I (1): (1 1:11)		20,508	
Increase (decrease) in net pension liabili		17,455	
Increase (decrease) in net OPEB liability Increase (decrease) in deferred inflows of		(62,755)	
increase (decrease) in deferred inflows of	of resources - pensions	(333)	
Increase (decrease) in deferred inflows of	of resources - OPER	63,243	
Transfer - Project Fund (Ex E-3a)	or resources - OFED	1,088,895	
Total reconciling items		1,064,335	
Change in net position	\$	735,780	

Columbus County, North Carolina Transfer Station Project - Solid Waste Capital Project Schedule of Revenues, Expenditures and Changes in Fund Balance - Budget and Actual From Inception and for the Fiscal Year Ended June 30, 2020

	Project Authorization		_	Prior Current Years Year				Total to Date	Variance Positive Negative)
Expenditures:									
Construction	\$	925,000				\$ -		\$ -	\$ 925,000
Engineer Design/Survey		78,145		-		91,437		91,437	(13,292)
Inspection Fees		37,500				-		-	37,500
Permitting		2,000				-		-	2,000
Contingency		46,250				260		260	45,990
Total Expenditures		1,088,895	_	-	- :	91,697		91,697	997,198
Revenues Over (Under) Expenditures		(1,088,895)	_			(91,697)		(91,697)	997,198
Other Financing Sources (Uses): Transfer from Solid Waste Fund		1,088,895		-		1,088,895		1,088,895	 <u>-</u>
Total Other Financing Sources (Uses)		1,088,895	_	-		1,088,895		1,088,895	
Revenues and Other Sources Over (Under) Expenditures and Other Uses	\$		\$_	-	\$	997,198	\$	997,198	\$ 997,198

Columbus County, North Carolina General Water Fund - Enterprise Fund Statement of Revenues and Expenditures Budget and Actual (Non GAAP) For The Fiscal Year Ended June 30, 2020

	-	Budget	-	Actual	Variance Positive (Negative)
Revenues:					
Payment from Districts - Investment Income	\$	509,838	\$	509,838	\$ -
Payment from Districts - Principal		345,000		345,000	-
Total Revenues		854,838		854,838	
Expenditures: Debt Service Payments: Principal Interest Total Expenditures	-	345,000 509,838 854,838		345,000 509,838 854,838	- - - -
Revenues over Expenditures	-			-	
Other Financing Sources (Uses): Transfers from (to) Other Funds General Fund Fund Balance Appropriated	-	- -		- -	- -
Total Other Financing Sources (Uses)	-			-	
Revenues and other financing sources (uses) over expenditures	\$		\$	-	\$

Columbus County, North Carolina Water District I - Enterprise Fund Statement of Revenues and Expenditures Budget and Actual (Non GAAP) For The Fiscal Year Ended June 30, 2020

	Budget		Actual		Variance Positive (Negative)
Revenues:					
Operating Revenues:					
Water Sales \$	635,480	\$	537,327	\$	(98,153)
Water Taps & Reconnection Fees	56,000		53,555		(2,445)
Penalties	19,000		17,655		(1,345)
Miscellaneous Revenue	1,000	_	3,120	_	2,120
Total Operating Revenues	711,480	_	611,657		(99,823)
Total Revenues	711,480	_	611,657		(99,823)
Expenditures:					
Water Operations:					
Salaries and employee benefits	105,968		94,909		11,059
Contract Services	23,000		23,321		(321)
Supplies	64,871		47,378		17,493
Utilities	17,250		3,324		13,926
Maintenance and repairs/service	34,273		16,811		17,462
Water purchases	200,000		97,849		102,151
Contribution of Indirect Costs	25,155		19,864		5,291
Other departmental expenditures	97,355		35,596		61,759
Contingency	126,358	_	-		126,358
Total water operations expenditures	694,230	_	339,052		355,178
Capital Outlay	17,250	_	10,795		6,455
Total Expenditures	711,480	_	349,847		361,633
Revenues and other financing sources (uses)					
over expenditures \$:	261,810	\$:	261,810
Reconciliation form budgetary basis (modified accrual to full accrual:)				
Revenues and other financing sources (uses)					
over expenditures		_	261,810		
Capital Outlay			10,795		
Depreciation			(103,607)		
(Increase) decrease in deferred outflows of	f resources -				
pensions			2,797		
(Increase) decrease in deferred outflows of	f resources - OPE	В	1,921		
(increase) decrease in deferred outflows of			2,164		
· · · · · · · · · · · · · · · · · · ·					
Increase (decrease) in net pension liability					
Increase (decrease) in net pension liability Increase (decrease) in net OPEB liability	esources - pension	ns	(7,399)		
Increase (decrease) in net pension liability	esources - pension	ns			
Increase (decrease) in net pension liability Increase (decrease) in net OPEB liability			(7,399)		
Increase (decrease) in net pension liability Increase (decrease) in net OPEB liability Increase (decrease) in deferred inflows of r			(7,399) (195)		
Increase (decrease) in net pension liability Increase (decrease) in net OPEB liability Increase (decrease) in deferred inflows of r Increase (decrease) in deferred inflows of r			(7,399) (195) 7,457		
Increase (decrease) in net pension liability Increase (decrease) in net OPEB liability Increase (decrease) in deferred inflows of r Increase (decrease) in deferred inflows of r Restricted intergovernmental (Ex E-5a)			(7,399) (195) 7,457 69,148		

Columbus County, North Carolina Asset Inventory Grant (Water District I) - Capital Project Fund Schedule of Revenues, Expenditures and Changes in Fund Balance - Budget and Actual From Inception and for the Fiscal Year Ended June 30, 2020

	Project Authorization	_	Prior Years	_	Actual Current Year		Total to Date	-	Variance Positive (Negative)
Revenues: NCDEQ Water Infrastructure Grant	\$ 	\$ _		\$ _		\$_	69,148	\$ _	(80,852)
Total Revenue	150,000	_		-	69,148	-	69,148	-	(80,852)
Expenditures:									
Professional Services	2,250		2,250		-		2,250		-
Contracted Services	155,250	_		_	111,415	_	111,415	_	43,835
Total Expenditures	157,500	_	2,250	-	111,415	-	113,665	-	43,835
Revenues Over (Under) Expenditures	(7,500)	_	(2,250)	-	(42,267)	-	(44,517)	-	(37,017)
Other Financing Sources (Uses):									
Transfer from Water District	7,500	_		_		_		_	(7,500)
Total Other Financing Sources (Uses)	7,500	_		-	-	-	-	-	(7,500)
Revenues and Other Sources Over			(2.2.20)		(42.25=)				
(Under) Expenditures and Other Uses	\$ 	\$ =	(2,250)	\$ _	(42,267)	5 =	(44,517)	\$ _	(44,517)

Columbus County, North Carolina Water District I - Water Line Extensions - Capital Project Fund Schedule of Revenues, Expenditures and Changes in Fund Balance - Budget and Actual From Inception and for the Fiscal Year Ended June 30, 2020

			Actual							Variance	
	Project		Prior		Current		Closed Out		Total	Positive	
	Authorization		Years	_	Year		Project	-	to Date	(Negative)	
Expenditures:											
Design/Bid	\$ 17,350	\$	- 5	\$	23,081	\$	-	\$	23,081 \$	(5,731)	
Preparation Detailed Cost Estimate	36,250		-		2,740		-		2,740	33,510	
System Mapping	4,400		-		110		-		110	4,290	
Total Expenditures	58,000			_	25,931			-	25,931	32,069	
Revenues Over (Under) Expenditures	(58,000)			_	(25,931)			_	(25,931)	32,069	
Other Financing Sources (Uses):											
Transfer from WD I	58,000		-		_		-		-	(58,000)	
Total Other Financing Sources (Uses)	58,000			_	-			-		(58,000)	
Revenues and Other Sources Over											
(Under) Expenditures and Other Uses	\$ -	\$	- 5	\$	(25,931)	\$	-	\$	(25,931) \$	(25,931)	

Columbus County, North Carolina Water District II - Enterprise Fund Statement of Revenues and Expenditures Budget and Actual (Non GAAP) For The Fiscal Year Ended June 30, 2020

		Budget		Actual		Variance Positive (Negative)
Revenues:	_	8	_		-	(8)
Operating Revenues:						
Water Sales	\$	852,814	\$	911,529	\$	58,715
Water Taps & Reconnection Fees	Ψ	61,700	Ψ	68,910	Ψ	7,210
Special District Taxes		23,000		22,395		(605)
Penalties		1,500		1,347		(153)
Miscellaneous Revenue		6,000		473		(5,527)
Total Operating Revenues	_	945,014	_	1,004,654	-	59,640
1 6	_		_		-	,
Total Revenues	_	945,014	_	1,004,654	-	59,640
Expenditures:						
Water Operations:						
Salaries and employee benefits		152,042		138,723		13,319
Contract Services		33,625		31,296		2,329
Supplies		80,429		67,201		13,228
Utilities		49,750		46,580		3,170
Maintenance and Repairs		62,252		41,571		20,681
Contribution of Indirect Costs		22,150		23,373		(1,223)
Other departmental expenditures		62,097	_	34,680	_	27,417
Total Expenditures	_	462,345	_	383,424	_	78,921
Debt Service						
Principal		75,936		190,302		(114,366)
Interest	_	373,684	_	226,492	_	147,192
Total	_	449,620	_	416,794	_	32,826
Capital Outlay	_	93,049	_	51,044	_	42,005
Total Expenditures	_	1,005,014	_	851,262	_	153,752
Other Financing Sources (Uses): Transfers from (to) Other Funds						
General Fund						
Appropriated Fund Balance		60,000		_		(60,000)
Total Other Financing Sources (Uses)	_	60,000	_	-	-	(60,000)
Revenues and other financing sources (uses)						
over expenditures	\$			153,392	\$	153,392

Columbus County, North Carolina Water District II - Enterprise Fund Statement of Revenues and Expenditures Budget and Actual (Non GAAP) For The Fiscal Year Ended June 30, 2020

Budget Reconciliation form budgetary basis (modified) accrual to full accrual:	Actual	Variance Positive (Negative)
accrual to full accrual:		
Revenues over Expenditures and other		
financing sources	153,392	
	100 202	
Debt principal	190,302	
Capital outlay	15,488	
Depreciation	(495,475)	
Amortize Bond Premiums and Deferred Charges	7,152	
(Increase) decrease in deferred outflows of resources -		
pensions	5,130	
(Increase) decrease in deferred outflows of resources - OPEB	3,824	
Increase (decrease) in net pension liability	1,738	
Increase (decrease) in net OPEB liability	(13,428)	
Increase (decrease) in deferred inflows of resources - pension	s (300)	
Increase (decrease) in deferred inflows of resources - OPEB	13,532	
Capital Contributions (Ex E-6a)	<u> </u>	
Total reconciling items	(272,037)	
Change in net position	\$ (118,645)	

Columbus County, North Carolina Water Line Extension (WD II)- Helena Chemical - Capital Project Fund Schedule of Revenues, Expenditures and Changes in Fund Balance - Budget and Actual From Inception and for the Fiscal Year Ended June 30, 2020

	Project thorization	-	Prior Years	Current Year	Actua	Closed Out Project	To to D		Variance Positive (Negative)
Revenues:						_			
Grant Revenue	\$ 907,977	\$	- \$	_	\$	- :	\$	- \$	(907,977)
Duke Energy Grant Funds	20,000		20,000	-		-	20	0,000	-
Total Revenue	927,977		20,000	_		-	20),000	(907,977)
Expenditures:									
Construction Administration	148,500		29,000	1,000		-	30	0,000	118,500
Engineering / Design	90,600		80,100	10,500		-	90),600	-
Contract 2 - Well	822,700		126,690	-		-	126	5,690	696,010
Permits	3,000		1,621	-		-	1	,621	1,379
Contingency	 70,362	_	2,605	8,108			10),713	59,649
Total Expenditures	1,135,162		240,016	19,608		-	259	9,624	875,538
Revenues Over (Under) Expenditures	 (207,185)	-	(220,016)	(19,608)	. ,		(239	9,624)	(32,439)
Other Financing Sources (Uses): Transfer from General Fund Total Other Financing Sources (Uses)	 207,185 207,185		<u>-</u> <u>-</u>	<u>-</u>		<u>-</u>		<u>-</u>	(207,185) (207,185)
Revenues and Other Sources Over (Under) Expenditures and Other Uses	\$. \$ _	(220,016) \$	(19,608)	\$	<u> </u>	\$ (239	9,624) \$	(239,624)

Columbus County, North Carolina Water Line Extension (WD II) - Capital Project Fund Schedule of Revenues, Expenditures and Changes in Fund Balance - Budget and Actual From Inception and for the Fiscal Year Ended June 30, 2020

	Project Authorization		Prior Years								
Expenditures:											
Engineering / Design	17,350	¢	- \$	23,081	\$	_	\$	23.081 \$	(5,731)		
Preparation Detailed Cost	36,250	Φ	- ф	2,740	Φ	-	Φ	2,740	33,510		
±	· · · · · · · · · · · · · · · · · · ·		-	110		-		110			
System Mapping	4,400						-		4,290		
Total Expenditures	58,000		-	25,931			-	25,931	32,069		
Revenues Over (Under) Expenditures	(58,000)	<u>.</u> .	<u> </u>	(25,931)			_	(25,931)	32,069		
Other Financing Sources (Uses):											
Transfer from WD II	58,000		_	_		_		_	(58,000)		
							-	 -			
Total Other Financing Sources (Uses)	58,000		 -				-		(58,000)		
Revenues and Other Sources Over											
(Under) Expenditures and Other Uses \$		\$	- \$	(25,931)	\$		\$_	(25,931) \$	(25,931)		

Columbus County, North Carolina Water District III - Enterprise Fund Statement of Revenues and Expenditures Budget and Actual (Non GAAP) For The Fiscal Year Ended June 30, 2020

	_	Budget	_	Actual	 Variance Positive (Negative)
Revenues:					
Operating Revenues:					
Water Sales	\$	531,067	\$	604,304	\$ 73,237
Water Taps & Reconnection Fees		26,750		26,850	100
Special District Tax		1,000		789	(211)
Penalties		12,000		11,604	(396)
Miscellaneous Revenue	_	1,250	_	1,649	 399
Total Operating Revenues	_	572,067	_	645,196	 73,129
Total Revenues	_	572,067	_	645,196	 73,129
Expenditures:					
Water Operations:					
Salaries and employee benefits		92,148		83,476	8,672
Contract Services		22,100		18,965	3,135
Supplies		44,116		40,801	3,315
Utilities		17,000		18,668	(1,668)
Maintenance and repairs/service		32,660		21,610	11,050
Contribution of Indirect Costs		15,726		15,013	713
Other departmental expenditures	_	59,654	_	17,309	 42,345
Total Operating Expenditures	_	283,404	_	215,842	 67,562
Debt Service					
Principal		-		115,000	(115,000)
Interest		273,663		158,280	115,383
Total		273,663	_	273,280	383
Capital Outlay	_	105,000	_	24,244	 80,756
Total Expenditures	_	662,067	_	513,366	 148,701
Other Financing Sources (Uses):					
Transfers from (to) Other Funds					
General Fund		-		-	-
Appropriated Fund Balance		90,000		-	(90,000)
Total Other Financing Sources (Uses)	_	90,000	_	-	 (90,000)
Revenues and other financing sources (uses)					
over expenditures	\$			131,830	\$ 131,830

Columbus County, North Carolina Water District III - Enterprise Fund Statement of Revenues and Expenditures Budget and Actual (Non GAAP) For The Fiscal Year Ended June 30, 2020

Reconciliation form budgetary basis (modified) accrual to full accrual:

Revenues over Expenditures and other	
financing sources	131,830
Capital outlay	9,387
Debt Principal	115,000
Depreciation	(206,070)
Amortize Bond Premiums and Deferred Charges	5,740
(Increase) decrease in deferred outflows of resources -	
pensions	3,117
(Increase) decrease in deferred outflows of resources - OPEB	
	2,683
Increase (decrease) in net pension liability	1,044
Increase (decrease) in net OPEB liability	(9,043)
Increase (decrease) in deferred inflows of resources - pensions	
	(182)
Increase (decrease) in deferred inflows of resources - OPEB	9,114
Total reconciling items	(69,211)
Change in net position \$	62,619

Columbus County, North Carolina Water District III - Water Line Extension - Capital Project Fund Schedule of Revenues, Expenditures and Changes in Fund Balance - Budget and Actual From Inception and for the Fiscal Year Ended June 30, 2020

		Project Authorization	Prior Years	_	Actual Current Year	Total to Date	_	Variance Positive (Negative)	
Expenditures:									
Design/Bid	\$	17,350 \$	- \$	5	23,081 \$	23,081	\$	(5,731)	
Preparation Detailed Cost Estimate		36,250	-		2,740	2,740		33,510	
System Mapping		4,400	-		110	110		4,290	
Total Expenditures		58,000		_	25,931	25,931	_	32,069	
Revenues Over (Under) Expenditures		(58,000)		_	(25,931)	(25,931)	_	32,069	
Other Financing Sources (Uses):									
Transfer from WD III		58,000						(58,000)	
Total Other Financing Sources (Uses)		58,000		_	<u> </u>		_	(58,000)	
Revenues and Other Sources Over (Under) Expenditures and Other Uses	\$	- \$	\$	S _	(25,931) \$	(25,931)	\$_	(25,931)	

Columbus County, North Carolina Water District IV - Enterprise Fund Statement of Revenues and Expenditures Budget and Actual (Non GAAP) For The Fiscal Year Ended June 30, 2020

	_	Budget		Actual		Variance Positive (Negative)
Revenues:						
Operating Revenues:						
Water Sales	\$	581,725	\$	709,795	\$	128,070
Water Taps & Reconnection Fees		44,500		43,710		(790)
Penalties		14,500		13,795		(705)
Miscellaneous Revenue	_	2,200	_	69		(2,131)
Total Operating Revenues	_	642,925		767,369		124,444
Nonoperating revenues: Interest Earned on Investments	_	-		-		
Total Revenues		642,925		767,369		124,444
Expenditures:						
Water Operations:						
Salaries and employee benefits		69,109		74,540		(5,431)
Contract Services		20,000		18,203		1,797
Utilities		26,250		30,071		(3,821)
Supplies		53,077		32,159		20,918
Maintenance and repairs		56,745		47,449		9,296
Indirect Cost		18,178		15,441		2,737
Other departmental expenditures		94,141		16,463		77,678
Total Expenditures	_	337,500	_	234,326		103,174
Capital Outlay	_	141,250	. <u> </u>	116,933		24,317
Debt Service						
Principal		88,000		88,000		-
Interest		206,175		172,452		33,723
Total		294,175		260,452		33,723
Total Expenditures	_	772,925	_	611,711		161,214
Other Financing Sources (Uses): Transfers from (to) Other Funds						
General Fund		_		-		
Appropriated Fund Balance	_	130,000				(130,000)
Total Other Financing Sources (Uses)	_	130,000	_	-		(130,000)
Revenues and other financing sources				,	_	
(uses) over expenditures	\$ _	-	:	155,658	\$:	155,658

Columbus County, North Carolina Water District IV - Enterprise Fund Statement of Revenues and Expenditures Budget and Actual (Non GAAP) For The Fiscal Year Ended June 30, 2020

Reconciliation form budgetary basis (modified) accrual to full accrual:

155,658
88,000
7,040
(378,645)
(1,597)
2,151
7,113
(7,125)
(105)
7,180
999,312
723,324
878,982

Columbus County, North Carolina International Logistics Park Sewer Project (WD IV) - Capital Project Fund Schedule of Revenues, Expenditures and Changes in Fund Balance - Budget and Actual From Inception and for the Fiscal Year Ended June 30, 2020

		Actual							nce	
	Project		Prior	Current		Closed Out	Total	Positi	Positive	
	Authorization	1	Years	Year		Project	to Date	(Negat	ive)	
Revenues:										
NC Dept of Commerce - IDF Utility	\$ 2,120,93	8 \$	- \$	999,312	\$	- :	999,312	(1,121	,626)	
Total Revenue	2,120,93	8		999,312			999,312	(1,121	,626)	
Expenditures:										
Engineer / Architect Fees	149,00)	95,500	61,280		_	156,780	(7	7,780)	
Inspection Fees	80,08		-	_		_	-	`	0,080	
Sewer Construction	1,856,40		_	1,462,267		_	1,462,267		1,135	
Grant Administration	50,00		15,000	7,500		_	22,500		7,500	
Contingency	92,82		,	- ,		_	,		2,820	
Total Expenditures	2,228,30	_	110,500	1,531,047			1,641,547		5,755	
•		_								
Revenues Over (Under) Expenditures	(107,36	<u>4)</u>	(110,500)	(531,735)			(642,235)	(534	1,871)	
Odlan Einen in Senner (Han).										
Other Financing Sources (Uses): Transfer from General Fund	107.26	4	107.264				107.264			
	107,36		107,364	<u>-</u>			107,364			
Total Other Financing Sources (Uses)	107,36	+	107,364				107,364			
Revenues and Other Sources Over										
(Under) Expenditures and Other Uses	\$	- \$	(3,136) \$	(531,735)	\$	- 5	(534,871)	\$ (534	1,871)	
, , 1	· 	= ´		(). 5 -)	-		()		<i>,</i> , ,	

Columbus County, North Carolina Water District IV - Water Line Extension - Capital Project Fund Schedule of Revenues, Expenditures and Changes in Fund Balance - Budget and Actual From Inception and for the Fiscal Year Ended June 30, 2020

		Project Authorization	-	Prior Years		Actual Current Year	Total to Date	_	Variance Positive (Negative)
Revenues:									
Water Taps Total Revenue	\$	37,558 37,558	\$ -	-	·	<u> </u>	<u>-</u>	\$ -	(37,558)
Expenditures:									
Environmental Asseessment		18,779		-		18,778	18,778		1
Preliminary Engineer report		18,779	_	-		18,778	18,778	_	1_
Total Expenditures		37,558	-	-	-	37,556	37,556	-	2
Revenues Over (Under) Expenditures			-	-		(37,556)	(37,556)	-	(37,556)
Other Financing Sources (Uses): Transfer from WD I		<u>-</u>		_		-	_		_
Total Other Financing Sources (Uses)			-	-	-	<u> </u>		-	-
Revenues and Other Sources Over	¢		¢		¢	(27.556) ¢	(27.556)	¢	(27.556)
(Under) Expenditures and Other Uses	\$		\$ _		· Þ <u>-</u>	(37,556) \$	(37,556)	\$_	(37,556)

Columbus County, North Carolina Water District V - Enterprise Fund Statement of Revenues and Expenditures Budget and Actual (Non GAAP) For The Fiscal Year Ended June 30, 2020

	Budget		Actual		Variance Positive (Negative)
Revenues:					
Operating Revenues:					
Water Sales \$	768,584	\$	858,439	\$	89,855
Water Taps & Reconnection Fees	30,000	•	27,840	•	(2,160)
Sewer Sales	43,500		48,475		4,975
Penalties	9,000		7,383		(1,617)
Miscellaneous Revenue	300		68		(232)
Total Operating Revenues	851,384		942,205	· -	90,821
Total Revenues	851,384		942,205		90,821
Expenditures:					
Water Operations:					
Salaries and employee benefits	41,464		35,548		5,916
Contract Services	9,000		8,817		183
Utilities	6,750		1,174		5,576
Supplies	30,650		19,090		11,560
Maintenance and repairs	20,311		13,579		6,732
Contract Sewer Purchases	50,000		46,897		3,103
Contribution of Indirect Costs	15,576		26,187		(10,611)
Other departmental expenditures	329,458		6,730	_	322,728
Total Expenditures	503,209		158,022		345,187
Debt Service					
Principal	85,000		85,000		-
Interest	156,425		156,142	_	283
Total	241,425		241,142	-	283
Capital Outlay	106,750	•	19,081		87,669
Total Expenditures	851,384		418,245		433,139
Revenues over (under) expenditures			523,960		523,960
Revenues and other financing sources (uses) \$			523,960	\$ _	523,960

Columbus County, North Carolina Water District V - Enterprise Fund Statement of Revenues and Expenditures Budget and Actual (Non GAAP) For The Fiscal Year Ended June 30, 2020

Reconciliation form budgetary basis (modified) accrual to full accrual:

Revenues over Expenditures and other	
financing sources	523,960
Principal on Debt	85,000
Capital Outlay	4,224
Depreciation	(220,618)
Amortize Bond Premiums and Deferred Charges	2,011
(Increase) decrease in deferred outflows of resources - pensions	2,524
(Increase) decrease in deferred outflows of resources - OPEB	843
Increase (decrease) in net pension liability	(1,060)
Increase (decrease) in net OPEB liability	(3,288)
Increase (decrease) in deferred inflows of resources - pensions	(98)
Increase (decrease) in deferred inflows of resources - OPEB	3,314
Total reconciling items	(127,149)
hange in net position	\$ 396,811

Columbus County, North Carolina Old Dock Water & Sewer Project (WD V) - Capital Project Fund Schedule of Revenues, Expenditures and Changes in Fund Balance - Budget and Actual From Inception and for the Fiscal Year Ended June 30, 2020

						Ad	ctual	l				Variance
		Project	-	Prior		Current		Closed Out		Total		Positive
	_	Authorization		Years		Year	Project		to Date		_	(Negative)
Revenues:												
CDBG Grant Revenue	\$	1.000.000	\$		\$		\$		\$		\$	(1,000,000)
Golden Leaf Grant	Φ	536,952	Φ	-	Φ	-	Φ	-	φ	-	φ	(536,952)
Sales Tax Refund		21,895		21,726		-		-		21,726		(169)
Total Revenue	-	1,558,847	-	21,726	-		-		_	21,726	-	(1,537,121)
Total Revenue	-	1,556,647		21,720	-		-		_	21,720	-	(1,337,121)
Expenditures:												
Contract I - Water Construction		991,001		938,267		-		-		938,267		52,734
Contract 3 - Sewer Construction		1,304,240		-		-		-		-		1,304,240
Easement Surveys		7,500		6,652		2,500		-		9,152		(1,652)
Inspections		120,000		60,000		-		-		60,000		60,000
Contract 2 - Well		444,228		99,030		-		-		99,030		345,198
Preliminary Design		174,758		124,553		77,154		-		201,707		(26,949)
GIS as Built Drawings		15,000		4,237		-		-		4,237		10,763
Administrative Cost		60,000		11,294		9,021		-		20,315		39,685
Assessment of Fair Housing		30,000		18,790		4,525		-		23,315		6,685
Contingency - Sewer Project		65,212		21,720		879		-		22,599		42,613
Land		15,206		15,026		-		-		15,026		180
Contingency - Water Project		(32,859)		31,765		-		-		31,765		(64,624)
Total Expenditures	_	3,194,286		1,331,334		94,079	Ξ	_		1,425,413	Ξ	1,768,873
Revenues Over (Under) Expenditures	_	(1,635,439)		(1,309,608)		(94,079)	_		_	(1,403,687)	_	231,752
Other Financing Sources (Uses):												
Transfer from General Fund		1,323,189		1,323,189		_		_		1,323,189		_
Transfer from Water District		312,250		-		_		_		-		(312,250)
Total Other Financing Sources (Uses)	-	1,635,439		1,323,189	· -	-	_		_	1,323,189	_	(312,250)
Revenues and Other Sources Over												
(Under) Expenditures and Other Uses	\$ _	-	\$	13,581	\$	(94,079)	\$ =		\$ _	(80,498)	\$ _	(80,498)

Columbus County, North Carolina Water District V - Water Line Extension - Capital Project Fund Schedule of Revenues, Expenditures and Changes in Fund Balance - Budget and Actual From Inception and for the Fiscal Year Ended June 30, 2020

	Project Authorization	-	Prior Years		Actual Current Year	Total to Date	_	Variance Positive (Negative)
Expenditures:								
Site Inspection	\$ 3,750	\$	_	\$	- \$	_	\$	3,750
Design/Bid	-		-		23,081	23,081		(23,081)
Cost Estimate	36,250		-		2,740	2,740		33,510
System Mapping	4,400		-		110	110		4,290
System Modeling	13,600		_		-	-		13,600
Total Expenditures	58,000	-	-	_	25,931	25,931	-	32,069
Revenues Over (Under) Expenditures	(58,000)	-	-	. <u>-</u>	(25,931)	(25,931)	-	32,069
Other Financing Sources (Uses):								
Transfer from WD IV	58,000	_	-		<u> </u>		_	(58,000)
Total Other Financing Sources (Uses)	58,000	-	-	-	-		-	(58,000)
Revenues and Other Sources Over					(2.5.024)	(2.7 .024)		(2.2.024)
(Under) Expenditures and Other Uses	\$ 	\$ _	_	. \$ _	(25,931) \$	(25,931)	\$ _	(25,931)

Columbus County, North Carolina Section 8 Housing Assistance Payments Fund Schedule of Revenues and Expenditures Budget and Actual (Non-GAAP) For the Fiscal Year Ended June 30, 2020

		Budget		Actual		Variance Positive (Negative)
Revenues	-	<u> </u>	-		•	
Nonoperating revenues						
Operating subsidy - HUD	\$	1,870,778	\$	1,864,680	\$	(6,098)
CARES Act Funding		45,646		45,646		-
Fraud Recovery		1,606		1,609		3
Investment Earnings		354		366		12
Miscellaneous	_	1,000		158	_	(842)
Total Revenues	_	1,919,384		1,912,459	-	(6,925)
Expenditures						
Administration						
Salaries and benefits		155,697		178,615		(22,918)
Indirect Cost		23,142		23,142		-
Operating expenditures		69,107		19,406		49,701
Capital outlay	_	20,000		18,921		1,079
Total administration	_	267,946		240,084	-	27,862
Housing assistance payments	_	1,651,438		1,564,465	-	86,973
Total expenditures	_	1,919,384		1,804,549	_	114,835
Revenues and other financing sources (uses) over expenditures	\$ =	<u>-</u>	:	107,910	\$	107,910
Reconciliation from budgetary basis (modified accrual) to full accrual basis	S					
Capital Outlay				18,921		
Depreciation				(2,838)		
(Increase) decrease in deferred out	flow	s of resources -		())		
pensions				(2,184)		
Increase (decrease) in net pension l	iahil	itv		12,601		
Increase (decrease) in deferred inflo		•		12,001		
pensions		01 1050 41005	_	(218)	_	
Total reconciling items			_	26,282	-	
Change in net position			\$	134,192		

AGENCY FUNDS

Agency funds are used to account for assets held by the county as an agent for individuals, private organizations, other governments, and/or other funds.

Columbus County, North Carolina Agency Fund Combining Statement of Net Position June 30, 2020

Assets	_	Columbus County 4-H Fund	 Social Services Fund		Sheriff's Civil Division	Inmates Trust Fund	 Home Loan Trust Fund	 Explorer Post 513	 Totals
Cash and cash equivalents Due from other governments	\$	5,549	\$ 88,765	\$	- \$ -	332,991	\$ (2,010)	\$ 3,759	\$ 429,054
Total Assets	\$ _	5,549	\$ 88,765	\$=	\$_	332,991	\$ (2,010)	\$ 3,759	\$ 429,054
Liabilities and Net Position									
Liabilities Net Position	\$	5,549	\$ 88,765	\$	- \$ -	332,991	\$ (2,010)	\$ 3,759	\$ 429,054
Total Liabilities and Net Position	\$	5,549	\$ 88,765	\$_	\$_	332,991	\$ (2,010)	\$ 3,759	\$ 429,054

Columbus County, North Carolina Agency Fund Combining Statement of Changes in Assets and Liabilities For the Fiscal Year Ended June 30, 2020

COLUMBUS COUNTY 4-H FUND Assets:	Balance July 1, 2019	_	Additions	Deductions		Balance June 30, 2020
Cash and cash equivalents	\$ 6,591	\$ =	1,105	\$ 2,147	\$	5,549
Liabilities: Miscellaneous Liabilities	\$ 6,591	\$ =	2,147	\$ 1,105	\$.	5,549
SOCIAL SERVICES FUND Assets: Cash and cash equivalents	\$ 95,242	\$ =	345,369	\$ 351,846	\$.	88,765
Liabilities: Miscellaneous Liabilities	\$ 95,242	\$ =	351,846	\$ 345,369	\$:	88,765
SHERIFF'S CIVIL DIVISION Assets: Cash and cash equivalents	\$ 3,277	\$ _	6,149	\$ 9,426	\$	
Liabilities: Miscellaneous Liabilities	\$ 3,277	\$ =	9,426	\$ 6,149	\$	<u>-</u>
INMATES TRUST FUND Assets: Cash and cash equivalents	\$ 274,875	\$ =	516,061	\$ 457,945	\$.	332,991
Liabilities: Miscellaneous Liabilities	\$ 274,875	\$ =	457,945	\$ 516,061	\$.	332,991
HOME LOAN TRUST FUND Assets: Cash and cash equivalents	\$ (2,010)	\$_	<u>-</u>	\$ <u>-</u>	\$	(2,010)
Liabilities: Miscellaneous Liabilities	(2,010)					
EXPLORER POST 513 Assets: Cash and cash equivalents Due from other governments	\$ 4,619	\$	1,593	\$ 2,453	\$	3,759
Liabilities: Miscellaneous Liabilities	\$ 4,619	\$ _	2,453	\$ 1,593	\$	3,759
TOTAL - ALL AGENCY FUNDS Assets: Cash and cash equivalents Due from other governments	\$ 382,594	\$ =	870,277	\$ 823,817	\$	429,054
Liabilities: Miscellaneous Liabilities	\$ 382,594	\$ =	823,817	\$ 870,277	\$	429,054

OTHER SCHEDULES

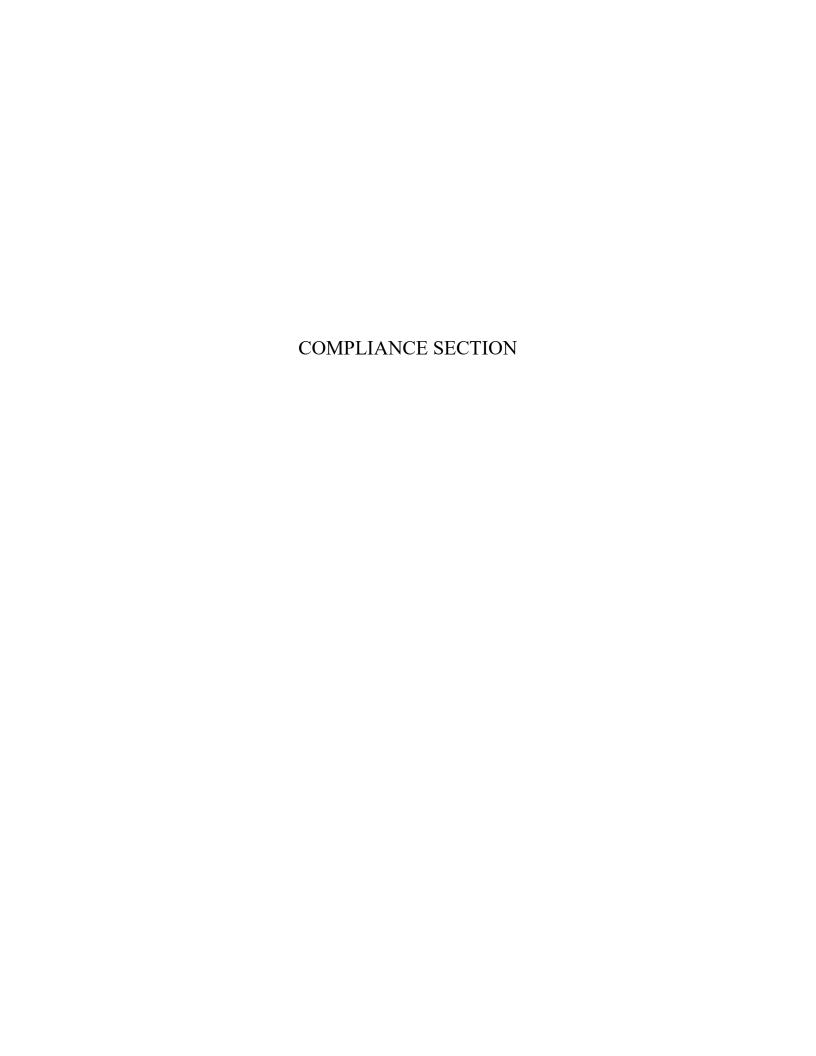
This section includes additional information on property taxes.

Columbus County, North Carolina General Fund Schedule of Ad Valorem Taxes Receivable June 30, 2020

Fiscal Year	Uncollected Balance June 30, 2019	_	Additions	_	Collections And Credits	Uncollected Balance June 30, 2020
2019-2020	\$	\$	30,641,033	\$	29,956,606	\$ 684,427
2018-2019	638,302		-		329,691	308,611
2017-2018	324,025		-		144,701	179,324
2016-2017	193,640		-		46,093	147,547
2015-2016	131,020		-		24,201	106,819
2014-2015	112,063		-		14,639	97,424
2013-2014	229,353		-		16,810	212,543
2012-2013	343,528		-		13,047	330,481
2011-2012	266,743		-		9,235	257,508
2010-2011	282,225		-		9,460	272,765
2009-2010	76,520		-		76,520	-
Totals	\$ 2,597,419	- = \$	30,641,033	\$ =	30,641,003	\$ 2,597,449
	Less Allowance	for Do	ubtful Accounts			1,987,000
	Taxes Receive	able (N	Net)			\$ 610,449
	Reconcilement v	rith revo	enues:			
	Ad valorem taxe Reconciling it		eral Fund			\$ 30,437,341
	Penalties ar		est			(377,493)
	Discounts, 1	Release	s, Refunds			581,155
	Total Collections	and C	redits			\$ 30,641,003

Columbus County, North Carolina Analysis of Current Tax Levy County - wide Levy For the Fiscal Year Ended June 30, 2020

							Total I	Levy
			County - wi	de			Property excluding Registered	Registered
	_	Property Valuation	Rate	_	Amount of Levy	_	Motor Vehicles	Motor Vehicles
Original levy: Property taxed at current								
year's rate	\$_	3,806,339,503	0.805	\$ _	30,641,033	\$_	27,184,050 \$	3,456,983
Totals	\$_	3,806,339,503						
Net levy					30,641,033		27,184,050	3,456,983
Uncollected taxes at June 30, 2020				_	684,427	_	684,427	
Current year's taxes collected				\$ _	29,956,606	\$_	26,499,623 \$	3,456,983
Current levy collection percentage				_	97.77%	_	97.48%	100.00%



Thompson, Price, Scott, Adams & Co, P.A.

CERTIFIED PUBLIC ACCOUNTANTS CONSULTANTS AND TAX ADVISORS

P.O Box 398 1626 S. Madison Street Whiteville, NC 28472 Telephone (910) 642-2109 Fax (910) 642-5958

> Alan W. Thompson, CPA R. Bryon Scott, CPA Gregory S. Adams, CPA

Report On Internal Control Over Financial Reporting And On Compliance and Other Matters Based On An Audit Of Financial Statements Performed In Accordance With Government Auditing Standards

Independent Auditors' Report

To the Board of County Commissioners Columbus County Whiteville, North Carolina

We have audited, in accordance with the auditing standards generally accepted in the United States of America and the standards applicable to financial audits contained in *Government Auditing Standards* issued by the Comptroller General of the United States, the accompanying financial statements of the governmental activities, the business-type activities, the aggregate discretely presented component units, each major fund, and the aggregate remaining fund information of Columbus County, North Carolina, as of and for the year ended June 30, 2020, and the related notes to the financial statements, which collectively comprises Columbus County's basic financial statements, and have issued our report thereon dated February 18, 2021. Our report includes a reference to other auditors who audited the financial statements of the Columbus Regional Healthcare System as described in our report on Columbus County's financial reporting or compliance and other matters that are reported separately by those auditors. The financial statements of the Columbus Regional Healthcare System and Columbus County Tourism Development Authority were not audited in accordance with *Government Auditing Standards*.

Internal Control Over Financial Reporting

In planning and performing our audit of the financial statements, we considered Columbus County's internal control over financial reporting (internal control) to determine the audit procedure that are appropriate in the circumstances for the purpose of expressing our opinions on the financial statements, but not for the purpose of expressing an opinion on the effectiveness of Columbus County's internal control. Accordingly, we do not express an opinion on the effectiveness of the County's internal control.

A deficiency in internal control exists when the design or operation of a control does not allow management or employees, in the normal course of performing their assigned functions, to prevent or detect and correct misstatements on a timely basis. A material weakness is a deficiency, or a combination of deficiencies, in internal control, such that there is a reasonable possibility that a material misstatement of the entity's financial statements will not be prevented, or detected and corrected on a timely basis. A significant deficiency is a deficiency, or combination of deficiencies, in internal control that is less severe than a material weakness, yet important enough to merit attention by those charged with governance.

Our consideration of the internal control was for the limited purpose described in the first paragraph of this section and was not designed to identify all deficiencies in internal control that might be material weaknesses or significant deficiencies and therefore, material weaknesses or significant deficiencies may exist that were not identified. We did identify certain deficiencies in internal control, described in the accompanying schedule of findings and questioned costs [2020-001, 2020-002] that we consider to be material weaknesses.

Report On Internal Control Over Financial Reporting And On Compliance and Other Matters Based On An Audit Of Financial Statements Performed In Accordance With *Government Auditing Standards*Page 2

Compliance and Other Matters

As part of obtaining reasonable assurance about whether Columbus County's financial statements are free of material misstatement, we performed tests of its compliance with certain provisions of laws, regulations, contracts, and grant agreements, noncompliance with which could have a direct and material effect on the determination of financial statement amounts. However, providing an opinion on compliance with those provisions was not an objective of our audit and, accordingly, we do not express such an opinion. The results of our tests disclosed no instances of noncompliance or other matters that are required to be reported under *Government Auditing Standards*.

Columbus County's Response to Findings

Columbus County's response to the findings identified in our audit are described in the accompanying schedule of findings and question costs. The County's response was not subjected to the auditing procedures applied in the audit of the financial statements and accordingly, we express no opinion on it.

Purpose of this Report

The purpose of this report is solely to describe the scope of our testing of internal control and compliance and the results of that testing, and not to provide an opinion on the effectiveness of the entity's internal control or on compliance. This report is an integral part of an audit performed in accordance with *Government Auditing Standards* in considering the entity's internal control and compliance. Accordingly, this communication is not suitable for any other purpose.

Thompson, Dice, Scott, adams & Co., P.A.

Thompson, Price, Scott, Adams & Co., P.A. Whiteville, NC February 18, 2021

Thompson, Price, Scott, Adams & Co, P.A.



P.O Box 398 1626 S. Madison Street Whiteville, NC 28472 Telephone (910) 642-2109 Fax (910) 642-5958

> Alan W. Thompson, CPA R. Bryon Scott, CPA Gregory S. Adams, CPA

Report On Compliance With Requirements Applicable To Each Major Federal Program And Internal Control Over Compliance In Accordance With OMB Uniform Guidance and the State Single Audit Implementation Act

Independent Auditors' Report

To the Board of County Commissioners Columbus County Whiteville, North Carolina

Report on Compliance for Each Major Federal Program

We have audited Columbus County, North Carolina's, compliance with the types of compliance requirements described in the OMB Compliance Supplement and the Audit Manual for Governmental Auditors in North Carolina, issued by the Local Government Commission, that could have a direct and material effect on each of Columbus County's major federal programs for the year ended June 30, 2020. Columbus County's major federal programs are identified in the summary of auditors' results section of the accompanying schedule of findings and questioned costs.

Management's Responsibility

Management is responsible for compliance with the requirements of laws, regulations, contracts, and grants applicable to its federal programs.

Auditors' Responsibility

Our responsibility is to express an opinion on compliance for each of Columbus County's major federal programs based on our audit of the types of compliance requirements referred to above. We conducted our audit of compliance in accordance with auditing standards generally accepted in the United States of America; the standards applicable to financial audits contained in *Government Auditing Standards*, issued by Comptroller General of the United States; and the audit requirements of Title 2 U.S. *Code of Federal Regulations* Part 200, *Uniform Administrative Requirements, Cost Principles, and Audit Requirements for Federal Awards* (Uniform Guidance) and the State Single Audit Implementation Act. Those standards, the Uniform Guidance, and the State Single Audit Implementation Act require that we plan and perform the audit to obtain reasonable assurance about whether noncompliance with the types of compliance requirements referred to above that could have a direct and material effect on a major federal program occurred. An audit includes examining, on a test basis, evidence about Columbus County's compliance with those requirements and performing such other procedures, as we considered necessary in the circumstances.

We believe that our audit provides a reasonable basis for our opinion on compliance for each major federal program. However, our audit does not provide a legal determination of the Columbus County compliance.

Opinion on Each Major Federal Program

In our opinion, Columbus County complied, in all material respects, with the types of compliance requirements referred to above that could have a direct and material effect on each of its major federal programs for the year ended June 30, 2020.

Other Matters

The results of our auditing procedures disclosed instances of noncompliance, which are required to be reported in accordance with applicable sections of section the Uniform Guidance as described in the Audit Manual for Governmental Auditors in North Carolina and which are described in the accompanying schedule of findings and questioned costs as item [2020-004] Our opinion on each major federal program is not modified with respect to these matters.

Columbus County's response to the noncompliance findings identified in our audit is described in the accompanying Corrective Action Plan. Columbus County's response was not subjected to the auditing procedures applied in the audit of compliance and, accordingly, we express no opinion on the response.

Report on Internal Control Over Compliance

Management of Columbus County is responsible for establishing and maintaining effective internal control over compliance with the types of compliance requirements referred to above. In planning and performing our audit of compliance, we considered Columbus County's internal control over compliance with the types of requirements that could have direct and material effect on major federal program to determine the auditing procedures that are appropriate in the circumstances for the purpose of expressing our opinion on compliance for each major federal program and to test and report on internal control over compliance in accordance with the Uniform Guidance, but not for the purpose of expressing an opinion on the effectiveness of internal control over compliance. Accordingly, we do not express an opinion on the effectiveness of the County's internal control over compliance.

A deficiency in internal control over compliance exists when the design or operation of a control over compliance does not allow management or employees, in the normal course of performing their assigned functions, to prevent, or detect and correct, noncompliance with a type of compliance requirement of a federal program on a timely basis. A material weakness in internal control over compliance is a deficiency, or a combination of deficiencies, in internal control over compliance, such that there is a reasonable possibility that material noncompliance with a type of compliance requirement of a federal program will not be prevented, or detected and corrected, on a timely basis. A significant deficiency in internal control over compliance is a deficiency, or combination of deficiencies, in internal control over compliance with type of compliance requirement of a federal program that is less severe than material weakness in internal control over compliance, yet important enough to merit attention by those charged with governance.

Our consideration of internal control over compliance was for the limited purpose described in the first paragraph of this section and was not designed to identify all deficiencies in internal control over compliance that might be significant deficiencies or material weaknesses and therefore, material weaknesses or significant deficiencies may exist that were not identified. Given these limitations, during our audit we did not identify any deficiencies in internal control that we consider to be material weaknesses. We did not identify any deficiencies in internal control over compliance that we consider to be material weaknesses. However, we did identify certain deficiencies in internal control over compliance, as described in the accompanying schedule of findings and questioned costs as items [2020-003, 2020-004 and 2020-005] that we consider to be significant deficiencies.

Columbus County's response to the internal control over compliance findings identified in our audit are described in the accompanying corrective action plan. Columbus County's response was not subjected to the auditing procedures applied in the audit of compliance and, accordingly, we express no opinion on the response.


The purpose of this report on internal control over compliance is solely to describe the scope of our testing of internal control over compliance and the results of that testing based on the requirements of the Uniform Guidance. Accordingly, this report is not suitable for any other purpose.

Thompson, Dice, Scott, adams & Co., P.A.

Thompson, Price, Scott, Adams & Co., P.A.

Whiteville, NC February 18, 2021

Thompson, Price, Scott, Adams & Co, P.A.



P.O Box 398 1626 S. Madison Street Whiteville, NC 28472 Telephone (910) 642-2109 Fax (910) 642-5958

> Alan W. Thompson, CPA R. Bryon Scott, CPA Gregory S. Adams, CPA

Report On Compliance With Requirements Applicable To Each Major State Program And Internal Control Over Compliance In Accordance With OMB Uniform Guidance and the State Single Audit Implementation Act

Independent Auditors' Report

To the Board of County Commissioners Columbus County Whiteville, North Carolina

Report on Compliance for Each Major State Program

We have audited Columbus County, North Carolina's, compliance with the types of compliance requirements described in the *Audit Manual for Governmental Auditors in North Carolina*, issued by the Local Government Commission, that could have a direct and material effect on each of Columbus County's major state programs for the year ended June 30, 2020. Columbus County's major state programs are identified in the summary of auditors' results section of the accompanying schedule of findings and questioned costs.

Management's Responsibility

Management is responsible for compliance with the requirements of laws, regulations, contracts, and grants applicable to its state programs.

Auditor's Responsibility

Our responsibility is to express an opinion on compliance for each of Columbus County's major state programs based on our audit of the types of compliance requirements referred to above. We conducted our audit of compliance in accordance with auditing standards generally accepted in the United States of America; the standards applicable to financial audits contained in *Government Auditing Standards*, issued by the Comptroller General of the United States; and applicable sections of Title 2 US Code of Federal Regulations Part 200, Uniform Administrative Requirements, Cost Principles, and Audit Requirements for Federal Awards (Uniform Guidance), as described in the Audit Manual for Governmental Auditors in North Carolina, and the State Single Audit Implementation Act. Those standards, Uniform Guidance, and the State Single Audit Implementation Act require that we plan and perform the audit to obtain reasonable assurance about whether noncompliance with the types of compliance requirements referred to above thatwith governance. ct and material effect on a major state program occurred. An audit includes examining, on a test basis, evidence about Columbus County's compliance with those requirements and performing such other procedures, as we considered necessary in the circumstances.

We believe that our audit provides a reasonable basis for our opinion on compliance for each major state program. However, our audit does not provide a legal determination of Columbus County's compliance.

Opinion on Each Major State Program

In our opinion, Columbus County complied, in all material respects, with the types of compliance requirements referred to above that could have a direct and material effect on each of its major state programs for the year ended June 30, 2020.

Other Matters

The results of our auditing procedures disclosed instances of noncompliance, which are required to be reported in accordance with applicable sections of section the Uniform Guidance as described in the Audit Manual for Governmental Auditors in North Carolina and which are described in the accompanying schedule of findings and questioned costs as item [2020-004]. Our opinion on each major state program is not modified with respect to these matters.

Columbus County's response to the noncompliance findings identified in our audit is described in the accompanying Corrective Action Plan. Columbus County's response was not subjected to the auditing procedures applied in the audit of compliance and, accordingly, we express no opinion on the response.

Report on Internal Control Over Compliance

Management of Columbus County is responsible for establishing and maintaining effective internal control over compliance with the types of compliance requirements referred to above. In planning and performing our audit of compliance, we considered Columbus County's internal control over compliance with the types of requirements that could have and material effect on a major state program to determine the auditing procedures that are appropriate in the circumstances for the purpose of expressing our opinion on compliance for each major state program and to test and report on internal control over compliance in accordance with the Uniform Guidance, but not for the purpose of expressing an opinion on the effectiveness of internal control over compliance. Accordingly, we do not express an opinion on the effectiveness of the County's internal control over compliance.

A deficiency in internal control over compliance exists when the design or operation of a control over compliance does not allow management or employees, in the normal course of performing their assigned functions, to prevent, or detect and correct, noncompliance with a type of compliance requirement of a state program on a timely basis. A material weakness in internal control over compliance is a deficiency, or a combination of deficiencies, in internal control over compliance, such that there is a reasonable possibility that material noncompliance with a type of compliance requirement of a state program will not be prevented, or detected and corrected, on a timely basis. A significant deficiency in internal control over compliance is a deficiency, or combination of deficiencies, in internal control over compliance with a type of compliance requirement of a state program that is less severe than a material weakness in internal control over compliance, yet important enough to merit attention by those charges with governance.

Our consideration of internal control over compliance was for the limited purpose described in the first paragraph of this section and was not designed to identify all deficiencies in internal control over compliance that might be significant deficiencies or material weaknesses and therefore, material weaknesses or significant deficiencies may exist that were not identified. Given these limitations, during our audit we did not identify any deficiencies in internal control that we consider to be material weaknesses. We did not identify any deficiencies in internal control over compliance that we consider to be material weaknesses. However, we did identify certain deficiencies in internal control over compliance, as described in the accompanying schedule of findings and questioned costs as items [2020-003, 2020-004 and 2020-005] that we consider to be significant deficiencies.

Columbus County's response to the internal control over compliance findings identified in our audit are described in the accompanying corrective action plan. Columbus County's response was not subjected to the auditing procedures applied in the audit of compliance and, accordingly, we express no opinion on the response.

The purpose of this report on internal control over compliance is solely to describe the scope of our testing of internal control over compliance and the results of that testing based on the requirements of the Uniform Guidance. Accordingly, this report is not suitable for any other purpose.

Thompson, Dice, Scott, adams & Co., P.A.

Thompson, Price, Scott, Adams & Co., P.A.

Whiteville, NC February 18, 2021

Section I. Summary of Auditors' Results

Financial Statements		
Type of report the auditor issued on whether the fine prepared in accordance to GAAP: Unmodified	ancial statements were	
Internal control over financial reporting:		
• Material Weakness(es) identified?	X yes	no
• Significant Deficiency(s) identified?	yes	X none reported
Noncompliance material to financial statements noted	yes	<u>X</u> no
Federal Awards		
Internal control over major federal programs:		
• Material Weakness(es) identified?	yes	<u>X</u> no
• Significant Deficiency(s) identified?	<u>X</u> yes	none reported
Type of auditor's report issued on compliance for m	ajor federal programs: Unmo	dified
Any audit findings disclosed that are required to be reported in accordance with 2 CFR 200.516(a)?	<u>X</u> yes	no
Identification of major federal programs:		
<u>CFDA #</u> 93.778 14.871 93.036	Program Name Medical Assistance Program Low Income Housing Assis Disaster Grant - Public Assi	tance Program
Dollar threshold used to distinguish between Type A and Type B Programs		\$ 750,000
Auditee qualified as low-risk auditee?	yes	X_no
State Awards		
Internal control over major State programs:		
• Material Weakness(es) identified?	yes	X no
• Significant Deficiency(s) identified?	<u>X</u> yes	none reported
Type of auditor's report issued on compliance for m	ajor State programs: Unmodi	ified

Section I. Summary of Auditors' Results

Any audit findings disclosed that are required to be reported in accordance with the State Single Audit

Implementation Act X yes ___no

Identification of major State programs:

Program Name

Medical Assistance Program

Industrial Development Fund Utility Account

Disaster Recovery Act of 2016 - Stream Debris Removal Program

Section II. Financial Statement Findings

Finding 2020-001 Prior Period Adjustments

MATERIAL WEAKNESS

Criteria: AU-C 260 requires communication of certain matters related to internal control

over financial reporting.

Condition: Adjustments were made to clean up balance sheet accounts to reflect proper

balances at 6-30-20. These adjustments resulted in a net increase in fund balance

of \$758,946.

Effect: Management may not receive accurate information to base decisions appropriately

for planning and budgeting purposes.

Cause: Prior year balances were not properly adjusted, so an adjustment was made to

correct the beginning balance.

Recommendation: The County should implement internal control procedures that will require

periodic reviews of balance sheet accounts to ensure that balances are correct.

The County agrees with this finding. Efforts will be made to ensure timely reviews

Views of responsible

officials and planned

in the future.

corrective actions:

Finding 2020-002 Reconciliation of Records

MATERIAL WEAKNESS

Criteria: AU-C 260 requires communication of certain matters related to internal control

over financial reporting.

Section II	Financial	Statement Findings	(continued)	١
occuon n.	1 manciai	Statement I manigs	(Commuca)	,

Condition: In reviewing records and testing certain account balances, we noted that some

balance sheet accounts were not adequately adjusted. Adjustments were proposed

to correct those balances in preparing the financial statements.

Effect: Management may not receive accurate information to base decisions appropriately

for planning and budgeting purposes.

Identification of a repeat finding:

This is a repeat finding from the immediate previous audit, 2019-002.

Cause: Entries that should be part of the year-end close were overlooked. Finance should

ensure that the balance sheet accounts are all reconciled to subsidiary ledgers, and that year-end entries are made to properly reflect balances. The adjustment of balance sheet items often leads to changes in revenues and expenditures, which

management relies on to make decisions.

Recommendation: The County should implement internal control procedures that will require

periodic reviews of balance sheet accounts to ensure that balances are correct.

Views of responsible officials and planned

corrective actions:

The County agrees with this finding. Additional staff has been hired to monitor

the accounts and make timely entries.

Section III. Federal Award Findings and Questioned Costs

US Department of Health and Human Services

Passed through the NC Department of Health and Human Services Program Name: Medical Assistance Program (Medicaid; Title XIX)

CFDA #: 93.778

Finding: 2020-003

SIGNIFICANT DEFICENCY

Eligibility

Criteria: The Child Support Enforcement Agency (IV-D) can assist the family in obtaining

financial and/or medical support or medical support payments from the child's non-custodial parent. Cooperation requirement with Social Services and Child Support Agencies must be met or good cause for not cooperating must be

established when determine Medicaid eligibility.

Section III. Federal Award Findings and Questioned Costs (continued)

Condition: There were six errors discovered during our procedures that referrals between

DSS and Child Support Agencies were not properly made.

Questioned Costs: There was no known affect to eligibility and there were no known questioned

costs.

Context: We examined 60 Medicaid applicants from the Medicaid Beneficiary report

provided by NC Department of Health and Human Services to re-determine eligibility. These findings are being reported with the financial statement audit as

it relates to Medicaid administrative cost compliance audit.

Effect: For those certifications/re-certifications there was a chance that information was

not properly documented and reconciled to NC FAST and a participant could have

been approved for benefits for which they were not eligible.

Identification of a repeat finding:

This is a repeat finding from the immediate previous audit, 2019-003.

Cause: Error in reading the ACTS report, and ineffective case review process.

Recommendation: Files should be reviewed internally to ensure proper information is in place and

necessary procedures are taken when determine eligibility. The results found or documentation made in case notes should clearly indicate what actions were

performed and the results of those actions.

Views of responsible officials and planned corrective actions:

The County agrees with the finding. Supervisors will review action reports regularly to determine if correct was taken and that action was correctly closed out. Workers will be retrained on what information should be maintained in case

files, the importance of complete and accurate record keeping.

US Department of Health and Human Services

Passed through the NC Department of Health and Human Services Program Name: Medical Assistance Program (Medicaid; Title XIX)

CFDA #: 93.778

Finding: 2020-004

SIGNIFICANT DEFICENCY / NONCOMPLIANCE

Eligibility

Criteria: In accordance with 42 CFR 435, documentation must be obtained as needed to

determine if a recipient meets specific standards, and documentation must be maintained to support eligibility determinations. In accordance with 2 CFR 200, management should have an adequate system of internal controls procedures in place to ensure an applicant is properly determined or redetermined for benefits.

Section III. Federal Award Findings and Questioned Costs (continued)

Condition: There were twenty-one errors discovered during our procedures that inaccurate

information was entered when determining eligibility. Of these, two applicant/beneficiaries received assistance for which the recipient was not eligible.

Questioned Costs: \$6,507. This amount was determined by totaling all the aid received by the

ineligible beneficiaries for all claims during the fiscal year ending 6/30/2020 which had dates of service occurring within the certification period in question.

Context: We examined 60 Medicaid recipients from the Medicaid Beneficiary report

provided by NC Department of Health and Human Services to re-determine eligibility. These findings are being reported with the financial statement audit as

it relates to Medicaid administrative cost compliance audit.

Effect: For those certifications/re-certifications there was a chance that information was

not properly documented and reconciled to NC FAST and a participant could have

been approved for benefits for which they were not eligible.

Identification of a repeat finding:

This is a repeat finding from the immediate previous audit, 2019-004.

Cause: Ineffective record keeping and ineffective case review process, incomplete

documentation, and incorrect application of rules for purposes of determining

eligibility.

Recommendation: Files should be reviewed internally to ensure proper documentation is in place for

eligibility. Workers should be retrained on what files should contain and the importance of complete and accurate record keeping. We recommend that all files include online verifications, documented resources of income and those amounts agree to information in NC FAST. The results found or documentation made in case notes should clearly indicate what actions were performed and the results of

those actions.

Views of responsible officials and planned corrective actions:

The County agrees with the finding. Supervisors will perform second party reviews to ensure proper documentation is contained in files to support eligibility determinations. Workers will be retrained on what information should be

maintained in case files, the importance of complete and accurate record keeping,

and reserve calculations.

Section III. Federal Award Findings and Questioned Costs (continued)

US Department of Health and Human Services

Passed through the NC Department of Health and Human Services Program Name: Medical Assistance Program (Medicaid; Title XIX)

CFDA #: 93.778

Finding: 2020-005

SIGNIFICANT DEFICENCY

Eligibility

Criteria: Medicaid for Aged, Blind and Disabled case records should contain

documentation that verifications were done in preparation of the application and these items will agree to reports in the NC FAST system. In this process, the countable resources should be calculated correctly and agree back to the amounts in the NC FAST system. Any items discovered in the verification process should be considered countable or non-countable resources and explained within the

documentation.

Condition: There were four errors discovered during our procedures that resources in the

county documentation and those same resources contained in NC FAST were not the same amounts or files containing resources were not properly documented to

be considered countable or non-countable.

Questioned Costs: There was no known affect to eligibility and there were no known questioned

Context: We examined 60 Medicaid recipients from the Medicaid Beneficiary report

provided by NC Department of Health and Human Services to re-determine eligibility. These findings are being reported with the financial statement audit as

it relates to Medicaid administrative cost compliance audit.

Effect: For those certifications/re-certifications there was a chance that information was

not properly documented and reconciled to NC FAST which could affect countable resource. Therefore, applicants could have received assistance for which

they were not eligible.

Identification of a

repeat finding:

This is a repeat finding from the immediate previous audit, 2019-005.

Cause: Ineffective record keeping and ineffective case review process, incomplete

documentation, and incorrect application of rules for purposes of determining

eligibility.

Section III. Federal Award Findings and Questioned Costs (continued)

Recommendation:

Files should be reviewed internally to ensure proper documentation is in place for eligibility. Workers should be retrained on what files should contain and the importance of complete and accurate record keeping. We recommend that all files include online verifications, documented resources of income and those amounts agree to information in NC FAST. The results found or documentation made in case notes should clearly indicate what actions were performed and the results of those actions.

Views of responsible officials and planned corrective actions:

The County agrees with the finding. Supervisors will review action reports regularly to determine if correct was taken and that action was correctly closed out. Workers will be retrained on what information should be maintained in case files, the importance of complete and accurate record keeping, and reserve calculations.

Section IV. State Award Findings and Questioned Costs

Program Name: Medical Assistance Program (Medicaid; Title XIX)

CFDA #: 93.778

SIGNIFICANT DEFICENCY/MATERIAL NONCOMPLIANCE: Finding 2020-003, 2020-004 and 2020-005 also apply to State requirements and State Awards.



FINANCE OFFICE

TELEPHONE 910-640-6611



Fax 910-914-4108

Corrective Action Plan For the Year Ended June 30, 2020

Section II - Financial Statement Findings

Finding: 2020-001

Name of contact person: Bobbie Faircloth, Finance Officer

<u>Corrective Action:</u> The County will review the financial statements and ensure that balances are correct prior to issuance of the financial statements.

Proposed Completion Date: Immediately

Finding: 2020-002

Name of contact person: Bobbie Faircloth, Finance Officer

<u>Corrective Action:</u> Responsible officials will review the financial statements (including balance sheet accounts) to ensure that proper adjustments are recorded throughout the year. Additional staff has been hired to monitor the accounts and make timely entries.

Proposed Completion Date: Immediately

Section III - Federal Award Findings and Question Costs

Finding: 2020-003

Name of contact person: Cyndi Hammonds, Income Maintenance Administrator & Denise Branch, F&C Medicaid Supervisor

<u>Corrective Action:</u> A targeted group of records will be reviewed by the Supervisor or Lead worker to ensure proper and timely Child Support Referrals are made. Supervisors or Lead worker will also ensure that case notes clearly indicate what actions were performed and the results of those actions. Caseworkers were given refresher training on MA Section 3365, Child Support Referrals on September 22, 2020 to ensure all workers understand all policies on referral and how cases must be clearly documented to ensure effective record keeping. Audit findings have been reviewed with all staff.

<u>Proposed Completion Date:</u> Training will be conducted in January 2021, with changes to policy to be implemented immediately.



FINANCE OFFICE

TELEPHONE 910-640-6611



Fax 910-914-4108

Corrective Action Plan For the Year Ended June 30, 2020

Section III - Federal Award Findings and Question Costs (continued)

Finding: 2020-004

Name of contact person: Cyndi Hammonds, Income Maintenance Administrator & Denise Branch, F&C Medicaid Supervisor & Darlene Jenkins-Parks, Adult Medicaid Supervisor

<u>Corrective Action:</u> Records will be reviewed by Supervisors or Lead workers and targeted to ensure the newly created worksheet that must be signed by the worker that they have ensured accurate information from determinations matched evidence that is entered in NCFAST. This review of records will also ensure all online verifications are completed and that the results found and the results of those actions are properly documented in the case notes in NCFAST. An increased amount of second party reviews will be completed to ensure correct eligibility is being determined and properly documented for effective record keeping. Audit findings have been reviewed with staff to help them understand the importance of effective record keeping. Refresher training to be given January 2021.

<u>Proposed Completion Date:</u> Training will be conducted in January 2021, with changes to policy to be implemented immediately.

Finding: 2020-005

<u>Name of contact person:</u> Cyndi Hammonds, Income Maintenance Administrator & Darlene Jenkins-Parks, Adult Medicaid Supervisor

<u>Corrective Action:</u> Supervisor and Lead worker will target an increased number of cases to ensure countable resources are calculated correctly and that workers are using the newly created document that workers must sign off that they ensure what is in the record is the same countable and non-countable resources entered in eveidence in NCFAST. This newly created form with the worker's signature will ensure effective record keeping. The results of the actions taken and the results of those actions will be clearly documented of all countable and non-countable resources within the case notes. Refresher training on resources is targeted for January 2021. All Audit findings were discussed with staff. An alert training on the incorrect resource type was completed on 12/2/2020.

<u>Proposed Completion Date:</u> Training will be conducted in January 2021, with changes to policy to be implemented immediately.

Section IV - State Award Findings and Question Costs

Corrective Actions for Finding 2020-003, 2020-004 and 2020-005 also apply to the State findings.

Columbus County, North Carolina Summary Schedule of Prior Year Audit Findings For the Year Ended June 30, 2020

Finding: 2019-001 Status: Corrected.

Finding: 2019-002

Status: This finding was repeated as 2020-002.

Finding: 2019-003

Status: This finding was repeated as 2020-003.

Finding: 2019-004

Status: This finding was repeated as 2020-004.

Finding: 2019-005

Status: This finding was repeated as 2020-005.

Grantor/Pass-through Grantor/Program Title	Federal CFDA <u>Number</u>	State/ Pass-through Grantor's <u>Number</u>	Fed (Direct & Pass-through Expenditures	State <u>Expenditures</u>	Provided to Sub- recipients	Local Expenditures
Federal Awards: U. S. Department of Agriculture						
Passed-through N.C. Dept. of Health and Human Services: Division of Social Services: Administration: Supplemental Nutrition Assistance Program Cluster State Administrative Matching Grants	10.561		\$ 690,318	\$ -	\$ -	\$ 690,318
Passed-through N.C. Dept. of Health and Human Services						
Division of Public Health: Administration: Special Supplemental Nutrition Program for Women,						
Infants and Children	10.557		326,572	-	-	-
Total U. S. Department of Agriculture			1,016,890	-	-	690,318
<u>U.S. Dept. of Treasury</u> Passed-through the Office of State Budget and Management:						
NC Pandemic Recovery Office Coronavirus Relief Fund Total U.S. Dept. of Treasury	21.019		387,256 387,256	-	330,976 330,976	<u>-</u>
U.S. Dept. of Health and Human Services COVID-19 Provider Relief Fund	93.498		61,089	-	-	-
Passed-through N.C. Dept. of Health and Human Services Division of Public Health: Hospital Preparedness Program (HPP) and Public Health Emergency Preparedness (PHEP) Aligned Cooperative						
Agreements	93.074		38,319	-	-	-
Project Grants and Cooperative Agreements for Tuberculosis Control Programs	93.116		50	_	_	_
Family Planning Services	93.217		48,816	_	_	-
Immunization Grants	93.268		18,560	-	-	-
COVID-19 - Public Health Emergency Response: Cooperative Agreement for Emergency Response: Public						
Health Crisis Response Cancer Prevention and Control Programs for State,	93.354		47,145	-	-	-
Territorial and Tribal Organizations	93.898		6,500	-	-	-
Preventive Health Services_Sexually Transmitted Diseases Control Grants	02 077		100			
Preventive Health and Health Services Block Grant	93.977 93.991		30,921	-	_	-
Maternal and Child Health Services Block Grant	93.994		84,762	26,178	-	-
Division of Social Services: Temporary Assistance Needy Families Cluster						
TANF - Work First	93.558		434,779	-	-	722,182
Division of Public Health	02.550		12.020			
TANF - Work First Total TANF Cluster	93.558		12,039 446,818	-	-	722,182
Low Income Energy Assistance						
Administration	93.568		58,558	-	-	-
Crisis Intervention Payments	93.568		220,492	-	-	-
Energy Assistance	93.568		351,755	-	-	-
Total Low-Income Energy Assistance			630,805	-	-	-

Grantor/Pass-through Grantor/Program Title	Federal CFDA <u>Number</u>	State/ Pass-through Grantor's <u>Number</u>	Fed (Direct & Pass-through Expenditures	State Expenditures	Provided to Sub- recipients	Local Expenditures
Permanency Planning - Service & Admin	93.645		11,371	-	-	3,790
AFDC Payments and Penalties	93.560		(5)	(1)	-	(1)
Family Perservation	93.556		13,401	-	0	-
Foster Care and Adoption Cluster						
Foster Care - Title IV-E 4	93.658		250,439	88,533	-	90,501
Adoption Assistance	93.659		189	-	-	189
Foster Care	N/A		62,574	62,520	-	-
Total Foster Care and Adoption			313,202	151,053	-	90,690
Child Support Enforcement	93.563		616,913	(474)	-	318,277
Chafee Foster Care Independence Program	93.674		2,870	718	-	-
SSBG - Other Training & Services Division of Aging and Adult Services Division of Social Services	93.667		391,978	-	-	130,659
SSBG - Adult Day Care	93.667		33,448	25,620	_	8,438
SSBG - CPS TANF to SSBG	93.667		42,019	,	_	-
SSBG - State In Home Service Fund	93.667		815	_	_	116
Total Social Service Block Grant			468,260	25,620	-	139,213
Child Care Development Fund Cluster Division of Social Services: Child Care Development Mandatory and Match Fund- Administration Total Subsidized Child Care Division of Medical Assistance	93.596		76,607 76,607	<u>-</u>	<u>-</u>	<u>-</u>
Division of Social Services						
Administration						
Medical Assistance Program	93.778		1,860,035	1,017	-	656,588
State Children's Insurance Program-N. C. Health Choice	93.767		49,821	1,484	-	3,006
Passed-through Cape Fear Council of Government - Aging Clu Division of Aging and Adult Services <u>Aging Cluster</u> Special Programs for the Aging - Title III B Grants for Supportive Services and Senior Centers	93.044		31,378	1,846	-	-
Special Programs for the Aging - Title III C Nutrition Services	93.045		226,854	12,439	_	_
Nutrition Services Incentive Program	93.053		12,411		_	_
Total Aging Cluster			270,643	14,285	-	-
Special Programs for the Aging - EBHP	93.043		7,176	422	-	-
Family Caregiver Services	93.052		30,000	2,000	_	_
Total U. S. Department of Health and Human Services			5,134,179	222,302	-	1,933,745
U.S. Dept. of Housing and Urban Development Direct Program Section 8 Housing						
Low Income Housing Assistance Program	14.871		1,792,323	_	_	_
COVID-19 Low Income Housing Assistance Program			45,646			

Grantor/Pass-through Grantor/Program Title	Federal CFDA <u>Number</u>	State/ Pass-through Grantor's <u>Number</u>	Fed (Direct & Pass-through Expenditures	State Expenditures	Provided to Sub- recipients	Local Expenditures
Passed-through North Carolina Housing Finance Agency Single Family Rehabilitation Grant Single Family Rehabilitation Grant Single Family Rehabilitation Grant Total U.S. Dept. of Housing and Urban Development	14.239 14.239 14.239	SFRLP1606 SFRLPDR1712 2019	32,450 81,000 150 1,951,569	- - -	- -	- - -
U.S. Dept. of Transportation Passed through the N.C. Department of Transportation Formula Grants for Rural Areas		2021				
18-CT-076 Columbus County, Admin	20.509	DOT-11 36233.28.19.1 DOT-14	85,744	5,361	-	-
18-CT-076 Columbus County, Admin	20.509	36233.28.19.3 DOT-11	10,799	1,350	-	-
19-CT-076 Columbus County, Admin	20.509	36233.28.18.1 DOT-11	22,620	1,414	-	-
19-CT-076 Columbus County, Admin Total Formula Grants for Rural Areas	20.509	36233.28.18.3	317 119,480	8,166	-	<u>-</u>
Columbus County Airport Total U.S. Dept. of Transportation	20.106	36237.53.15.1	42,188 161,668	8,166	<u>-</u> -	<u>-</u>
U.S. Department of Homeland Security Pssed-through N.C. Dept. of Public Safety Division of Emergency Management						
Disaster Grant - Public Assistance (Hurricane Dorian)	93.036		186,394	62,131	_	-
Disaster Grant - Public Assistance (Hurricane Florence)	93.036		983,975	327,992	-	-
Hazard Mitigation Grant	97.039		141,029	47,010	-	-
Hazard Mitigation Grant - Hurricane Florence	97.039		7,320	2,440	-	-
Emergency Mgt. Performance Grant Total U.S. Department of Homeland Security	97.042		38,904 1,357,622	439,573	-	
U.S. Environmental Protection Agency Brownfield Assessment Grant Total U.S. Environmental Protection Agency	66.818		164,504 164,504	<u>-</u>	<u>-</u>	<u>-</u>
U.S. Dept. of Justice Passed through N.C. Dept. of Public Safety Edward Byrne Memorial Justice Assistance Grant Program	16.738		24,500	_	-	
Total U.S. Dept. of Justice	10.736		24,500	-	-	
Total federal awards			\$ 10,198,188	\$ 670,041	\$ 330,976 \$	2,624,063
State Awards: N.C. Dept. of Health and Human Services Division of Public Health:						
Food & Lodging Fees			-	16,798	-	-
Aid to Counties General Communicable Diseases Control			-	115,930 3,415	-	-
CLAS Standards Advancing Health Equity			-	3,413 4,521	-	-
Child Health			-	23,319	-	-
HIV/STD STATE			-	12,500	-	-
Gonorrhea Partner Services Healthy Community Activities			-	351 3,785	-	-
STD Drugs			-	3,785 1,663	-	-
Breast & Cervical Cancer Program			-	6,755	-	-
TPPI - Adol. Pregency Prevention Program			-	75,000	-	-

Grantor/Pass-through Grantor/Program Title	Federal Pas CFDA G	State/ s-through rantor's (umber	Fed (Direct & Pass-through Expenditures	State Expenditures	Provided to Sub- recipients	Local Expenditures
School Nursing Funding Initiative			-	400,000	-	-
Family Plannning - State			-	2,768	-	-
Maternal Health			-	93,421	-	-
Women's Health Service Fund TB Control			-	8,023 31,847	-	-
Total Division of Public Health				800,096		
Division of Social Services:						
State Child Welfare/CPS/CS LD		N/A	-	98,584	-	-
County Funded Programs		N/A	-	-	-	761,633
DCD Smart Start		N/A	-	(7,877)	-	-
Energy Assist Private Grant Non-Allocating County Cost		N/A N/A	-	4,037	-	14,237
CSE Disaster Non-Reimbursable		N/A	_	-	_	28,534
AFDC INCENT / Program Integrity		N/A	-	19	-	-
Extended FC/Max Non IV-E		N/A	-	7,532	-	-
SFHF Maximization		N/A	-	98,204	-	98,204
State Foster Home Total Division of Social Services		N/A		35,858 236,357	<u>-</u>	35,858 938,466
				230,337	-	938,400
Division of Aging and Adult Services				24.670		
Senior Center -General Purpose In Home Support Service			-	24,670	-	-
Fans			-	337,092 620	-	-
Total Division of Aging and Adult Services				362,382		
Total N.C. Dept. of Health and Human Services				1,398,835	-	938,466
N.C. Dept. of Veterans Affairs						
Veteran Grant		N/A		2,182	-	
Total Dept. of Veterans Affairs				2,182		
N.C. Dept. of Transportation						
Rural Operating Assistance Program (ROAP) Cluster						
DO AD EDTAD		OT-16CL		65.004		
ROAP EDTAP		20.10.9.1 DT-16CL	-	65,084	-	-
ROAP Employment		36.11.8.1	_	17,961	_	_
ROTH Employment		C-16CL		17,501		
ROAP RGP	362	28.22.9.1		55,938	-	<u>-</u>
Total ROAP Cluster				138,983	-	
]	OOT-8				
Columbus County Airport	362	44.18.8.1	-	27,851	-	-
Columbus County Airport		OOT-8 44.18.8.2		135,571		
Total Columbus County Airport	302	44.10.0.2		163,422		
Total N.C. Department of Transportation				302,405	-	
				-		
N.C. Dept. of Natural and Cultural Resources						
Division of Parks and Recreation Parks and Recreation Trust Fund				30,900		
Fairs and Recleation Trust Fund			-	30,900	-	-
Division of State Library						
State Aid to Libraries			-	111,268	-	-
Fair Bluff Community Library Project				61,912		
Total N.C. Dept. of Natural and Cultural Resources				142,168	<u> </u>	
-						
N.C. Department of Environmental Quality Division of Water Infrastruction						
Asset Inventory & Assessment Grant	H-AIA	-D-19-0154	-	111,415	_	_
,				,		

Grantor/Pass-through Grantor/Program Title	Federal CFDA <u>Number</u>	State/ Pass-through Grantor's <u>Number</u>	Fed (Direct & Pass-through Expenditures	State Expenditures	Provided to Sub- recipients	Local Expenditures
Division of Waste Management						
Scrap Tire Fund				10,800	-	
Total of N.C. Department of Environmental Quality				111,415	-	<u> </u>
N.C. Department of Pubic Safety Juvenile Crime Prevention Programs						
Juvenile Crime Prevention Admin			-	13,294	-	-
Teen Court			-	72,977	72,977	-
Ambassador Program Youth and Family Counseling			-	40,438	40,438	-
Safe Haven Afterschool Program			-	53,238 47,243	53,238 47,243	-
Total Juvenile Crime Prevention Programs				227,190	213,896	
Division of Emergency Management Disaster Recovery Act of 2017 Total N.C. Department of Pubic Safety		DRA2017		273,488 487,384	213,896	<u>-</u>
N.C. Department of Commerce Division of Commerce Finance Industrial Development Fund Utility Account Total N.C. Department of Commerce			<u>-</u>	1,534,183 1,534,183	<u>-</u> -	<u>-</u>
N.C. Department of Agriculture & Consumer Services Division of Soil & Water Conservation Disaster Recovery Act of 2016 - Stream Debris Removal Pr Total N.C. Department of Agriculture & Consumer Serv		DRA2016		832,811 832,811	<u>-</u>	
N.C. Housing Finance Agency Urgent Repair Program Urgent Repair Program Totla N.C. Housing Finance Agency		URP1703 URP1805		50,000 37,996 87,996	- - -	- - -
Total State Awards				4,985,385	213,896	938,466
Total Federal and State Awards			\$ 10,198,188	\$ 5,655,426	\$ 544,872	\$ 3,562,529

Notes to the Schedule of Federal and State Financial Awards:

Note 1: Basis of Presentation

The accompanying schedule of expenditures of federal and State awards (SEFSA) includes the federal and State grant activity of Columbus County under the programs of the federal government and the State of North Carolina for the year ended June 30, 2020. The information in this SEFSA is presented in accordance with the requirements of Title 2 US Code of Federal Regulations Part 200, Uniform Administrative Requirements, Cost Principles, and Audit Requirements for Federal Awards and the State Single Audit Implementation Act. Because the Schedule presents only a selected portion of the operations of Columbus County, it is not intended to and does not present the financial position, change in net position or cash flows of Columbus County.

Note 2: Summary of Significant Accounting Policies

Expenditures reported in the SEFSA are reported on the modified accrual basis of accounting. Such expenditures are recognized following the cost principles contained in Uniform Guidance, wherein certain types of expenditures are not allowable or are limited as to reimbursement.

Note 3: Indirect Cost Rate

Columbus County has elected not to use the 10-percent de minimis indirect cost rate as allowed under the Uniform Guidance.

Note 4: Cluster of Programs

The following are clustered by the NC Department of Health and Human Services and are treated separately for state audit requirement purposes: Subsidized Child Care and Foster Care and Adoption.

		State/				
	Federal	Pass-through	Fed (Direct &		Provided	
Grantor/Pass-through	CFDA	Grantor's	Pass-through	State	to Sub-	Local
Grantor/Program Title	Number	<u>Number</u>	Expenditures	Expenditures	recipients	Expenditures

Note 5: Benefit Payments Issued by the State

The amounts listed below were paid directly to individual recipients by the State from federal and State moneys. County personnel are involved with certain functions, primarily eligibility determinations that cause benefit payments to be issued by the State. These amounts disclose this additional aid to County recipients that do not appear in the basic financial statements because they are not revenues and expenditures of the County.

Program Title	CFDA No.	<u>Federal</u>	State
Food and Nutrition Services	10.551	\$ 17,430,661	\$ -
Special Supplemental Nutrition Program for Women Inf	ant		
and Children	10.557	1,051,605	-
Medical Assistance Program	93.778	86,736,456	39,902,520
Children's Health Insurance Program	93.767	1,311,336	98,761
IV-E Adopt & Vendor	93.659	265,179	-
TANF Payments & Penalties	93.558	394,742	-
CWS Adopt, Vendor, Guard	N/A	-	90,789
SC/SA Domiciliary Care	N/A	-	382,861

Note 6: Coronavirus Relief Funds

Columbus County received \$1,153,133 of funding from the Coronavirus Relief Fund (21.019) and is scheduled to receive \$1,077,296 in July 2020. At least twenty-five percent (25%) of the funds are mandated to go to municipalities within Columbus County, at the discretion of the County. Municipalities are to have a plan to spend these funds by September 1, 2020, or any funds received are to be returned to the County. Counties and municipalities are liable to the State for funds not spent in accordance with US Dept. of Treasury, the granting agency, guidelines. According to the Office of State Budget and Management, the State's pass-through agency, municipalities are considered subrecipients of the Counties. However, under state statute, municipalities are liable to the State, not the County, for any misused or misspent funds. CRF must be spent during the period March 1, 2020 to December 30, 2020.